
Approved For Release 2000/08/10 : CIA/RDP96-00 7R000300100001-9

Final Technical Report Covering the Period 1 October 1986 to 30 September 1987 December 1987

ENHANCED HUMAN PERFORMANCE INVESTIGATION (U)

SRI Project 1291





Oved For Releases 2000/08/10: NGIA-RDP9600787R050306100001-9 (415) 326-6200 · Cable: SRI INTL MPK · TWX: 910-373-2046 This document is made available through the declassification efforts and research of John Greenewald, Jr., creator of:



The Black Vault is the largest online Freedom of Information Act (FOIA) document clearinghouse in the world. The research efforts here are responsible for the declassification of hundreds of thousands of pages released by the U.S. Government & Military.

Discover the Truth at: http://www.theblackvault.com

Approved For Release 2000/08/10: CIA SPECE 0787R000300100001-9

.

TABLE OF CONTENTS (U)

LIST OF	TABLE	2S	iv
list of	FIGUR	ES	iv
Ι	INT	RODUCTION	1
	Α.	Overview	1
	В.	Definitions	1
	C.	Program Scope	1
	D.	Program Objectives	2
	E.	Program Resources	2
II	PRO	GRESS TO DATE	4
	Α.	Status of Subcontracts	4
	В.	Status of Consultants	5
	C.	Progress to Date for Each Objective/Task	5
III	PRO	BLEM AREAS	45
IV	ADM	MINISTRATIVE COMMENTS	46
V	PRO	JECT MILESTONE CHART	48
VI	COS	T SUMMARY	50
REFERE	NCES .	••••••	53
		A POSTERIORI ASSESSMENTS OF THE SCIENTIFIC	A-1
APPEND	DIX B -	PHYSIOLOGY CONFERENCE LETTERS	B-1

۲

UNCLASSIFIED Approved For Release 2000/08/10 : CIA-RDP96-00787R000300100001-9

iii

Approved For Release 2000/08/12: ASSIFIED 787R000300100001-9

LIST OF TABLES (U)

1.	Status of Subcontracts for FY 1987	4
2.	Status of Consultants for FY 1987	5
3.	Priority/Deliverable Assignments for FY 1987	46
4.	Authorized Task Changes to FY 1987 Statement Of Work	47
5.	Authorized Interpretations of FY 1987 Statement Of Work	47
6.	Enhanced Human Performance InvestigationFY 1987	48
7.	Cost Analysis By Objective/TaskFY 1987	51

LIST OF FIGURES (U)

1.	The Attribute Set for the DACOS System	. 8
2.	DACOS Hierarchy for Water-Present Targets	. 9
3.	DACOS Hierarchy for Water-Absent Targets	. 10
4.	Hypnosis-RV Protocol	. 22

iv

۲

Approved For Release 2000/08/10 : CIA RDP96 00787R000300100001-9

(U)

\$

University of Delaware, plus the consultants having expertise in specific areas of interest to the program.

đ,

UNCLASSIFIED Approved For Release 2000/08/10 : CIA-RDP96-00787R000300100001-9

Approved For Release 2000/08/10 CLASSIFIED 787R000300100001-9

II PROGRESS TO DATE (U)

(U) For this reporting period (1 October 1986 to 30 September 1987), our primary progress was made in the areas of pilot and formal experimentation in RV and RA.

A. (U) Status of Subcontracts

(U) Table 1 shows the current status of the subcontracts for FY 1987. For administrative purposes, it was convenient to use a number of different types of contractual agreements:

- Purchase Order Used for non-research-oriented deliverables.
- Consultant Agreement Used for a single individual within a large organization.
- Services Contract Used for contracts having total funding of tess than \$100,000.

SGFOIA2

t

• Full Subcontract – Used for contracts let by prime contractor having total funding of greater than \$100,000.

UNCLASSIFIED Approved For Release 2000/08/10 : CIA-RDP96-00787R000300100001-9

4

Approved For Release 2000/08/12: ASSPF1E 0787R000300100001-9 SGF0IA2



C. (U) Progress to Date for Each Objective/Task

(U) The progress to date for each Objective and Task in the Statement of Work is described below.

1. (U) Objective A, Task 1--Statistical Protocols and Research Design

(U) All of the formal experiments have been reviewed by the Scientific Oversight Committee (SOC) during FY 1987.

2. (U) Objective A, Task 2--A Posteriori Assessments

(U) On November 12-13, 1987, the available members of the SOC met to review the FY 1987 work. Their comments and, where appropriate, SRI's responses are included in Appendix A.

5

UNCLASSIFIED

Approved For Release 2000/08/10 : CIA-RDP96-00787R000300100001-9

Approved For Release 2000/08/10 : CIA SPEC 00787R000300100001-9

3. (U) Objective A, Task 3--Improve RV Evaluation

a. (U) Fuzzy Set Applications in Remote Viewing Analysis

(U) In FY 1987, fuzzy set mathematical techniques were applied to the problem of remote viewing analysis. Two analytical methods were developed: the first was designed to be sensitive to the verbal content of the RV response; the second was designed to account for the visual/spatial arrangements of response elements. A definition of "ground truth," against which these new analytical techniques could be tested, was also devised.

(U) The verbal method is predicated on the application of fuzzy set mathematics to the figure of merit (FM) technology.* The method also features a new descriptor list, which was introduced to provide a richer vocabulary for analysis. The list's hierarchical structuring in levels, ranging from very abstract to very concrete, affords considerable flexibility for analytical manipulation of descriptor elements. A pilot application of the verbal analysis was shown to correlate highly with ground truth.

(U) The combination of fuzzy set technology and the new descriptor list also proved effective for the visual/spatial approach. The implementation of these techniques--in conjunction with a third technique known as "cluster analysis"—has resulted in an algorithm for the production of orthogonal target sets. This has resulted in a significantly more effective rank-order analysis procedure.

(U) The visual and verbal analyses were each determined to have certain strengths and weaknesses. The verbal analysis is statistically more powerful and provides a more comprehensive breakdown of the verbal information in an RV response. It is quite labor-intensive to apply, however, and it appears to be relatively insensitive to noisy RV data. "Noisy," in this context, can be defined as a preponderance of incorrectly identified response elements. The visual analysis system is statistically much less powerful and is less capable of providing systematic objectification of the true RV signal content. It can be rapidly applied, however, and is sensitive to the primary manifestation of true RV signal in noisy data--namely, the visual arrangement of RV response elements, regardless of their verbal labels. Potential applications of these techniques in their current states have been suggested; areas of future research for their refinement have also been identified.

UNCLASSIFIED

Approved For Release 2000/08/10 : CIA-RDP96-00787R000300100001-9

⁽U) The FM analysis has continued to undergo refinement since its inception in FY 1984.

. (*)

UNCLASSIFIED

b. (U) An Expert System Approach to Remote Viewing Analysis

(1) (U) Motivations to Explore Expert Systems

(U) The judging of RV transcripts has proven to be a difficult task for the experienced as well as the uninitiated analyst. Judging can be both analyst and viewer dependent, in that the combination of a viewer's response style and an analysts's interpretive style may enhance or hinder the analytic task. The process is, to a large extent, a subjective task that does not lend itself to a literal or procedural quantification. In an effort to render the judging more transferable, if not more uniform, we decided that, if development were feasible, an expert system to assist the analyst would prove invaluable.

(U) The ultimate task would be to develop an expert system that could ask an analyst a series of questions about a given RV transcript, arrive at a composite description of the response, and map the response to a group (possibly with only a single member) of targets within a known target pool. The system would have standard data about a number of common abstract and concrete objects. Furthermore, the system would maintain a data base of the ideograms and idioms commonly used by a particular viewer and their possible/probable correspondences. By prompting the analyst for information about the concrete or unambiguous elements of a response (i.e., are there parallel lines, or are there elements labeled as structures), the system would combine the user-supplied data with data collected in previous experiments with the same viewer, to piece together composite hypotheses about the transcript. In an interactive exchange, the system would attempt to present the analyst with possible transcript interpretations of increasing complexity and/or concretencess until some kind of composite picture could be drawn.

(U) Clearly, such an undertaking is very ambitious and well beyond our current expertise. Acting as a consultant, Dr. Jacques Vallee was to undertake the initial steps towards the development of such a system. As requested, we supplied him with the NExpert[®]* development system, an expert system shell which exploits non-monotonic reasoning (i.e., simultaneous forward and backward chaining of, analogously, simultaneous inductive and deductive reasoning). As the analyst's task is by no means a clearly hierarchical or linear process, this feature of the NExpert[®] system is a clear necessity.

(2) (U) Initial Goals

(U) The delivery of an expert system matching our specifications, if indeed such a system can be devised, would obviously require numerous development cycles, and

Approved For Release 2000 ASSAFTED 6-00787R000300100001-9

⁽U) NExpert® is a product of Neuron Data, Inc., 444 High Street, Palo Alto, California.

(U)

was therefore not an immediate expectation. After discussions with Vallee, it was decided that the thrust of the FY 1987 effort should be focused upon the mapping of response to target. Rather than assuming that the target possibilities are effectively infinite, the system should be designed and programmed to have prior knowledge of the structure and contents of the 200 targets in our current target pool. This design decision renders the problem much more tractable, and certainly does not prevent further efforts from focusing upon response analysis with little or no knowledge of the target universe. Once a system was in place, we would supply Vallee with transcripts from 1987 experiments to serve as test data for the system.

(U) Even with a limited universe of targets, mapping a response to a single target is not a practicable goal. Many targets are visually similar, and the information contained in a typical response transcript is not sufficient to distinguish, for example, the Gobi desert from the Sahara. Rather, a more reasonable task is to break up the target pool into similar groups and map responses to a target *type*. As we had not yet determined these groupings, Vallee undertook the description and classification of the 200 targets and used the resulting target types as the basis for his work.

(3) (U) Description and Classification of Sites (DACOS)

(U) The system Vallee developed for categorizing the target pool, DACOS (Description and Classification of Sites), contains 40 distinct target categories made up of specific combinations of 27 possible target attributes. The set of attributes used is broken up into six types: Water, Structures, Interfaces, Contours, Land, and Features (Figure 1).

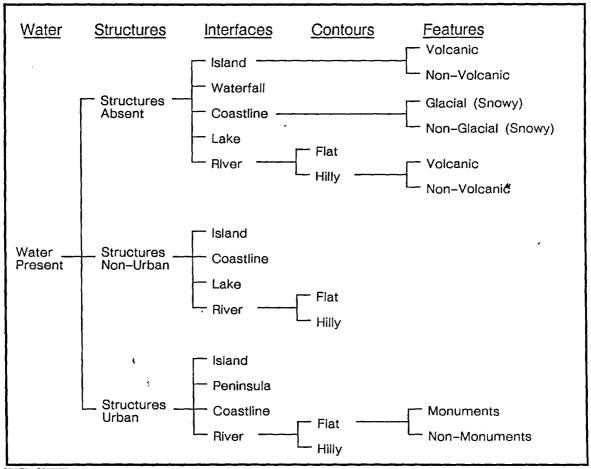
Water <u>Structures</u> Present Absent Absent Non-Urban Urban	Interfaces Conto Waterfall Hilly Island Peninsula Coastline Lake RIver ↓ Applicable if water is present	Fertile Arid nous Dense City	<u>Features</u> Rocky Volcanic Snowy (Glacial) Green (Verdant) Plowed Monuments Ruins Dunes
--	---	------------------------------------	---

UNCLASSIFIED

FIGURE 1 (U) THE ATTRIBUTE SET FOR THE DACOS SYSTEM

Approved For Release 2000/08/10 : CIA-RDP96-00787R000300100001-9

(U) DACOS is a hierarchical system which is best described by a tree whose interior nodes each represent a decision point and whose levels each represent an attribute type. By selecting one of the possible paths at each node, one traverses the tree until a leaf node is reached, at which point a target category has been selected. As is clear by inspecting the hierarchy, it is possible to determine a target category by answering a maximum of five questions (Figures 2 and 3).

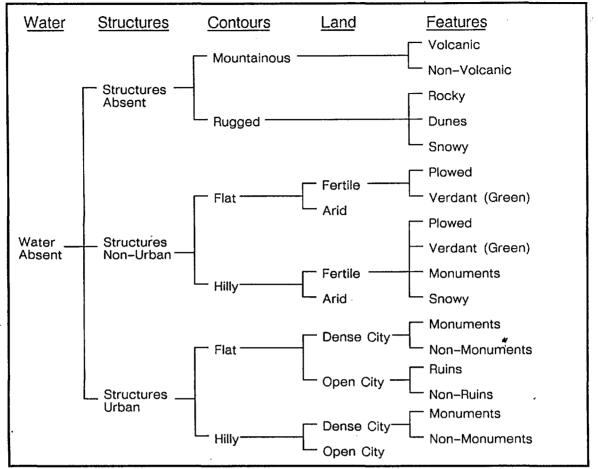


UNCLASSIFIED

FIGURE 2 (U) DACOS HIERARCHY FOR WATER-PRESENT TARGETS

Approved For Release 2000/08/10 : CIA-RDP96-00787R000300100001-9

9



UNCLASSIFIED

FIGURE 3, (U) DACOS HIERARCHY FOR WATER-ABSENT TARGETS

(U) The computer system Dr. Vallee delivered was developed using the NExpert[®] system, but was later transferred and coded in BASIC for efficiency reasons. The DACOS *program* initially prompts the analyst for an answer to the question "Is there water present?" and, depending upon the response, continues to traverse the appropriate DACOS decision sub-tree asking further questions. The final output is a list of pairs, the category type with its corresponding confidence factor. These confidence factors directly reflect the number of attributes that correspond to any given category. For example, if the final attributes were Water, Urban, River, and Hilly, the categories under the Water-Absent node would have a factor of zero, the categories under the Water-Present, Non-Urban node and the Water-Present, No-Structures node would have a factor of one, etc. With these confidence factors, one can then determine a hierarchy of possible correspondences for the given transcript and propose a best match category.

Approved For Release 2000/08/10 : CIA-RDP96-00787R000300100001-9

(4) (U) Results of Testing DACOS with Actual Remote Viewing Data

(U) The data given to Vallee for testing consisted of 30 RV transcripts from one 1987 experiment. He then used the DACOS program to assign confidence factors to the different target categories. Overall, the DACOS performed only marginally better than chance. Out of 30 transcripts, the water attribute was correctly identified 17 times, the structures attribute 13 times, and the full target classification twice. Unfortunately, this series of remote viewings, when judged, did not show a significant RV effect, and thus proved a poor test case. Nonetheless, this exercise allowed us to evaluate the progress and direction of this work.

(5) (U) Shortcomings of DACOS

(U) The categories within the DACOS system were constructed to produce visually distinct or "orthogonal" target types. The first two attribute levels of the DACOS hierarchy, Water and Structures, are by far the most clear, simple, and symmetric; most important, they correspond to common elements of RV transcripts. Nonetheless, some of the target classifications are inappropriate for the kind of RV response data typically seen. Experience has shown that the *visual* content is the most important aspect of a target; the minute details of a target are often missed and thus should not overpower the *overall* description of the target. For example, although several of the water targets do picture water, the water is confined to such a visually insignificant region as to be either unnoticed or ambiguous.

(U) The deeper levels of the DACOS hierarchy do not maintain the symmetric nature of the first two levels because they inherit properties from the preceding levels. Furthermore, the attributes chosen for the deeper levels do not necessarily reflect the actual *visual* nature of the targets. The attribute Monument discriminates targets on a very high social and cognitive level; identifying a monument requires a significant amount of conceptual or functional knowledge about a particular site, and is not necessarily evident from the visual contents of a target. The attribute Non-Monuments, representing the explicit absence of monuments, is even more abstract and visually ambiguous. Although Vallee's hierarchy yields a target category with a maximum of five questions, the choice of attributes is not ideal for the task.

(U) Clearly, the most significant problem with the DACOS system is its strict hierarchical structure. The system, by its tree traversal method, makes each decision strictly binding; once water has been determined to be absent, the system does not have any means of reconsidering water as an attribute. Effectively, by completely isolating sub-sections of the decision tree, the DACOS system renders the attribute Hilly for Water-Absent targets to be distinct from the attribute Hilly for Water-Present targets because the categories on one side of the tree will receive credit and those on the other side will receive none. This occurs because the

Approved For Release 200 Approved For Release

(U)

system does not allow for any network or global attribute semantics. Ideally, the system would not force a decision about the presence or absence of an attribute if that information is not available; rather, it would consider the data already acquired, and prompt for alternative data. Further efforts in the development of an expert system *must* allow for a broad and dynamic evaluation of *all* of the data the analyst presents.

(U) The DACOS system implicitly assumes that all the information it receives is certain. Clearly, a tool for the novice or uninitiated analyst must not expect that the analyst will be correct in 100% of his decisions. Furthermore, the system must not expect that an analyst will be able to render a meaningful decision about every possible attribute; in the absence of data about any given attribute, the analyst cannot necessarily assume that the attribute in question is in fact not present. For example, the particular attributes chosen for the lower levels, optimized for the minimality constraint Vallee imposed upon the system, do not best represent the elements typically contained in an RV response. The attributes Fertile, Arid, and Plowed are rarely seen; assuming that data pertaining to these three attributes cannot be discerned, eight categories are reduced to two, and the system has no way of resolving the analyst's uncertainty. As all RV response data are, by their very nature uncertain, the expert system we envision *must* deal with uncertainty from the very start.

(6) (U) Future Directions

(U) The NExpert[®] development system offers many capabilities tailored to dealing with uncertain reasoning. Unfortunately, the power of NExpert[®] was by no means fully tapped by Vallee's initial effort. For this reason, we cannot make a meaningful assessment of the potential utility of an expert system approach to RV analysis. Further development should continue in this area, but the development will clearly need to focus upon the rectification of two specific shortcomings of this year's effort: (1) the integration of uncertain reasoning into the data analysis, and (2) the redefinition of an attribute set and network that allows for a more flexible and comprehensive evaluation of the response data.

¢

12

(U)

implemented the first working version of PsiLine. Bibliographic information and abstracts of the major parapsychological journals from 1970 to the present were entered. During the second year, FY 1987, the main purpose was to add as much material as possible. PsiLine now contains bibliographic information and abstracts of the major parapsychological journals from 1940 to date, complete sets of some of the minor parapsychological journals and several parapsychological newsletters, over two thirds of the major English-language books on parapsychology from 1880 to date, articles on parapsychology originally published in a language other than English, and 1,000 relevant articles published in nonparapsychological journals.

6. (U) Objective C, Task 1--Personality and Health Assessments

(U) There was no activity on this task during FY 1987 because no new subjects were added to our in-house subject pool.

7. (U) Objective C, Task 2--Analyze Personality Data

(U) A purchase order was let for this work to Dr. David R. Saunders of MARS Measurement Associates during the first quarter of FY 1987. Specifically, Dr. Saunders was asked to continue adding new cases to the PAS/psychoenergetic data base both from SRI International and from subcontractor sources, to continue his study of the relationship between the Personality Assessment System (PAS) and the Myers-Briggs Type Indicator (MBTI), and to add known good hypnotic subjects to the data base as a potential basis for selecting hypnotic subjects for psychoenergetic research and hypnosis.

(U) No new cases were added from SRI during the year but Dr. Saunders added PAS data on four subjects from Psychophysical Research Laboratories, two subjects from Princeton Engineering Anomalies Research Laboratory, and nine subjects from John F. Kennedy University to the data base.

(U) In his work comparing the PAS with the MBTI, Dr. Saunders concluded that MBTI scores could be predicted from the PAS but that predicting PAS scores from MBTI data was not feasible at present. He suggested that predicting potential psychoenergetic function directly from the MBTI and then using the PAS to confirm was a better procedure at this time.

(U) On the basis of accumulating PAS data on known good hypnotic subjects, Dr. Saunders identified several potential subjects in our current data pool who would be both good hypnotic subjects and good RV subjects.

Approved For Release 2000/08/10 CIA-RDF96-00787R000300100001-9

8. (U) Objective C, Task 3--PAS Review

(U) During FY 1987 we conducted a thorough review of the (PAS) to gauge its continued usefulness as a screening and selection instrument and a personality descriptor for subjects in the psychoenergetics project. Data for this review came from published articles where the PAS was reviewed or used as a research tool, attendance at the annual PAS conference, and extensive interviews with several of the principal developers.

(U) The PAS is a multifactored personality assessment instrument that has been evolving over the past 30 years using behavioral measures as raw data for making inferences and predictions about personality and behavior. The early development work was conducted by John Gittinger and his associates in a private firm that served clients in business and government. During the last 20 years, the test has begun to make small inroads into the academic environment but it remains obscure and controversial.

(U) It was concluded that although the PAS appears valid and is receiving growing attention in academic circles, the instrument is currently not useful as a screening and selection device either by itself or in conjunction with self-report measures. It is much too labor intensive to be used alone and it has not been found possible to predict PAS profiles from MBTI data. In addition, any type of screening use would require the testing of more high-quality remote viewers than are available to the project at present. Use of the PAS as a descriptive tool has continuing merit and it is recommended that we continue to test persons who show psychoenergetic abilities on laboratory psychic tasks.

9. (U) Objective D, Task 1 (see Objective G, Task 1)

10. (U) Objective D, Task 2 (see Objective H, Task 3a)

11. (U) Objective E, Task 1--RA Effects on Marine Algae

• (U) In FY 1986, SRI International awarded a subcontract to the College of Marine Studies of the University of Delaware to conduct remote action experiments using marine algae as target elements. Protocols were developed during that year that would enable SRI to test, with a living system, the Intuitive Data Sorting model. During FY 1987, significant improvement was made to stabilize the data so that standard analysis techniques (e.g., ANOVA) might be used. While much progress was made toward that end, significant auto-correlations persist. Regardless, an attempt was made to generate successful RA. SRI analyzed the data of four participants and found no evidence of RA.

Approved For Release 2000/08/10 CIA-RDP96-00787R000300100001-9

Approved For Release 2000/08/10 : CIA RDP96-00787R000300100001-9

12. (U) Objective E, Task 2--RA Effects on Human Blood

(U) An experiment was conducted by the Mind Science Foundation to study the possible relationship between intent to remotely influence a biological system and actual changes in the system. Three phases of the investigation were conducted, including a pilot study, an intermediate study, and a confirmation study. The first two were used to test and refine the protocol for the third and final study. As a result of these preliminary studies and further input from various experts, the confirmation study appears to have been extremely well conducted.

(U) Thirty-two subjects participated in the confirmation study. Their task was to attempt to retard the rate of hemolysis (destruction) of red blood cells that had been placed into a tube of distilled water and saline in a distant room. Each subject participated for one hour, broken into four fifteen-minute periods. Of these four periods, two were identified as control periods and two as protect periods. The experimenter measuring the rate of hemolysis was blind to this condition. During the protect periods, subjects used visualization and other intention strategies to try to protect the blood cells. During the control periods, subjects were to try to think of other matters. In one control and one protect period, eight tubes of blood were processed, and in the other periods two tubes were processed. Subjects were blind to this condition. It was used to attempt to ascertain whether observed effects could be attributed to causal relationships, or to intuitive data sorting. To see whether or not blood source was important, fourteen of the subjects were trying to protect their own blood, and eighteen were trying to protect that of another. Both subject and experimenter were blind as to the source of blood.

(U) Results showed that 9 of the 32 subjects were able to achieve a significant difference in the rate of hemolysis for the control periods versus the protect periods. The probability of such an extreme result by chance alone is 1.9×10^{-5} . There was no significant difference between those trying to protect their own blood and those trying to protect that of another.

, (U) The study was designed to try to determine whether causal forces or intuitive data sorting were responsible for any observed psi results. The extreme heterogeneity in the data made it impossible to make that determination. It is recommended that future studies of this type be designed in such a way that data from each subject can be analyzed separately. It appears that level of psychic functioning, whatever the underlying mechanism, is highly individualized, so that it is difficult to test a specific theory using data combined across subjects.

16

UNCLASSIFIED Approved For Release 2000/08/10 : CIA-RDP96-00787R000300100001-9

(U) Random access to any single target was programmed via the computer, and a tutorial program was constructed that walked the practicing viewer through an RV session. Using these tools, an individual can randomly select a target from the pool, do a remote viewing session, and receive immediate feedback.

(U) The first step in exploring the use of video disk RV training technology was to establish a suitable video target pool. It was discovered that because of some deterioration in picture quality inherent in the recording and playback process, a different set of visual criteria had to be applied to obtain targets that, when copied to the video disk, retained acceptable levels of feedback information. Additional considerations included, for example, finding appropriate target materials to fit within frame parameter constraints, achieving acceptable color, granularity, and focus, etc. After some experimentation, 243 *National Geographic* Magazine targets were photographed frame by frame onto the video disk to serve as a pilot target pool.

(U) One of the best novice viewers from the FY 1986 training group was used to demonstrate the capability of the system. Viewer 137 produced two sets of eight RV responses to each of 16 targets selected randomly by computer. The responses were judged by comparing each response to the eight targets in the set and ranking the response according to the visual correspondence between the response and the eight targets. Analysis of these rankings showed that significant RV occurred in one of the two sets. We concluded that significant RV functioning could be obtained using the video disk format and propose that in coming years this device be employed in conjunction with any proposed training program. In addition to using the video disk technology as a training device, we also formulated a way of applying it to a screening and selection task (see 'Objective F, Task 7).

15. (U) Objective F, Task 3--Develop and Test RV Training Hypotheses

(U) During FY 1987, an informal group of advanced remote viewer trainees and researchers was organized to: (1) discuss variables that may affect the quality limits of RV, (2) conduct practice sessions to maintain the in-house viewers in a state of readiness for formal RV experiments, (3) provide a setting for reinforging the positive psychological set necessary for consistency of viewers' effort, and (4) develop experimental protocols designed to test hypotheses generated during discussions. This effort was exploratory in nature and it was agreed that any formal experiment proposals generated would be reviewed by the appropriate primary investigator and the SOC before any formal experimental trials were conducted.

(U) The group met weekly during the first half of the year. On the basis of discussions and informally conducted RV sessions, three experiments were proposed. The first

Approved For Release 2000/08/10 CTA-RDP96-00787R000300100001-9

(U)

was designed to test the hypothesis that several RV sessions could be conducted over a period of time without feedback after each session. The purpose of this proposed experiment was to examine what effect lack of feedback would have on subsequent viewing attempts, given the possibility that post-session feedback may not always be available.

(U) A second proposed experiment dealt with the issue of different types of target material. Some viewers have reported subjectively different impressions when the task is to view an actual outdoor scene (after which the viewer goes to the scene for feedback) than when the task is to view a photograph of an outdoor scene (following which the viewer is shown the photograph). The specific opinion is that the RV impressions are richer, more varied, and not as limited to visual for actual scenes than for the photographs. It follows that viewer responses might also be more detailed and not as limited to visual impressions. This hypothesis could be tested by conducting a series of viewings where targets are randomly chosen from a pool of outdoor sites and photographs.

(U) A third proposal reached the stage of a formal written protocol. It was to test the idea that experienced viewers could perform just as well without a monitor as with a monitor present in the RV session. This experiment was rated as a high priority because if it were successful it would (1) reduce the resources necessary to conduct an RV experiment, (2) eliminate potential monitor cues, and (3) allow multiple viewers to work on the same target at once.

(U) Formal work on experiments previously proposed and approved preempted further efforts on these proposals. Advanced viewers spent the second half of the year participating in several experiments with large numbers of remote viewings. Weekly meetings of the group ceased for the remainder of the year.

16. (U) Objective F, Task 4--Develop RV Training Hypothesis

(U) This task, originally intended to be fulfilled through a subcontract with Consultants International (CI), was converted to a consulting relationship with the founder of CI, Mr. Gary Langford. During FY 1987, Mr. Langford provided consulting services in two areas:

• Remote Viewing

- During the year Mr. Langford served as a viewer in approximately 100 RV sessions including practice, exploratory, and pilot work, and served as subject in two major experiments: (1) the Real-Time versus

Approved For Release Doolog OS HAFD P96-00787R000300100001-9

100000

(U)

Precognition experiment and (2) the Feedback experiment (see Objective F, Tasks 1a and 1b).

- Hypothesis Generation
 - Mr. Langford participated in the meetings with other viewers and researchers contributing to the formulation of testable RV hypotheses.

17. (U) Objective F, Task 5--Investigate RV Stimulus-Response Times

(U) Experienced monitors of remote viewing sessions have often come up with hunches as to how to tell when a particular session might be more successful than another. One such hunch has to do with the length of the response latency following the writing of the stimulus word "target." The hypotheses tested in this pilot study were (1) shorter response latencies produce relatively better RV responses, and (2) better responses are produced when less time is spent producing them.

(U) Twenty-four RV sessions from a separate experiment were videotaped. An independent analyst viewed the tapes and measured the response latency following each presentation of the stimulus word "target" with a stopwatch. In addition, the total time elapsed from when the viewer began his response to when he stopped to take a break was recorded. The RV responses were analyzed by figure of merit analysis. The average response latency and the average production time for each presentation of the stimulus word were calculated for each session. Results showed a significant tendency for higher quality viewings both when response latencies were relatively short and when production times were relatively brief.

(U) These results also add confirmatory evidence that RV impressions are relatively brief and easily subject to modification by the associational processes of memory and experience.

18. (U) Objective F, Task 6--Investigate Hypnosis as an RV Debriefing Tool

(U) It has been assumed that remote viewing information is mediated through subconscious processes and is therefore not readily available to conscious retrieval. Hypnosis has been found to increase the ability of observers to recall information acquired in a variety of circumstances where conscious recall has been blocked (i.e., material was presented subliminally, trauma was associated with the initial perception, or information overload occurred). In the present study, hypnosis was used in an attempt to enhance the data of an RV session.

Approved For Release 20000016 LASSIFIED 787R000300100001-9

(U) The specific hypothesis examined in this study was that hypotizing a subject following an RV session and giving instructions to recall all the information associated with the just completed RV experience would facilitate the recall of subconscious information blocked from awareness during an RV session. It was hypothesized that hypnosis could provide a significantly better aid in the recovery of unconscious, target-related material following a standard RV session than only a second try at the same target. To test the hypnosis hypothesis (hypnosis condition), a subject was hypnotized following a standard RV session (before feedback was given) and given instructions to remember everything about the target from the just completed session. A second RV session followed. The hypnosis condition was compared to a control condition (proofread condition) where the subject was asked to proofread technical report material following a standard RV session followed the proofreading period.

(U) An SRI employee with previous remote viewing and hypnosis experience was used as a viewer in the demonstration. Remote viewing experience included more than one hundred monitored experimental sessions. In addition, the viewer had received ¢ertified formal training in the practice of hypnosis. In preliminary testing, the viewer was found to rank in the 92nd percentile equivalent on the Standford Hypnotic Susceptibility Scales suggesting high hypnotizability.

(U) Targets were individually selected just before an experimental RV session and, while aware of the general nature of the pool, the viewer and experimenter remained blind to the target until after each trial was completed. Twelve targets were randomly selected for 12 experimental trials from a group of 200 National Geographic photographs of natural scenes previously chosen as a pool of potential targets for RV experiments.

(U) RV sessions were conducted in the standard way with a monitor present. After the conclusion of the RV session, a computer randomly assigned the session to one of two experimental conditions. In the hypnosis condition, the viewer was assisted into trance by an experienced hypnotist. When appropriate trance depth was achieved, the viewer was guided through a re-experience of the just completed RV session and given post hypnotic suggestions to recall all the information acquired during the session. The trance was terminated after 30 minutes and a second RV session using the same target was conducted. In the proofread condition the viewer was given a technical report to proofread for 30 minutes before a second RV was conducted. Feedback followed the second RV session for each condition. This protocol is shown in Figure 4.

Approved For Release 2000 GLASSIFFD 0787R000300100001-9

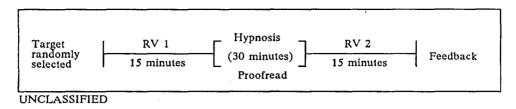


FIGURE 4 (U) HYPNOSIS-RV PROTOCOL

(U) Two analyses of the responses were performed. The first involved a visual judging of the 24 responses with each response blindly ranked by independent judges against a subset composed of six randomly generated targets from the pool and the actual target.^{1*} Exact p-values from the sum of ranks were then calculated. Under the pre-treatment condition (RV1), the RV quality failed to reach significance. However, the post-treatment sessions (RV2) were independently significant (p < 0.029). Further analysis showed that all the significance was due to the 6 trials in the hypnosis condition (p < 0.025; n = 6). There was not a significant difference between the proofread and hypnosis conditions.

(U) A second analysis of the 24 responses was conducted by another judge to compare the calculation based on a 133-item descriptor list with the results of the visual ranking analysis. The FM for each pre-treatment session (FM1) was subtracted from the FM for the corresponding post-treatment session (FM2) and the resulting difference, ΔM , was plotted versus FM1. A regression line was computed for both conditions. An F test was performed comparing the "full" model which allows two separate lines, to the "reduced" model in which the lines are the same.² The general linear test comparing the two models showed no significant difference between the two conditions—likely due to the small sample size.

(U) The results confirm previous findings that hypnosis can facilitate the acquisition of information not available to sensory processes. Its efficacy may be due in part to the general state of relaxation produced by the process or to the greater right hemisphere involvement thought by some to be a part of the hypnotic experience. These questions should be addressed by continued research in this important area.

.

19. (U) Objective F, Task 7--Develop Mass Screening Protocol

a. (U) Introduction

(U) Current efforts for establishing a core group of talented remote viewers have focused primarily on two major approaches: (1) enhancing RV abilities through the use of

Approved For Release 2000/08/10 : CTA-RDP96-00787R000300100001-9

⁽U) References may be found at the end of this report.

Approved For Release 2000/08/10 CIA-RDP96-00787R000300100001-9

(U)

.

specified training procedures, and (2) screening the population for RV abilities using performance-based psychological instruments (e.g., PAS and the current research into neuropsychological testing).

(U) In the first approach, the emphasis has been primarily on enhancing whatever latent RV abilities might be extant in a given subject pool. Talented performers in this context have been largely defined as those who continue over time to demonstrate stable accuracy and reliability in remote viewing within the confines of a single, highly specific RV technology. Therefore, selection of talented subjects is relative to the specific training procedure being employed and may not be related to identifying those individuals who are best on an absolute scale.

(U) In the second approach, psychological profiles for known talented viewers are obtained using two methods of psychological screening technology--i.e., the PAS and a battery of neuropsychological tests. In principle, these star subject psychological profiles can then be used as templates for future subject selection. The major limitation of the psychological screening approach centers on the labor-intensive nature of test administration. Unless a meaningful second-order correlation with self-report tests can be effected, the potential for using these methods for screening large populations appears circumscribed.

(U) Therefore, a third approach for locating talented individuals is suggested, through the deployment of a standardized and automated procedure that would screen directly for RV abilities in a large population. The following discussion advances some preliminary ideas as to how such a pilot mass screening technology might be optimally designed and deployed.

b. (U) Hardware Configuration

\$

(U) Initial design considerations for mass screening hardware would include the following:

- (1) Portability, i.e., the screening unit should be easily deployable in a variety of settings; it must also be durable enough to withstand frequent relocation;
- (2) Efficiency, i.e., a variety of RV target materials should be rapidly accessible, in order to exercise the range of a given subject's abilities as efficiently as possible,

Approved For Release 2000/08/10 : CIA-RDP96-00787R000300100001-9

Approved For Release 2000/08/10 : CIA, RDP96-00787R000300100001-9

(U) Analysis of the results showed evidence that the factor of productive ideation was partially related to measures of psychoenergetic function. Subjects who showed significant computer dowsing ability in the time condition of the Search/Dowsing study showed a tendency to have higher scores for productive ideation while subjects scoring significantly in the space condition showed a tendency to have lower productive ideation scores.

(U) Two groups of remote viewers were tested: (1) a group consisting of four experienced viewers who had shown significant remote viewing ability in previous experiments, and (2) a group of novice viewers from the FY 1986 training program. Two of the experienced viewers (009 and 372) received the highest productive ideation scores of all the individuals tested. The nine novice viewers were ranked in order of performance on the last six sessions of the novice training. The best novice viewer had one of the lowest productive ideation scores of all the persons tested. The other eight showed a pattern of increasing productive ideation scores as average measures of RV function increased.

(U) The scores on two of the tests, Sketches and Possible Jobs, showed high correlation with the total scores on all ten tests. Since these tests require about 15 minutes to perform and can be done in a group setting, it may be possible to use them as part of a screening effort.

22. (U) Objective F, Task 10--Investigate RV of Analytical Information

(U) In the pilot phase of the exploratory analytics program, we have continued to research some of the fundamental mechanisms of RV. The goal of these analytic experiments is to identify the internal mental processes and other variables that enhance and/or inhibit psychic functioning in forced-choice RV. We used one viewer. As during FY 1986, the FY 1987 experiments have been long distance; Viewer 002 was in New York City, and the experimenters were at SRI International in Menlo Park, California.

(U) During the first half of FY 1987, we conducted a series of approximately 300 trials of the forced-choice format where, before declaring his response, Viewer 002 stated how he felt about his contact with the target. Specifically, for each trial, he declared one of three conditions: (1) "yes," he had contact with the target, (2) "no," he did not have contact with the target, or (3) "?," he was unsure whether or not he had contact with the target. For these trials, the viewer and an experimenter communicated by telephone. Targets were objects, Zener cards, or words or numerals written on $3^n \times 5^n$ cards. The experimenter, who worked in an office with a computer, chose two possible targets and described them to the viewer. Using a random number generator (RNG), the experimenter selected one of the two possible targets for the trial,

Approved For Release 2000/08/10 : CIA-RDP96-00787R000300100001-9

(U)

17

off-the-shelf components whenever possible. In particular, we chose a Hamamatsu silicon microstrip radiation detector as the key element. Although charge-sensitive preamplifiers are usually selected when using a semiconductor detector, such preamps are awkward to use in large numbers. Because we required 48 active strips, a compact LeCroy current-sensitive preamplifier and discriminator unit (2735B) was purchased. The 2735B cards were originally designed for use with wire chamber detectors but we were assured by the manufacturers that the cards could be mated with a semiconductor device. As we have learned, a substantial development effort was required to reduce the noise of the system and create an interface between the detector and the 2735B. The balance of this note describes the work which was necessary to eliminate sufficient noise to observe the alpha particles.

a. (U) Initial System

(1) (U) Connector Noise

(U) The discriminator card is a current-sensitive preamplifier that allows the noise floor to be adjusted using the threshold control. The system uses this threshold control to calibrate the magnitude of the current pulses. One volt on the threshold-line will discriminate against 2 μ A of signal. If all 48 channels are high until the threshold voltage is increased to 10 volts, then the noise floor will be 20 μ A. As was determined later, the alpha particles produce 40 μ A pulses, not visible in the original system which exhibited 48 μ A of noise. The discriminator was on the outside of the vacuum chamber and was connected to the strip detector by twisted pair ribbon cables and two vacuum feedthroughs. The contacts on the feedthrough connectors contributed 10 μ A of noise each. Because there was a connector on each side of the feedthroughs, the noise contribution was 20 μ A. This was determined by unplugging the connectors on each side of the feedthroughs, one at a time, and watching the threshold voltage go down 5 volts per connector (10 μ A). This noise was reduced by relocating the discriminator cards inside the vacuum chamber and eliminating the feedthroughs in this part of the circuit. Now, only logic signals pass through the feedthroughs in the base plate, not the low-level, current-sensitive lines.

(2) (U) Hybrid Preamplifiers

(U) The wiring between the strip detector and the 2735B was originally coaxial cables below the base plate and twisted pair ribbon cable inside the chamber. To reduce the noise, the twisted pair was replaced by coax inside the chamber. When it became evident that the wire was not the problem but rather that connectors were making the noise, we decided

Approved For Release 2000 2010 ACS SR 5 200787 R000300100001-9

UNCLASSIFIED

(U)

that the 2735B cards had to be placed inside the chamber. We resisted doing this initially for several reasons:

- The 2735B cards may be damaged in a high vacuum.
- Overheating may occur.
- The system may be contaminated through outgassing.

(U) The heart of the 2735B is four custom hybrids called HILs. We were concerned that these sealed hybrids would not work under high vacuum, but LeCroy guaranteed us that they could even be used in deep space. The HILs require 1.5 amps at -5 volts and thus produce a great deal of heat. Without convection cooling in the vacuum chamber, overheating could make long runs impossible. To solve this, we used the strip-detector mounting plate as a heat sink and mounted the 2735B cards on it backwards, with the HILs sandwiched in between the PC board and the plate. A leaf of indium foil was inserted between the HIL and the plate to provide better heat conduction. Using the mounting plate as a heat sink, we stabilized the temperature of the HILs to 50°C. Our last reservation about mounting the HILs in a vacuum was our concern for outgassing. This would lower our vacuum pressure and distort the path of the alpha particles. However, no outgassing has yet been detected.

b. (U) Pulse Processing

(U) The 2735B performs to its specifications and the system noise is only 2 μ A with no input. Our next task was to find out why the alpha particles were not visible at this time. Detailed analysis of the detector preamplifier circuit revealed a subtle problem not addressed by any vendors.

(U) We have shown the bulk silicon of the device to be N-type, as it is in the Hamamatsu detector. When such a device is reverse-biased, a positive dc voltage is applied to the highly doped N+ contact. An alpha particle that enters the depletion volume (the bulk of the silicon) will generate a cloud of holes (positive charges) and electrons (negative charges) in its path. Fundamental semiconductor physics dictates that the holes will be collected at the negative-biased contact and the electrons will collect at the positive-biased contact.

(U) In our microstrip detector, the fabrication of the device determined that we bias the entire unit through the N+ substrate and make individual connection to the 48 signal inputs from the P+ contacts. Therefore, the 2735B input signal was in effect biased negatively with respect to the substrate. However, as described above, the holes (i.e., positive charge) are

Approved For Release 2000/08/10 CTA-RDP96-00787R000300100001-9

(U)

collected at that contact. As a consequence, a positive current pulse was being transmitted to the input of the 2735B.

(U) LeCroy's specifications state that the 2735B card is designed for negative current pulses and will reject opposite polarity pulses up to 50 μ A.

(U) Using a single-channel charge-sensitive preamplifier and a nuclear spectroscopy shaping amplifier, we were able to carefully examine the alpha particle pulses generated by the microstrip detector. We determined that the charge pulse should be equivalent to a 40 μ A positive current pulse. Given the rejection characteristics of the 2735B, it was clear that our positive alpha particle pulse would not be detected.

(U) We elected to design a pulse-inverting circuit. Two custom PC boards with 24 pulse-inverting transformers were made and installed on the output of the strip detector. Because the current pulse's duration is 10 ns, we selected an RF pulse transformer so the signal would not be attenuated.

(U) These transformers have an output impedance of 75 ohms, which effectively short-circuited the input of the 2735B. It was necessary to add a $0.1-\mu$ F ac coupling capacitor to the circuit. At this point, the alpha particles became visible as a normal distribution on the computer screen for the first time.

c. (U) Present System Performance

(U) After these modifications were made to the system, the noise floor was brought down to 24 μ A and discriminated away. Only signals larger than 24 μ A will be seen by the computer. The system can now see the alpha particles in real time, and is sensitive enough to use as a tool to see any system noise. The noise has been greatly reduced; however, noiseless performance outside of the alpha particle beam has not yet been attained. Two types of noise have been found and need to be eliminated for an infinite signal-to-noise ratio. These types are as follows:

- Spurious, intermittent, random noise.
- Parallel noise pulses.
- (1) (U) Random Noise

(U) There is a rare, random event that shows up intermittently in random places. In the data presented at the end of this paper, the alpha particles are very visible

Approved For Release 2000/NGLASSEPE D0787R000300100001-9

(U)

in the middle with a few single noise pulses randomly dispersed. This random noise is produced by defects in the silicon strip detector. Detectors can be specially selected for their low noise characteristics and a new detector could be purchased to eliminate these sporadic, individual noise pulses.

- (2) (U) Parallel Noise
 - 1. DC Line Noise

(U) Another anomaly in the system is a dc noise pulse that intermittently pulses every, channel simultaneously. This is referred to as a parallel noise pulse and it can be caused only by an event that affects all 48 channels in parallel. The discriminator power supplies, threshold voltage supply, and the strip detector high voltage supply are all connected to the 48 lines and could be a common source of noise. A noise pulse on one of the voltage lines could induce this type of noise pattern. Such noise is found when the telephone is used. If the telephone is lifted off the hook, it induces several parallel noise pulses in the system and increases the count on each channel. A ringing telephone will not affect the experiment but, as a precaution, the telephones were forwarded whenever data was collected.

2. AC Line Noise

(U) The power line was the next suspect point for ac line noise getting into the system. All electronic equipment was plugged into a single power line filter/conditioner, including the computer, CAMAC crate, and the discriminator power supply. When overloading the conditioner reduced its effectiveness, the computer and CAMAC crate were removed from the conditioner and plugged into the wall. The discriminator power supply and voltage threshold supply were left on the power-line conditioner to reduce any noise to the charge-sensitive electronics. To help filter low frequency noise on the high-voltage bias line of the strip detector, an RC filter was used with a time constant of 100 ms.

d. (U) Electro-Magnetic Noise

ź

(U) The sensitive inputs of the discriminator make it vulnerable to electro-magnetic pickup. The presence of a large electro-magnetic field could account for the induction of a parallel noise pulse being induced in the output wire that connects to the discriminator input and acts as a receiving antenna. Shielded coaxial cables were used at first, but their capacitance affected the charge-sensitive inputs of the discriminator. Shielding the bell jar of the vacuum system, where all the charge sensitive electronics are held, helped shield the

Approved For Release 200 Approved For Release

(U)

discriminator inputs from the environmental noise. Using the metal mesh cage around the glass bell jar as a Faraday shield and covering it with aluminum foil helped to increase the noise immunity to high-frequency noise injection inside the chamber. To reduce emitted EMI, the computer and printer were removed from the CAMAC rack and placed 15 feet away from the experiment. This did not change the system noise and the computer was put back in the rack.

e. ECL Logic Levels

(U) Another problem that could be causing the parallel noise pulse is a weak ECL logic level on the discriminator outputs. The ECL output voltage is lower than specified but is just within operating range. There is a 200-mV, 60-Hz ac sine wave riding on the logic output. Combining the low logic level with the 60-Hz noise puts the logic level right on the edge of the threshold between a logic 1 and 0. A very small signal on this line, such as an environmental event, could be just enough to lower all logic levels. The weak logic level on the discriminator output is not being caused by the coincidence register or the parallel OR gate loading it down. The logic levels do not change when the registers are disconnected; loading the 2735B has no effect.

f. (U) Ground Loops

(U) As the system noise diminished, it became apparent that ground loops were being created by a grounding strap connecting all pieces of the system together. Eliminating this strap reduced the noise floor another 4 μ A.

g. (U) Alpha Particle Distribution

(U) The uneven distribution of the alpha particles is not inherent in the system, but rather in the curium 244 source. Tests were performed to verify that the detector strip numbers 1-48 are the same as computer channels 1-48. This indicates that the lines are properly matched. When the source is moved a couple of millimeters, the alpha particle pattern moves as well. This indicates that the strip detector is still functioning correctly. The two collimating screens inside the curium source, or the curium itself, could have shifted slightly inside the housing. This could explain the uneven distribution of alpha particles shown in the data.

Approved For Release 2000 AS 50 - 2787 R000300100001-9

(U) The following data represent a sample of each type of noise. The data were taken over a period of one-half hour with threshold voltage set at 15 volts and the curium source set at a distance of 1 cm.

Spurious.	intermittent, r	andom	noise

17

1–16	0	0	0	0	0	0	0	0	0	0	0	0	0	0	0	0
17-32	0	0	0	0	0	0	0	30	36	833	3	4	78	0	14	0
33-48	0	0	0	0	0	0	0	0	0	0	0	0	1	0	1	0
Parallel noise pulses																
1-16	0	1	1	1	1	1	1	1	1	1	0	1	1	1	1	1
17-32	1	1	1	0	1	2	0	40	22	848	0	8	71	1	13	1
33-48	1	1	1	1	1	1	1	1	1	1	1	1	1	1	* 1	1

The following is a chart of eight, one-half-hour sessions compiled with all the random noise pulses displayed on the same histogram, and with the curium source present but subtracted from the data:

1–16	0	0	1	3	0.	1	0	1	0	0	0	1	0	0	1	2
17–32	1	ļ	0	0	0	0	0	0	0	0	0	0	0	0	0	0
33-48	0	0 *	0	1	1	0	0	0	0	0	0	0	1	0	6	0

h. (U) Proposed System Testing And Modifications

(U) We are now able to demonstrate the presence of the alpha particle beam well above the noise floor. Three different software packages have been debugged and can be used to give us maximum flexibility in the way we collect and display the data. Both types of noise still exist but we now have a better understanding of the noise and the limitations of the system. In order to meet the requirements of the RA experiments, the alpha particle system must be noiseless except for the beam. In order to examine and, if possible, exclude all remaining noise, the following tests and modifications are suggested:

Approved For Release 2000 ACS Sk DED 0787R000300100001-9

(U)

- Separate vacuum system and CAMAC crate/electronics by 10-20 feet.
- Monitor outlying random noise channel with charge-sensitive (pulse shape) electronics.
- Retest, examine, and, if necessary, modify 2735B to increase the ECL logic to -2 volts.
- Purchase a new, microstrip detector selected for low-noise characteristics. Price \$3,000, with delivery in 3-6 months.
- Slowly and carefully move detector connections on present microstrip device to examine the noise performance of all 48 strip combinations.
- Using EMI equipment and appropriate spectrum analyzers, retest the ambient electro-magnetic noise environment.
 - (1) (U) Detector Instrumentation

(U) During FY 1986, all necessary detector apparatus was specified and purchased, or was fabricated. During the first half of FY 1987, this equipment was tested for use in the proposed RA experiment and modified or improved where necessary. The radioactive source has been verified using a separate detector system, and was found to be in the range of \sim 100 counts per second, which will be adequate for the experiment. The operation of the multiple-strip detector system has also been tested using a single-channel preamplifier unit and found to be functioning properly when the system noise has been filtered by an appropriate amplifier time constant. Principal difficulties encountered in the pilot work with the detector centered on proper, alignment of 48 parallel channels and suppression of electronic noise pickup from the environment. The first problem was solved by careful checking and rerouting all wires, vacuum feedthrough connectors, and computer register inputs. Noise interference has been suppressed by several techniques, including identifying and removing ground loops, establishing a substantial ground plane next to the detector, supplying a shielded connector inside the vacuum chamber, and replacing twisted pair wires with coaxial cable.

(2)

(U) Data Display

(U) With the help of an SRI Geoscience and Engineering Center specialist in real-time computer systems, the LSI 11/23 computer, the Computer Automated Measurement and Control (CAMAC) interface, and data inputs have been made operational. We now are able to identify which of 48 possible detector strips have been activated, save those data, and rapidly reinitialize the system for another cycle. The information is then transmitted via the CAMAC interface to the LSI 11/23 computer, where it is stored in a memory buffer, then

Approved For Release 2000/09/6LAS SUFJED 787R000300100001-9

(U)

shown on a video-display screen. In parallel, the pattern of activated strips for all 48 locations is printed for later inspection. At present, this process is repeated each time any detector strip has been enabled.

(3) (U) Artifactual Influences

(U) We have initiated environmental measurements of potential sources of artifact, which may influence the flight of the particles or may add extra noise to the electronics. The room in which the apparatus is located also contains a transmission electron microscope (TEM), with its attendant high-voltage power supply and typical industrial fluorescent lighting--as well as the video-display terminal and other computer equipment. Measurements of magnetic-field transients indicated a need for some shielding near the detector apparatus. This shield will served to suppress ambient electric fields. A TOPAZ power conditioner was purchased and installed to suppress or eliminate power line surges resulting from switching of other nearby apparatus such as the TEM mentioned above. The unit meets severe IEEE and Mil-Std specifications for noise and transient suppression, and appears to have successfully eliminated such problems.

26. (U) Objective H, Task 2--RA Effects on a Few-Photon Quantum System

(U) We have used a single-photon interferometer to examine the role of consciousness in the state vector collapse. The result was that an "irreversible act of amplification" does not require consciousness. The implication is that RA is, at least, not a necessary condition in nature.

27. (U) Objective H, Task 3 and 3a--RA Effects on Strain Gauges

(U) In FY 1986, a joint venture was begun to examine possible remote action (RA) effects on piezoelectric transducers. Participants were recruited, evaluated, and trained, by researchers from John F. Kennedy University. SRI International developed an experimental RA system, and prepared a well-characterized environment for formal experimental sessions.

(U) During the pilot phase, transducer signals were observed under sufficiently controlled conditions to warrant continued investigation. During FY 1987, significant improvements were made to the protocol, system hardware and software, and control environments. A separate report reviews the FY 1986 pilot study and details the elaborate and necessary precautions undertaken during FY 1987 to prevent or understand the sources of artifact. No evidence for RA was observed in this experiment.

Approved For Release 20

28. (U) Objective I, Task 1--Meta-Analysis of RNG Data Base

(U) This work is being conducted under subcontract with Psychophysical Research Laboratories (PRL) in Princeton, New Jersey. The PRL Purchase Order Contract was let August 4, 1987 with the first deliverable due at the end of the first quarter of FY 1988.

29. (U) Objective I, Task 2--Test of IDS Model with "Dynamic" Systems

(U) A computer test of the Intuitive Data Sorting (IDS) model has been carried forward from the FY 1986 tasking. The primary reason for this delay was that only one out of the 100 individuals tested was able to demonstrate psychoenergetic ability during the FY 1986 screening phase. Because the IDS model is such an important model for the program at large, we will continue to screen for talented participants.

(U) A modification to the computer program was made in order to provide information about the details of the button-press timing. Because of the nature of pseudorandom number generators, adjacent seeds do *not* produce nearly identicu sequences. Thus, the remarkable 1-ms timing reported by Radin and May³ appears to be a methodological artifact. We incorporated a simple seed transformation in order to have the significant seeds be evenly spaced in time. Thus, the IDS experiment is expected to yield results with regard to the model, as well as with regard to human timing ability under psychoenergetic conditions.

30. (U) Objective I, Task 3--Host Theory Conferences

(U) No theory conference was held during FY 1987.

31. (U) Objective I, Task 4--Princeton Conference

(U) In FY 1987, SRI International awarded a subcontract to the Princeton University Engineering Anomalies Research Laboratory (PEAR). The purpose of that subcontract was to organize and host a conference of SRI Cognitive Science Program staff, subcontractors, and designated consultants. The conference was held⁴ at Princeton's Scanticon Conference Center on April 9–10, 1987, to discuss the topic "What constitutes proof of a controversial claim?" Thirty-one persons attended the conference. There was also an after dinner speaker each evening. A separate report contains an SRI assessment of the conference. Following the conference, the PEAR staff prepared a conference proceedings.⁴

41

Approved For Release 20 4 4 6 5 6 00787 R000300100001-9

(U)

.

cost of the contract will be shared by those requesting coverage, and thus the cost to the project is not yet known. Nonetheless, the cost will be at least 50% less than previously paid.

(U) Since the beginning of FY 1987, approximately \$7,000 has been spent for hardware repairs to monitors, video controller boards, and power supplies. In the past, it has been more expensive to buy hardware maintenance coverage than to pay for individual repairs. Currently, SRI is negotiating a hardware maintenance contract with Sun to cover all Sun systems at SRI; this contract is expected to be as advantageous as the software contract. Once this agreement is in place, key nodes in the system will be placed on a hardware maintenance contract.

(U) Of the 13 Sun Microsystems workstations used by the group, all are in working order, and only one is off line--pending the completion of software and hardware modifications to the tachistiscope experiment.

(U) When the Sun 3/280 file server was brought on line in mid-Match, the most recent version of the UNIX operating system (Version 3.2) was installed. The most recent version of the Unify data base program (Version 2.0), along with a new window-based interface (SunSimplify), will be installed in mid-April. Unlike the old data base system, which was slow and complex, the Unify system will provide rapid and easy access to data from any workstation on the network.

36. (U) Objective J, Task 4--Upgrade Computer Hardware

(U) No new computer upgrades were made during the second half of FY 1987.

37. (U) Objective J, Task 5--Additional RA Experimental Hardware

(U) No new substantial RA hardware was purchased during the second half of FY 1987.

¥.

38. (U) Objective J, Task 6--Travel

(U) There are no deliverables required for this task.

43

Approved For Release 20

39. (U) Objective J, Task 7--Additional SRI Internal Technical Support

(U) This task provides the allocation required to support ongoing research in a variety of ways. Those areas are:

- Administration Full-time Program Secretary
- Participant Charges
 - Consultant viewer fees
 - Time allocation for SRI participants in all experimentation
- Piezoelectric RA System Development
 - Labor charges for Senior Research Engineer (hardware development)
 - Labor charges for Research Engineer (software development)
- Alpha Particle RA Equipment Development
 - Labor charges for two Senior Electronics Technicians (hardware)
 - Labor charges for Real-Time Computer Specialist (software).

III PROBLEM AREAS (U)

(U) The FY 1987 Cognitive Sciences Program sadly lost the services of one of its Research Analysts, as a result of the untimely passing of Martha J. Thomson on February 9, 1987. Interviews were conducted to identify a replacement, and a new Research Assistant was hired on June 1, 1987.

Approved For Release 200 Appro LASSIFFED787R000300100001-9

IV ADMINISTRATIVE COMMENTS (U)

(U) Peter J. McNelis and Edwin C. May separately set priorities for the Statement of Work for FY 1987. McNelis set priorities on an Objective/Task basis, while May prioritized on a level-of-effort basis for deliverables. The assignment definitions, which were formally agreed upon, are as follows:

McNI	ELIS
------	------

MAY

Α	Must do	1	Major formal report
В	Should do	2	Pilot, exploratory, approximately 3 to 5 pages
С	Postpone	3	Wild guess, few paragraphy
		0	Postpone.

(U) Table 3 summarizes the assignments on a task-by-task basis.

ſ			RV				RA	<u> </u>
		Rating B3 A1 A1 A2 B2 B3 B2 A3 B3 B2 A1	Task A1 F1a F2 F3 F4 F5 F6 F7 F9 F10 G1	Name Physical Correlation Dowsing RV/Precognition Feedback + SL Tachisto Video Disk Advanced Training Training Concepts Stimułus/Response Corre Hypnosis Special Targets Neuropsychology Analytics Computer Search		Rating A1 B2 A2 A1 A1 A1 A1 A1 A1	Task E1 E2 H2 H2 H3 I1 J2 H3a	Delaware Mind Science Alpha-Particle QM Photon JFK IDS-Dynamic
	•	TEC	h sui	PPORT	۲.	(GENEI	RAL
	1	Rating A1 A1 B2 A2 A1 C3 A2 A1 A3 A3	Task A1 A2 A3 B1 C1 C2 C3 F11 I1 J3 J4	Name SOC Design SOC Assessment RV Analysis Library Med/Psych Baselines MARS PAS Review MDS PRL Computer Maintenance Computer Hardware		Rating A3 A1 A3 A3 A3 A3 A1	Task 13 14 J1 J2 J6 J7 F8	Name Theory Conference Subs Conference Administration Publications Travel Additional SRI Staff Physiology Conference

	Table 3	
(U)	PRIORITY/DELIVERABLE ASSIGNMENTS FOR FY 1987	

UNCLASSIFIED

Approved For Release 2000 AVCL: AIS-SPP1E-D787R000300100001-9

(U) In a separate memorandum, several FY 1987 task changes and task interpretations, were formally authorized. These changes are summarized in Tables 4 and 5.

Table 4

(U) AUTHORIZED TASK CHANGES TO FY 1987 STATEMENT OF WORK

	TASK CHANGE								
0	RIGINA	L SOW	CHANGED SOW						
Old Task	\$ K	Activity	New Task Activity Justification						
D-2	35.0	E&M correlates to dowsing	H–3a	SRI portion of JFK	Provide recognition of significant SRI participation in the JFK project				
F-7	30.0	"Applications" targets for novice viewers	F-7	Develop video "mass" screening	Augment talented viewer pool				
F-8	16.2	MEG with Los Alamos	F-8	Physiology Conference	More effective search for physiology correlates				

UNCLASSIFIED

ŧ

Table 5

(U) AUTHORIZED INTERPRETATIONS OF FY 1987 STATEMENT OF WORK

	TASK INTERPRETATION									
Task	\$ K	Activity	Interpretation	Justification						
F-1a	87.5	Precognitive RV	To include real–time RV	Balanced protocol						
F-1b	87.5	Subliminal Perception	Continue FY 1986 feedback experiment	Experiment contains SL						
G-1	100.0	Abstract to real-world target link	Continue FY 1986 computer search activity	Necessary pilot phase for link investigation						

UNCLASSIFIED

47

Approved For Release 2000 AST AS SPFIED 787R000300100001-9

V PROJECT MILESTONE CHART (U)

(U) Table 6 is the overall project milestone chart for FY 1987.

Table 6

(U) ENHANCED HUMAN	N PERFO	RMANCE	E INV	/ESTIGAT	FIONFY	1987	
Phase I		QUARTER					
i nase i		1		2	3	4	
Objective AProtocols: Design	Task 1 Task 2 Task 3 Task 4						
Objective BLibrary	Task 1					7	•
Objective CPsychophysical Profiling	Task 1 Task 2 Task 3						-
Objective DField "Dowsing"	Task 1					· · ·	
Objective EContinue RA Experiments	Task 1 Task 2						
Objective FRV Parameters	Task 1 Task 2 Task 3 Task 4 Task 5 Task 6 Task 7 Task 8 Task 9 Task 10 Task 11			Delivera	Ke h Delivera ble o Deliverat	ble	

UNCLASSIFIED

* Tasks with no beginning indicator (>) are continuations of an FY 1986 effort.

Approved For Release 200064A SSIFLED-00787R000300100001-9

UNCLASSIFIED

Table 6 (Continued)

Phase I		QUARTER				
		1	2	3	4	
Objective GComputer "Search"	Task 1	· · · · ·				
Objective HRA Parameters	Task 1 Task 2 Task 3a Task 3					
Objective IIDS Model / Conferences	Task 1 Task 2 Task 3 Task 4				•	
Objective J––Administrative / Hardware	Task 1 Task 2 Task 3 Task 4 Task 5 Task 6 Task 7		Delivera	th Delivera	0	

(U) ENHANCED HUMAN PERFORMANCE INVESTIGATION --- FY 1987

UNCLASSIFIED

\$

.

* Tasks with no beginning indicator (>) are continuations of an FY 1986 effort.

¢

SGFOIA2

Approved For Release 2000/08/10 : CIA-RDP96-00787R000300100001-9

Next 2 Page(s) In Document Exempt

UNCLASSIFIED

REFERENCES (U)

- 1. Humphrey, B. S., May, E. C., Utts, J. M., Frivold, T. J., Luke, W. W., and Trask, V. V., *Fuzzy Set Applications in Remote Viewing Analysis*, Final Report, Objective A, Task 3, SRI Project 1291, SRI International, Menlo Park, California (December 1986) UNCLASSIFIED.
- 2. Neter, J., Wasserman, W., and Kutner, M. H. (1985), pp. 94-96, Applied Linear Statistical Models, 2nd Edition, Richard D. Irwin, Inc., UNCLASSIFIED.
- 3. Radin, D. I., and May, E. C., "Testing the Intuitive Data Sorting Model with Pseudorandom Number Generators: A Proposed Method," *Proceedings of the 29th Annual Convention of the Parapsychological Association*, pp. 537-535, Sonoma State University, Rohnert Park, California (August 1986) UNCLASSIFIED.
- 4. Hubbard, G. S., The SRI International Cognitive Sciences Conference at Princeton University, Final Report, Objective I, Task 4, Project 1291, SRI International, Menlo Park, California (December 1987) UNCLASSIFIED.

Ł

UNCLASSIFIED

APPENDIX A

A POSTERIORI ASSESSMENTS OF THE SCIENTIFIC OVERSIGHT COMMITTEE* (This Appendix is Unclassified)

Approved For Release 2000 APT A SSA F ED 0787R000300100001-9

The SOC members were requested to complete a "Reviewer's Comments" sheet (see example on next page) for each task that they had elected to review. This Appendix provides a verbatim, unedited transcription of the reviewers' (mostly hand-written) comments on a task-by-task basis. SRI responses have been appended to the reviewers' comments where appropriate.

REVIEWER'S COMMENTS

The attached report titled:

has been reviewed by the undersigned.

My assessment of the research design, statistical protocols employed, the analyses of the data, and conclusions reached in this report is as follows:

4

Additional comments:

SIGNED

2

DATE

ŧ.

Approved For Release 2000 ASS 55 56 00787 R000300100001-9

UNCLASSIFIED

SOC Reviewers' Comments, Objective A, Task 3 (Fuzzy Set Applications In Remote Viewing Analysis)

(verbatim transcription--not edited)

NAME: S. James Press

Comments:

- 1. The research is very interesting and is clearly very fruitful. It is so promising it should continue to be pursued with vigor.
- 2. Page 12, line 10. "Lowest p-values" should be deleted. It's not necessary for the argument---"figures of merit" is enough. Then you're not involved in the issue of interpreting p-values.
- 3. Page 13, line 1. You should include $0 \le \mu \le 1$. I would put the 5th paragraph about "the assigned μ 's,..." up with line 2.
- 4. Page 12, bottom line. Explain how the consensus decision was made. What happened when there was disagreement? Were they ever at an impasse? How far apart were they to start? Did you record this information? Would 5 analysts make a difference? Would 2 analysts make a difference? What was the variance in assessments?
- 5. Page 14. In the equations, RJ and TJ are not defined; fuzzy set intersection is not defined; how would we set the weights, Wk? Are the equations correct?
- 6. Page 14, last paragraph. It would be substantially clearer if you gave a numerical example, with a threshold, to show how α cuts are used, and how Accuracy and Réliability are actually computed.
- 7. Page 16, line 8. How stable is the value "37," the average number of non-zero values? If you did the evaluation many more times what would the variance in the 37 be?
- 8. Page 17. Formula is not correct.
- 9. Page 19, paragraph F. "Ground truth" is a term appropriate in "remote sensing." Since RV is a kind of remote sensing, the term seems entirely appropriate. This might be explained.
- 10. Page 21. I would not know how to record my answer to the "Belief in ESP" question, nor do I know how to interpret other's responses to that question. To me, the biggest issue is binary belief: it it possible at all? I don't know what degree-of-belief means here? What does "complete" mean?
- 11. Page 22, line 6. How do you know the scores are normally distributed? Do you need them to be normally distributed?

- 12. Page 22, Figure 5. Aren't the 6 subjective evaluations by a single analyst correlated? All biases of a given analyst are bound to influence each of the 6 assessments
- 13. Page 23, line 4. What are the definitions of "experienced," "expert," and "novice" analysts?
- Page 23, Figure 6. I am confused by this figure. Are the entries correlations? If they are correlations, why are some numbers greater than 1.0 and less than -1.0?
 I am not clear what the entries in Figure 6 are.

Line 7 asserts that 15 differences were computed. I'm not sure, but I guess these are differences between figures of merit for each response-target combination and degrees-of-correspondence obtained from the PMT series. If so, the numbers aren't really comparable.

- 15. Page 24, line 3. The correlation coefficient computed is only meaningful for significance computations if the data are normally distributed. But are they? It is not likely.
- 16. Page 28, References. Why not delete "unclassified" for references 1, 2, 4, 6 and put "classified" for the remainder? It calls less attention to the classified nature of this work.

Recommendation: Yes

11-24-87

NAME: Brian Skyrms

Comments:

19

- 1. This is a careful and well-thought out use of fuzzy set theory. I agree that the important point is the identification of "orthogonal" target sets.
- 2. I doubt if use of fuzzy sets with fuzzy elements (page 26) would really lead to greater accuracy.
- 3. The suggestion made in session that RV subjects use descriptors to do their own classification after drawing, is a good to isolate fewer experimenter effects.

Recommendation: Yes

11-13-87

8

NAME: Mike A. Wartell

Comments:

1. This method* seems to be an extremely powerful means by which to analyze the results of experiments. It is the most promising formalism I have seen for use on ambiguous data of the type provided by these experiments. I am slightly

۲

Approved For Release 2000 ACLASSIFFED0787R000300100001-9

Fuzzy sets and cluster analysis and appropriate universe of descriptors and "ground truth" assessment.

concerned (but only slightly) by the small size of the sample used for determining "ground truth."

- 2. The described methodology *must* be published in some legitimate outlet so that it gains external validation and is made available for other uses. (But I can't overemphasize the need for external validation of every aspect of this project.)
- 3. Suggest future research directions are appropriate.
- 4. Also, choice of orthogonal targets as decoys makes analysis more straightforward.
- 5. This may be the most significant secondary achievement coming from the project.

Response To S. James Press' Comments:

NAME: Edwin C. May

1. Most all of Dr. Press' comments have been attended to in the published final report for Objective A, Task 3.

ų

ŧ

Approved For Release 2000 210 ASS HEFE 00787R000300100001-9

SOC Reviewers' Comments on Objective C, Tasks 2 and 3 (Review of the Personality Assessment System)

(verbatim transcription--not edited)

NAME: Brian Skyrms

Comments:

1. This careful review concludes that the PAS will not be useful for the purposes envisioned. The conclusion appears warranted.

Recommend: Yes . 11–18–87

NAME: Mike Wartell

Comments:

1. Good descriptive report on PAS methodology. Does not really detail usefulness or lack-of same to the project. Does not really report correlation of results, and is, therefore, functionally different from other reports.

11-11-87

Recommendation: Yes

NAME: Philip Zimbardo

Comments:

- 1. This is an excellent review which could be published in a professional journal with minor revision.
- 2. Need to mention that the PAS has also been rejected by psychologists because it is a *type* theory at a time when typologies are not in vogue.
- 3. I accept the conclusions reached that there is limited utility of PAS for RV screening.
- It should also be noted that a reason for the obscure status of PAS is the fact that early research was probably classified, since it was part of the CIA's program of identifying target individuals for various mind/behavior modification attempts
- 4. Five characteristics of individual's that might correlate with RV ability:
 - 1. Openness to new experiments (paper and pencil test).
 - 2. Remote associates test (paper and pencil test).
 - 3. Tolerance for ambiguity.

Approved For Release 2000 Charles Action Action Action Content of Content of

UNCLASSIFIED

- 4. Tolerance for frustration.
- 5. High self esteem high ego strength.
- 6. p. 4 Bem is Daryl not Darrel

Recommendation: Yes

11-13-87

Approved For Release 2000/08/09 : ASSIE 3000300100001-9

¢

UNCLASSIFIED

SOC Reviewers' Comments on Objectives D and G, Task 1 (Computer-Assisted Search)

(verbatim transcription---not edited)

NAME: S. James Press

- 1. Results of this work are interesting and encouraging, but much more work needs to be carried out. The underlying phenomena are not yet well understood, and replicability is problematic.
- 2. Page ii, paragraph 3. Last sentence is an overdrawn conclusion based upon very small sample.
- 3. Page ii, last paragraph. I don't find that this "effect" is sufficiently well understood as to it being ready to be proposed to the military. For me, we would need large samples, replicated many times with the same subjects – the time and space differential effects are not yet understood. The conclusion is overdrawn.
- Page 3, line 2. The formula 1-(1-.0001)⁷² is based upon independence of trials. But they weren't independent; there was learning.
- 5. Page 9, last paragraph. This approach to a p-value for an experiment is hokey, ad hoc, and not founded in a scientific basis-or is it? If so, I would like to see a proof of why this procedure is appropriate. It's not obvious.
- 6. Page 13, middle paragraph. Results in 1987 with completely chance results emphasize more than ever that these dowsing results are nowhere near ready for military application.
- 7. Page iii, last paragraph. Placing the subject directly over the target (the wreck) is a location that could have been guessed by the subject (just as the combination lock on a suitcase is usually a birth date, a marriage date, etc., and so with a bit of prior effort, the result can be guessed). Strangely, there was no significant result.

Recommendation: Yes

3

11-13-87

Response To S. James Press' Comments:

NAME: Jessica Utts

1. Response to comment 2: It is true that the sample size upon which this statement is based was small for the FY 1987 experiment, but the surprising thing is that this same trend has survived three years of experiments. Also, the sentence was worded as a suggestion of a trend, not as a conclusion.

٤

Approved For Release 2000 RCL ASSIFIED 0787R000300100001-9

- 2. Response to comment 3: Agreed. The paragraph in question has been reworded to reflect a more cautious interpretation of the results.
- 3. Response to comment 4: Learning would not change the fact that the trials are independent under the null hypothesis, and p-values are always computed under the null hypothesis. The game is set up so that even complete knowledge about how it works will not help one's chance for success without the use of psi.

Response to comment 5: This approach to a combined p-value was the first one used historically for combining results. It is powerful when one or more subjects can produce a large effect, whether or not others can. This seems to be the case in psi experiments, so it seems to be a good measure of the overall significance of a psi experiment. An explanation to this effect has been added to the report.

Response to comment 6: Agreed. See note (3) and response.

Response to comment 7: This comment reflects a misunderstanding of the experiment; the report has been reworded to try to clarify that issue. The subject *knew* that they were anchored over the wreck, but did not know which segment of the (unmarked) map corresponded to that spot. The grid used for dowsing was keyed to the map in a random fashion.

Ņ

11-13-87

NAME: Michael Wartell

- 1. Research design and analysis are acceptable, where CAS is involved. Some aspects of the design of the Atocha experiment are unclear. Analysis of both experiments is sensible.
- 2. Some parts of preliminary draft are confusing to this reader as marked on report. Writing needs clarification.

Recommendation:, Yes

NAME: Philip Zimbardo

Comments:

- 1. The computer–generated Task 1 target procedure is sound.
- This application of psi has clear operational implications--and should be continued.
- 3. The results are disappointing, if the prime findings are those on page 11, last sentence. However, operationally, if you are looking for anyone who can enhance search operations for your client, then the individual data for s # 837 is promising. But to be operational, there would have to be more stability of the "dowser" over time, i.e., test situations.
- 4. Q: Why not use as Ss known "dowser" with some established track record in a laboratory controlled setting?

Approved For Release 2000 A SSIRPED-00787R000300100001-9

5. Page 13, paragraph 1. Conclusion: "once again produced significant results." This conclusion again is vastly overstated, and should be tempered by greater scientific cautiousness.

Recommendation: Yes

11-13-87

ų

Response To Philip Zimbardo's Comments:

NAME: Jessica Utts

ŧ

1. Response to comment 4: We have worked with one known dowser (Subject 198), with mixed results. Some of these are reported with the FY 1984 experiments.

Response to comment 5: While it is true that the experiment produced a significant result using one particular criterion, the overall results were not as good as they were in past years. Thus, the statement in question has been tempered in the report.

Approved For Release 2000 Chass HELED 00787R000300100001-9

UNCLASSIFIED

SOC Reviewers' Comments on Objective E, Task 1 (An RA Investigation With Marine Microorganisms)

(verbatim transcription--not edited)

NAME: Michael Wartell

Comments:

- 1. I have concern about quality and quantity of data contained within this report. As stated, no conclusions can be drawn. I do feel that the *proposed* experimental design and data analysis were acceptable.
- 2. Report should simply identify this experience as a "busted contract" and go on from there or drop the subject.

Recommendation: Yes

11-11-87

4

UNCLASSIFIED

SOC Reviewers' Comments on Objective E, Task 1 (October, 1985–September, 1987) (Possible Photon Production During A Remote Viewing Task: A Replication Experiment)

(verbatim transcription--not edited)

NAME: Michael Wartell

Comments:

1. Design and analysis of experiments are acceptable. Experiment appears to have been carefully accomplished.

Recommendation: Yes

NAME: Nicholas Yaru

Comments:

1. I agree with the conclusion that the Chinese experimenters observed the results of transients. This is conclusive data to terminate this experiment. The shielding and signal processing techniques you have evolved should be useful in future work.

Recommendation: Yes

\$

4

12-21-87

11-11-87

ų

A-12

ŧ

Approved For Release 2000 A (12: A STIFLED) 0787R000300100001-9

SOC Reviewers' Comments on Objective E, Task 2 (Experimental Protocol For Hemolysis: Confirmation Experiment)

(verbatim transcription--not edited)

NAME: Herbert L. Ley

Comments:

- 1. The report is excellent. There is one variable that I did not pick up in earlier reviews (probably because with 32 subjects the drawing of blood must be staggered) that could be looked at in greater depth. Blood samples were drawn for 14 to 42 hours before the experimental period. This is a three-fold variation in time. Although ACD is a good blood preservative, it does not totally eliminate the effects of aging on red cell fragitity. Therefore, the time between drawing blood and the testing could be influencing results. Critics of this experiment may be expected to focus on this uncontrolled variable.
- 2. I would recommend, if possible, that the variable of time between drawing blood and testing be tested for significance in the recent test using ANOVA. If no significance can be associated with this variable, fine. Any future testing should include controlling the time variable. Obviously, if the samples are refrigerated sufficient time must pass before the testing to permit thermal equilibrium of all samples. Whether the delay is 24 + 1 hours or 4 + 0.2 hours or some other figure makes no difference. The important thing is that the time variable be controlled in any future tests of hemolysis.

Recommendation: Yes

12-18-87

Response To Herbert L. Ley's Comments:

NAME: Jessica Utts

Response to comment 1: The differences in time should be at least partially controlled for by interspersing the control and protest periods. A statement to this effect has been added to the report. Also, the suggestion will be passed on to the Mind Science Foundation for their use in designing future experiments.

NAME Brian Skyrms

Comments:

1. This appears to be a well-designed experiment, which produced results which are equivocal for the theories under consideration.

Approved For Release 20 Approv

Recommendation: Yes

11-18-87

NAME: Michael Wartell

Comments:

1. I am concerned that the protocol became unduly complicated when the "own" blood versus "others" blood was added as a variable. The results remain ambiguous, but the extra variable clouds the issue. I suggest simply allowing this experiment to disappear with the other RA experiments.

Recommendation: Yes

3

11-12-87

÷

Approved For Release 2000 A GLASS SEE D0787R000300100001-9

UNCLASSIFIED

SOC Reviewer's Comments on Objective F, Tasks 1a and 1b (Feedback and Precognition Dependent Remote Viewing Experiments)

(verbatim transcription--not edited)

NAME: Brian Skyrms

Comments:

1. Additional analysis should be done. What is the analysis of the sum total of evidence presented here. We have 3 experiments; two negative and the third with 4 viewings of which 2 are negative and 2 significant. Are the aggregate results significant or not?

11-13-87

11-13-87

4

Recommendation: Yes

NAME: Michael Wartell

Comments:

- 1. Protocol (page 5) would have been stronger had all time parameters been matched (assistant leaving site and arrival back at SRI).
- 2. Cluster analysis approach is excellent othogonal target selection important to efficiency and final analytical approaches.
- 3. Last statement about Viewer 372 (top of page 11) is inappropriate and should be deleted.
- 4. Page 11-explanation is marked paragraph (2) inappropriate. Excuses regarding "rushing trials" inappropriate.
- 5. This experiment provided inconclusive results. I do not believe that inferences should be drawn from the results.

Recommendation: Yes

1

NAME: Philip Zimbardo

Comments:

- 1. The inconclusive pattern of hits and misses across these 3 experiments is disappointing.
- 2. I find as an over generalization and not acceptable the statement on page 3, "yet, the evidence strangely suggests the (sic) [that] precognition is a fact of nature."

Approved For Release 2000/08/10 : CIA RDP96-00787R000300100001-9 UNCLASSIFIED

UNCLASSIFIED

- 3. The out-bound protocol is wasteful of time and resources. I recommend substituting "cinema verite" video displays of dynamic "real world" scenes as the target material.
- 4. Page 8--line 6 from bottom (typo three experience<u>d</u> viewers).
- 5. Page 10--line 2 from bottom in other words.
- 6. Page 11--last line confused/also page 12, line 7, from bottom.
- 7. The procedure and design and analysis are exemplary, but I am not convinced that they allow for RV versus pre-cognition evaluation as competing theories.
- 8. Given the predictions, the results for Ss with significant RV, 177 and 009 would have to support real-time RV and fail to support pre-cognition hypotheses.
- 9. The authors must avoid the stylistic bias of too quickly dismissing null findings with a rush toward explaining them away.
- 10. Conclusion: more research is definitely needed using the T-Scope procedure. Why not have a set of practice trials to do an initial screening of S's RV functioning on that day. If + then test, if not + then suspend--give a rain check.

Recommendation: Yes

11-13-87

Response To Philip Zimbardo's Comments:

NAME: Edwin C. May

ŧ

1.

Response to comments: Conclusions were modified appropriately.

¢



A-16

UNCLASSIFIED

SOC Reviewers' Comments on Objective H, Task 2

(A Quantum Measurement Experiment With A Single Photon Interferometer)

(verbatim transcription--not edited)

NAME: Brian Skyrms

Comments:

1. This experiment aims to test the role of consciousness in the collapse of the wave packet. A resolution of this question would be of considerable philosophical importance and would bear on what sort of physical theories are relevant to other phenomenas investigated by this project.

However, I believe that the interpretation of the experiment is controversial and suggest that the results and discussion be submitted to appropriate physics journal for peer review.

2. Subcontractor's report (page 23) says the results *contradict* quantum theory.

The discussion under III: summary at results and discussion is better "one of the possible outcomes allowed by q.m."

Recommendation: Yes

NAME: Michael Wartell

Comments:

1. Elegant experiment! Design and analysis acceptable. Interesting result and discussion. (Fix report typos.)

¢

Recommendation: Yes

11-11-87

11-18-87

Approved For Release 2000/08/10 : CIA-RDP96-00787R000300100001-9

UNCLASSIFIED

SOC Reviewers' Comments on Objective H, Tasks 3 and 3a (A Remote Action Experiment With A Piezoelectric Transducer)

(verbatim transcription--not edited)

NAME: Brain Skyrms

Comments:

1. The experiment was carefully done, with good experimental design. I visited and inspected the experiment. Sources of noise and artifacts were carefully controlled (much better than in the pilot studyl). The conclusion of our evidence for RA should be accepted.

11-13-87

11 - 11 - 87

2. This counts negatively on subcontractor JFKU's track record.

Recommendation: Yes

NAME: Michael Wartel

Comments:

1. Design and analysis acceptable.

Recommendation: Yes

NAME: Philip Zimbardo

Comments:

- 1. This research represents "state of the art" protocols for the control or suppression of RA sources of artifact.
- 2. The apparatus and procedural features are impressive.
- 3. Subjects were rated as very high in psi ability (8/10 were "practitioner-level" psi people).
- 4. Q: What about using the PIF scores for screening of your RV population?
- 5. Caveats on pages 16, 17, and ff, are important to note: Anti-scientific personal biases of JFKU research team led to poor research decisions!
- 6. Post hoc motivatorial explanations are not acceptable (as on page 23) for failure to find effects predicted. Researchers cannot resort to explanations that are based on too much and/or too low levels of motivation, inhibitory and excitatory motivation.

Approved For Release 2000/08/10 : CIA-RDP96-00787R000300100001-9

UNCLASSIFIED

7. In general, this null effect of a well-designed study and protocol seriously questions any continued research on RA with changes in physical/biological systems as the DV.

Recommendation: Yes

,

۰.

11-13-87

Approved For Release 20000840 CLASSIFIED 00787R000300100001-9

ŧ,

UNCLASSIFIED

SOC Reviewers' Comments on Objective I, Task 2

(Intuitive Data Sorting)

(verbatim transcription--not edited)

NAME: S. James Press

Comments:

- 1. There were no really significant results of this effort although the care taken to obtain scientific results is impressive.
- 2. I would want to know more about the degree of randomness in these RNG before suggesting the research be continued.
- 3.. Page 2, paragraph 2, first sentence. I don't agree that we would need to "have access to future events." If we knew the seed and we knew the number generating mechanism, we could state precisely what the entire sequence of digits would be, and it would be the same sequence on every run.
- 4. Page 2, paragraph 3. All information about the future is probabilistic. We can assign (subjective) probabilities for all future events. Sometimes the events are repeatable and the probabilities are objective. For example, the event that a "six" will appear on a fair die when I cast it, 10 days from now. Are we being given the probabilities of certain events in the future? If so, *whose* probability is it?
- 5. Page 6. Is there any meaning to the numerical ordering of seed numbers? How are the "random" numbers generated by two successive seed numbers related?

Recommendation: Yes

Response To S. James Press' Comments:

NAME: Jessica Utts

1. Response to comment 2: Details about the pseudo-random number generator used in our experiments are being sent to Dr. Press.

ł

2. Response to comment 3: The experiments discussed in this section of the report are based on true random sources, so the sequences are not determined by a seed, but rather are generated *after* the buttons are pressed. Thus, one *would* need access to future events. The experiments we conducted, using a

A-20

Approved For Release 2000/08/10 - CIA-RDP96-00787R000300100001-9

11-13-87

UNCLASSIFIED

pseudo-random number generator, would require access to future events only to account for human reaction time to press the button. We have not claimed otherwise in this report.

Response to comment 4: The statement in question is a philosophical one. If the future is already determined, and if precognition exists, then one might expect that perfectly reliable information about the future would sometimes be available. However, it appears that precognition does not operate that way. Instead, from the potential futures, those predicted in precognition trials appear to be actualized at a higher rate than expected by chance. This indicates that certain future events may be more likely to occur than others, and that this information is available. An extra sentence has been added to the report for clarification.

Response to comment 5: They aren't related at all.

NAME: Michael Wartell

Comments:

- 1. I do not find any problem with the experimental approach, but I am concerned about the lack of definitive result, one way or the other. I do not favor dropping the experiment—it seems cheap and useful in developing some necessary theoretical framework.
- 2. Unless some better experimental verification (or anti-verification) of IDS can be developed, I would favor continuing this set of experiments.

Recommendation: Yes

NAME: Nicholas Yaru

Comments:

\$

- 1. The research design and statistical protocols are valid.
- 2. I agree with the recommendation that the experiment be continued at such a date as the availability of significant performers can be fulfilled.

Recommendation: Yes

12-21-87

12-03-87

¢.

Approved For Release 2000 ACLASSPEED 787R000300100001-9

SOC Reviewers' Comments on Final Technical Report

(verbatim transcription--not edited)

NAME: S. James Press

Comments:

- 1. I find the overall approach used scientifically "open." The research staff is open to new ideas and criticism, and anxious to attend to any problems found in the research. Designs are well thought out, and analyses are careful. My only concern is that too many diverse experiments are being pursued. A few narrow areas should be defined and experiments pursued in these areas.
- 2. Page 5. Are all consultants listed: I'm not for example.
- 3. Page 10. Under "features" in Figure 3, items are not exhaustive of the category. Also, under "contours," "flat" and "not flat" would improve upon "flat" and "hilly." Factors seem to be equally weighted for DACOS.
- 4. Page 11 (4). There should be more data given. For example, the water attribute was correctly identified 17 times, but how many cases were there with water present?

Perhaps instead of asking whether water is present or not, the question should be, was there 50% or more water in the picture? Also, were there clouds and sky in 50% or more in the picture?

- 5. Page 13, paragraph 2. Distributions of these variables are skewed, so the correlations computed have questionable merit. I recommend first logging the variable and then doing the correlations.
- 6. Page 13, paragraph 3. Eye movements--we can study change in pupil size by a remote camera focused on the subject's eye.
- Page 14, last paragraph. Research has shown that while some people make good subjects for hypnosis (and there are specific personality types for this), they are very often inaccurate in their recollections, assessments, and evaluations of situations--their reports under hypnosis are composites of relaxed experience, reality, and fantasies.
- 8. Page 20, section 17. Again, what is recalled under hypnosis is not reliable. This is all hokey stuff. "Eye witness" accounts are usually wrong!
- 9. Page 32, paragraph 3. This description of an experiment is complicated unnecessarily by the mention of an earlier experiment which was successful. The earlier one has nothing to do with this one.
- 10. Page 40, last paragraph. If only one individual was successful, it's not clear from the 1:100 rate that this is more than what would be expected.

Approved For Release 2000 ASSIPPED 0787R000300100001-9

UNCLASSIFIED

Recommendation: Yes

11-13-87

NAME: Brian Skyrms

Comments:

- If the viewer classifies his or her own drawing using the descriptor list developed using the fuzzy logic techniques, the rest of the statistical analysis can be automated. This has several advantages: (1) it makes the experiment more objective and (2) it eliminates enormous amounts of labor on the part of the analyst. Page 6, this would make the whole expert system project pages 6-12 superfluous. Frankly, the expert system project does not seem worthwhile to me. It's preliminary success is slight, and it will impact all the problems of logic" into the analysis of experimental design.
- 2. Screenings. There is no sense trying to find indications of psi ability until a large pool of subjects who reliably demonstrate psi ability is identified. Effort should be to test large numbers of subjects in simple psi tasks, rather than complicated tasks.
- 3. External contractors. There seems to be bad luck with a lot of external experimentation. It would be better to concentrate on in-house experimentation which can be tightly controlled.

Recommendation: Yes

11-13-87

NAME: Michael Wartell

Comments:

.

- 1. Hypnosis experiment shows promise. Some stylistic changes needed in report as noted.
- 2. Page 22, paragraph 2. Discussion not productive. Simply state that further study is necessary but don't blame lack of significance on small sample size.
- 3. Screening. For future screening, identify high possible payoff target populations based on intuitively derived characteristics, e.g., successfully dealing with ambiguity. Thus, I would suggest making educated guesses concerning target populations without doing strigtly random sampling. Additionally, I am unsure that the psychological profile information provides enough information for aid with the screening process. Automated procedures are not only a good idea, but a necessary one.
- 4. I am also highly supportive of the dynamic target set option. Add to the parameters for developing a screening mechanism the idea that *extremely* low labor intensiveness is critical. Methodology: I'm not sure standardization is as important as speed and ease of application--after all, this is screening, not research. I can't get over the feeling that the screening protocol discussions describe potential methodologies that border on the baroque.

Approved For Release 2000(08/10 CLA RDP96-00787R000300100001-9

UNCLASSIFIED

- 5. Neuropsychological assessment. Interesting possible correlates, but at which level of screening would they be useful, initial screening, follow-on, etc.?
- 6. Investigate RV of Analytical Information. I am not convinced about "less than chance expectation" explanation for non-contact with target. Once again, I'm not sure that "one-too-many" variables wasn't added to the variable set (in contact or not in contact) to allow meaningful interpretation of results.
- 7. RA Effects on Single α -Particles Agree strongly with discontinuation of this experiment.

Recommendation: Yes

11-13-87

÷

NAME: Philip G. Zimbardo

Comments:

\$

- 1. This a valuable summary overview of the project's successes and misses for FY 1987.
- 2. It is clear, concise and informative.
- 3. Good distinction between what did not work, what worked and what is mixed.

4. Worth pursuing further – NExpert system development with:

- a. Specifications for ways to improve its utility for RV analysis
- b. Find sources of support for resource library
- c. Video disk technology
- d. RV training models
- e. Hypnosis as tool.
- 5. Not worth pursuing:
 - a. Gross physical correlates to RV
 - b. Skeptical about the value of PAS and a continuing commitment to this task
 - c. Objective E, Task 1, RA marine algae
 - d. Objective E, Task 2, Hemolysis
 - e. All PK research
- 6. Unclear as to how to interpret the mixed results of Objective F, Task 1 which is very important.
- 7. Unclear how much reliance can be placed on the hunches, intuition and introspection of RV subjects. Staff seems to be overly impressed/sensitized to them. Problem is the low correlation between S's experience and the quality of

Approved For Release 2000/08/10 : CIA-RDP96-00787R000300100001-9 UNCLASSIFIED

UNCLASSIFIED

their RV. (See Objective F, Task 10 - for S's failure to relate +/-/0 days to his accuracy.)

- a. Relaxation
- b. Right hemisphere activation
- c. Rid mind of irrelevant noise
- d. Emotional "flushing" other?
- 9. Need to work further on Objective F, Task 7, mass screening, but do *not* support PAS use or neuropsych testing. Recommend we look for Ss higher: REMOTE ASSOCIATION (RAT TEST) imaginative ability, openness to new experience, field dependence, cognitive flexibility. More work suggest on forced choice format, computer "search" and no more work on Objective H, RA effect.

Recommendation: Yes

11-12-87

A-25

^{8.} Need to clarify mechanism(s) by which hypnosis debriefing enhances RV performance.

UNCLASSIFIED

APPENDIX B

PHYSIOLOGY CONFERENCE LETTERS (This Appendix is Unclassified)

Approved For Release 2000/08/10 : CIA-RDP96-00787R000300100001-9

UNCLASSIFIED

Los Alamos

Los Alamos National Laboratory Los Alamos, New Mexico 87545

August 4, 1987

Dr. Peter McNelis SRI International, G-206 333 Ravenswood Avenue Menlo Park, CA 94025

Dear Pete:

Thank you for inviting me to the Physiology Seminar. I really enjoyed myself and I found the project to be quite interesting. I'm impressed by the general quality and thoroughness of the research.

My suggestions for studying physiological correlates and indicators are as follows:

1. Conduct a remote classical conditioning paradigm (a la the Hungarian study that was mentioned, I don't know the reference). Set up a remote light or tone conditioned stimulus (CS) that is predictive of a subsequent shock unconditioned stimulus to the subject. Monitor EEG from scalp electrodes and record the evoked response to the remote CS. You may also want to record the GSR as well. If you find an effect, you have provided strong support for the "informational" hypothesis. Additionally, it would be quite interesting to subsequently monitor the effect using MEG. In this way, one could distinguish the physiological source of a remote conditioned response, as compared to the traditionally evoked conditioned response. Positive results from such a study would be of remarkable scientific interest.

2. It would be fairly straight forward to record motor evoked responses in the computer search paradigm. The digitization of brain activity could be triggered (in a pre-trigger mode) by the subject's press of the mouse (ie., record EMG and use it as a trigger). Single trial data could subsequently be sorted and averaged according to correct and incorrect responses. One would look for differences in the "readiness potential" (the broad negativity that precedes the motor response) that distinguish between the accuracy of the responses. I would predict an enhancement of the readiness potential in trials preceding a correct response.

Approved For Release 2000/08/10 : CtA2RDP96-00787R000300100001-9

UNCLASSIFIED

UNCLASSIFIED

3. In a similar vein, one could record the premotor activity in the computer based remote action paradigm. However, a difficulty I perceive here is that I'm not so sure a correct versus incorrect response is as well defined as in the computer search game. It is my impression that a positive outcome is determined on a statistical basis. However, there are responses that fall outside of the normal curve, and perhaps the brain activity preceding them is distinct from activity preceding the selection of a normal sequence of random bits.

4. Determining physiological correlates to RV phenomena will be more difficult because of the difficulty in timing the process. While one could attempt to record brain activity evoked by the cue "target", I'm less optimistic about this approach. There are simply too many unknown variables in the situation. As was stated in the meeting, it may be that a less time locked, more global physiological approach than evoked responses would be better. How would the cerebral blood flow (or PET) vary between a remote viewing , an actual viewing of a comparable visual stimuli, and a session where one simply imagines a comparable visual scene?

I would also push the "proof of principle" strategy and continue to forcefully demonstrate the existence of the phenomenon in the absence of known physical cues. I think a demonstration of the effect in a magnetically shielded room would be of value in that sense.

I hope this is of help. I would be more than willing to go into greater experimental detail if any of these ideas are of interest for your program.

٤

Once again, many thanks for the stimulating conference.

Sincerely.

Deborah Arthur

Approved For Release 20000810-CLASSFFED 87R000300100001-9

SPECTRA Research Institute 3700 Osuna Rd. NE, #503 Albuquerque, New Mexico 87109 (505) 344-1040

September 2, 1987

4

Dr. Peter J. McNelis c/o Ms. Cathy Flowers SRI International, G-206 333 Ravenswood Avenue Menlo Park, California 94025

Dear Peter,

I was glad to have the opportunity to speak briefly with you yesterday. As I mentioned, I am sorry for the delay in getting my comments to you. Things have been rather hectic since our meeting and time for quiet reflection hard to come by.

Starting premises

Making my premises explicit seems an appropriate way to begin, starting with an acceptance, at least implicitly implied as a basis for our symposium, of the proposition that there are real behavioral phenomena that correlate with observable events shielded from human senses, and the possibility that a second class of events are produced by humans without mechanical interaction (the notion of time, or the time correlation of these events, will be introduced later). Given this generalized beginning, the premises I wish to introduce are that neuronal activity in the brain determines behavior, that with physiological methods it is possible to look at macroscopic brain state phenomena, and that EEG/MEG techniques provide a window into objective information on brain states. (Other physiological correlates such as GSR and EMG may also yield useful quantitative information, but for now, let the burden of the discussion fall on the EEG). Additionally, it is assumed that pervasive parallel processing obscures (even at one locus) single pieces of information unless special techniques such as time-averaging are used.

If EEG techniques are used for establishing the existence of physiological correlates and ERP phenomena, close attention should be paid to the experimental design regarding placement of the electrodes, recording, and analysis techniques, presuming more than a crude indicator of an unusual event is desired. I am not so pessimistic as some researchers regarding the existence of some clues as to what the brain is doing. Accordingly, for example, I would not record the usual differential signal between active test electrodes, but rather take the differential between each test electrode and the reference electrode on that hemisphere. Note that by that last statement I am encouraging the researcher not to tie together the reference electrodes from opposite hemispheres. By using the two suggestions above, the chances are increased of observing any unique information that exists from within each hemisphere, and any information that may be in phase between two active test sites is not thrown away. At any rate, these and other questions may be useful

B-4

Approved For Release 2009/03/Col: ASSEE D0787R000300100001-9

UNCLASSIFIED

to examine as regards experimental design, including choice and application of data analysis techniques.

Training and screening

As regards experimental RV subjects, I feel a need to be convinced that there is no training effect possible with known adepts. At least with respect to quality of RV responses, I have been exposed to information claiming that enhanced quality of RV responses due to specific physiological training techniques was possible; don't know if the claim is true or not, but I find it conceivable that an induced change in brain state such that a higher percentage of the subject's time can be spent at his/her cortical tone rest frequency (read alpha frequency) under alert, rest conditions would contribute to improved performance. The brief question I raised at the symposium regarding this issue was not really answered or discussed due to the press of time.

On another tack, I believe I remember commentary at the symposium to the effect that to date no personality screening techniques were able to separate RV adepts from non-adepts. My follow-on question to this, given Ed's proposal of time-independence for RV phenomena, is whether PAS or some other test(s) might separate those adepts who are good at precognitive RV from those who are not? If there is a separation, this raises other questions that may impact the experimental design, how the ERP data is taken, and analysis.

ELF and the brain state panorama

Perhaps a physiological screening technique for adepts is possible based on their normal EEG "alpha" rest frequency. The suggestion is that there may be a useful correlation between rest frequency and RV ability (as there may be between EEG rest frequency and EM sensitivity), based in part on some of my other endeavors with which you are familiar. As I mentioned to you at one our breaks, some attention still needs to be paid to the tenability of an ELF hypothesis despite negative glib arguments to the contrary. The Schumann ELF resonances yield a continuous, uniform field operating in a transverse magnetic mode that does not attenuate as the inverse square of distance. It is at least coincidence that the brain is upset sensitive to H-component frequencies outside the first Schumann resonance frequency regime, and will try to decode ELF frequencies or modulations that look like the brain's own signaling system. Conventional shielded rooms should improve performance for remote viewers inside them, as the rooms will diminish EM noise with which the brain may have to contend, but the rooms do nothing to block ELF. RV performed in a specially shielded MEG room may be a tougher test but an H- component attenuation of 2000 at 10 Hz (such as the room at LANL) still may not block RV even on an ELF hypothesis. Further, an ELF hypothesis for RV can be envisioned that does not entail sending/receiving information with a human as its point source and thereby the usual inverse square problem (not to mention power generation and antenna length), but rather coding/decoding by the brain on/from an already continuously existing, uniform field ELF carrier containing information. In addition, known brain architecture reveals millions or tens of millions of potential simultaneous information processing channels rather than a single channel operating under Shannon bit information constraints appropriate to a single ELF input channel. With regard to timing, since we're

Approved For Release 2000/08/10 CLASSIFIED

UNCLASSIFIED

dealing with Maxwell's equations, I have no a priori difficulty contemplating advanced potential solutions as part of this information transmission possibility, thereby leading into the precognitive realm or what may be called advanced time (AT) solutions. In fact, the paper by Nelson, Jahn, and Dunne given to us by Ed at the end of the symposium has in it a time event density plot that looks suspiciously as though it might be gaussian if the number of events on an ordinate scale were plotted along the same time axis. The number of events appear to fall off sharply in either direction at about three days but there would still be a small finite probability at longer times in either direction. I suspect such a plot could afford some interesting discussion with respect to Maxwell's theory.

Neuro team member(s)

Some commentary was made regarding having a neurologist aboard as a team member. Most neurologists are trained intensively to look for signs of human pathology and may not be expert in the neurology of the normal, so one would want to be sure of their motivation and expertise as a team member oriented to look at human potential, and perhaps new neurological phenomena. In any case, it would be most desirable if a new person is added that besides the requisite background he/she be thoroughly fascinated with brain states and coding phenomena in the brain, for I think that it is from those issues that the break will come.

Miscellaneous comments on RV and PK

For RV at t = +0, 0, or -0 a known event either existed, exists now or will exist as arranged by some action. The issue is therefore access to an information "channel". If there is a possibility in PK that there is no human instituted action but rather an adept is proficient at picking out anomalies in real, past, or advanced time then we are also left with the issue of information "channel" access, as in RV. In both cases, the EEG experimental design could encompass multiple instances of time-locked events to produce ERP experiments, and time-averaging procedures to extract the signal from the background activities. From just an on-going EEG record of subjects in an experimental situation nothing of any critical significance should be expected to be extracted since the signal being looked for is totally masked by myriad other processing activities. Given a time-locked approach, analysis is suggested for times prior to time zero as well as subsequent to time zero, as will be remembered from my comments at the blackboard. To produce multiple instances of time-locked events of PK, I suggest something akin to the ping-pong ball normal distribution experiment. In this case, time-average those events to the right and left as independent groups, and in the ERP analyses look for significant differences etc.

As a point of curiosity, left-right reversal reported in RV may not be so peculiar after all, since no one is postulating the use of visual channel, and therefore there is no initial reversal as in the case of information from left and right visual fields to opposite cortices.

Approved For Release 20 (0/ps/CCL:AISSIPPE 00787R000300100001-9

Potential Spectra Research Institute participation

SPECTRA is willing and interested in participating in electrophysiological correlates research with SRI International, should that be appropriate. Two areas are suggested for consideration:

(1) Computer-controlled ERP remote RV experiments between different rooms with both subject and "outbound experimenter" instrumented. The experimental design is envisioned to be essentially the same approach as I outlined at the blackboard during our symposium.

(2) Remote hypnosis experiments between different rooms based on an information access model much as in RV. Instrument both participants and use protocol involving time-locked wake and sleep commands. Monitor wake and sleep EEG brain state onset and time course in subject. (At last, here is some macroscopic and quantitative EEG difference to which most electrophysiologists can agree).

<u>Finis</u>

Hope these few cryptic thoughts provide input for useful reflection. The comments and arguments are not polished nor fleshed out, as is evident. Even if they were, I suspect they are ripe for engendering some controversy and debate. Some or all of these avenues of thought might be useful to explore in greater detail with at least you and Ed.

Thanks again for inviting my participation in a most stimulating symposium. I thoroughly enjoyed all the conversation and points of view.

Best regards,

Richard H. Dickhaut

¢.

Approved For Release 2000/03/60-01-00787R000300100001-9

UNCLASSIFIED



Los Alamos National Laboratory Los Alamos, New Mexico 87545

August 5, 1987

Dr. Peter J. McNelis Cognitive Sciences Program Geoscience and Engineering Center SRI International 333 Ravenswood Ave. Menlo Park, CA 94025

Dear Peter:

I am responding to your request for possible ways we can help your program. I can see three ways immediately that may be useful to you.

As we discussed in Menlo Park, the magnetic shielded room could be of use for measuring the influence of very low frequency magnetic fields on subjects. We can do this in a variety of ways which could involve repeating of some of your standard RV experiments inside the room, repeating the EEG experiment you did inside the shielded room or looking at the influence of the room on some evoked response studies such as I will suggest below. Obviously such experiments will need to be done at Los Alamos or some other shielded room. (Actually, there is some sort of room at Stanford used for magnetotelluric studies but it is primarily a DC shielded room using iron instead of mu-metal).

A second category of experiments involves the use of evoked responses (ER) for measuring time locked responses. Again, many of these were discussed at the Menlo Park meeting. However, to summarize the discussions as I see them, I would like to make the following comments. The RV experiments could be timed locked to the prompt word or some other type of stimulus. These experiments should be first done with EEG to look for effects and then could be done with MEG to localize physiological features if the EEg results are positive. A more definitive experiment along these lines would be the light or auditory experiment using stimuli from other rooms and time locking the recording of ER's to stimuli presentation. The original stimuli should be local so that the ER's could be examined for their patterns for each subject and the subject would know what the stimuli were. Again these could be done first with EEG although the MEG setup is directly applicable. The EEG could be done at SRI, Los Alamos or another contractor. There are many variations of these experiments which could be examined if they are of interest. Again the effect of the shielded room would be interesting.

B-8

Approved For Release 2000 NCLASSPEED 787R000300100001-9

UNCLASSIFIED

The third category of experiments would be the presentation of multiple stimuli with the subject told to pick one out. As we discussed, the subject could press a button in anticipation of the correct stimuli or other procedures could be used. In any case, the experiment would be conducted in a pretrigger mode with data collected before and after each stimulus presentation to examine the ER's for early components. This and the previous experiments have the advantage of time locked signal averaging to improve signal-to-noise. They also have the advantage of allowing many control checks on the data as well as a wealth of existing data both from EEG and MEG. In addition, power spectrum can also be obtained simply be doing FFT's on the ER data if these are desired. Clearly these experiments would want to utilize some of your special subjects. This latter group of experiments would best be done at Los Alamos because we have all of the equipment and paradigms basically available now. This would also have the advantage that we would have the MEG available for localizing the sources of any effects we saw and the subjects would be used to the shielded room environment.

It also occurs to me that if any of the experiments involving the alpha or piezo gadgets work out, it would be desirable there also to monitor the brain for distinctive changes and perhaps establish physiological correlates.

I hope this is of some use to you. I really enjoyed the meeting in Menlo Park and it would be nice to have future correspondence with you. In any case I will be more than happy to assist you in any way possible. Should I have more thoughts on the subject I will communicate them with you. I hope to hear from you in the near future with your response to this letter.

Sincerely,

Edward R. Flynn Los Alamos National Laboratory Box 1663, MS D434 Los Alamos, NM 87545 Tel: (505) 667-4746

Approved For Release 2000/08/10 CIA-RDP96-00787R000300100001-9

B-9

٤

UNCLASSIFIED

MICHIGAN STATE UNIVERSITY

DEPARTMENT OF MEDICINE • ROOM B220 LIFE SCIENCES DEPARTMENT OFFICE (517) 353-6625 EAST LANSING • MICHIGAN • 48824-1317

30 July 1987

Dr. Edwin C. May Cognitive Sciences Program Geoscience and Engineering Center SRI International 333 Ravenswood Avenue Menlo Park, CA 94025

Dear Ed:

I'm writing to thank you and Peter and your colleagues for introducing me to a most interesting field and including me among a fascinating group of participants--and for your warm hospitality. I'm writing also to summarize my thoughts regarding the problems of the present state of development of your program and a few recommendations for future research.

First, some general comments:

- The "science" of the present efforts at SRI International is a welcome finding in a field overloaded with interesting anecdotes and poorly-designed experiments--and apparently some fraud. Your background as a well-trained broadly-experienced and accomplished physical scientist lends great credibility to the work. I liked your open, honest presentation style.
- It's an enormously difficulty field to study well and your interest in moving more deeply into the "basic science" aspects of the phenomena and observations is welcome. My intuition tells me that there won't be much found by physiological research studies the first time around--but the success record of my intuition isn't very good in fields I know little about. Yet, even if that turns out to be true, it should not disuade you from carrying out a 'series of carefully-designed and conducted studies using the best methodologies and technologies available. You may get interesting and perhaps useful results. You may get some leads that will direct future research efforts that will be successful. And/or you will bring into the field a corps of first-class scientists and graduate students who, over time, may or will come up with answer This last isn't a trivial outcome.
- The scientific quality of the investigators who collaborate with you in the basic science studies is very important, if not crucial. Especially in a field like yours, you need the kind of face-value creditability they will bring, so that their results will be unchallengeable. Getting them to become involved will probably be difficult and expensive and inconvenient for you, but will be worth the effort entailed.

Approved For Release 200008C1 CSSRP14600787R000300100001-9

UNCLASSIFIED

- I would like to suggest for your consideration two groups of extramural scientists, consultants.
 - Your present group, if properly constituted could serve as close advisors/collaborators with frequent visits and even participation in design, data assessment, etc.
 - Another subgroup of scientists might be impaneled to serve as arm-length, objective evaluators, critics and challengers. I've seen such a division of responsibility and expectations work well elsewhere.

Now, for some more specific suggestions:

- ° I liked Steve's general approach to the neurophysiological evaluation of RV (and perhaps RA's).
- ^o I doubt very much that there will be any value in studying biochemical or nonneurological physiological changes in humans, but it might be useful to ask the question of a group of sophisticated neurophysiologists working closely in the field of neurochemical--behavioral interactions.
- It would seem to be very important to develop a major effort to create animal models--small animals to start, but later a larger animal, such as monkeys. If successful, this would permit all sorts of useful short-term and long-term investigations.
- Despite the apparent (to me) failures of the past, I feel that a careful assessment of psychoactive drugs of various sorts would be a useful initiative. If one or more performance enhancers or blockers could be found, this could be extremely valuable.
- Although you've excluded children and bizarre-types (for want of a better term) from your study groups, I wonder if it might be useful to seek out from these groups and others all sorts of people who can document strong and consistent performance.
- I realize there have been some studies of primitive organizisms
 (algae) and even cells, but further studies at these levels of
 complexity might be productive. For example, a colleague of
 mine at Michigan State University in the Department of Pediatrics
 (Dr. James Trosko) is very successful in studying cell--cell
 communication. It would be useful to know if such systems could
 be perturbed.
- [°] I agree with you that a high priority ought to be assigned to the discovery of means to screen larger groups to uncover people with high performance capabilities.

Finally, it might be time or organize and carry out a two-four day "idea session", bringing together very creative scientists from a variety of fields who can be stimulated to elicit new and promising approaches to

Approved For Release 2000/08/10 : CLA RDR96 00787R000300100001-9

UNCLASSIFIED

address your problems. These sessions are difficult to pull off. Such groups must be brought together by one or two very well respected scientists who can recruit other top flight scientists from many fields. They must be introduced to the fields sufficiently, comprehensively, to give them a pretty good understanding of the issues. And, the discussions must be structured to prevent them from being unfocused and nonproductive. Kindling creativity and focusing it into certain directions using brilliant, independent scientists is an awesome challenge--but it is doable sometimes.

I enjoyed my trip. Good luck!

Regards,

Raymond H. Murray, M.D. Professor and Chairman Department of Medicine

RHM/lp

3

ł.