

ENDIAL NOFORN - SKEET CHANNELS ONLY

PROJECT SUN STEAK (U)

BEACON TRAINING SESSION

WARNING	NOTICE:	INTELLIGENCE	SOURCES	AND	METHODS	INVOLVED

DATE: 17 SEP 86

TARGET: 0172

SITE DOWSE: 4500 FT EWSW OF INDICATED DOINT

OUTBOUND TEAM: 1) PS

2) DIA VISITOR

INBOUND TEAM:

1) 079

2)

G5-12, Interviewer

2

MISSION EVALUATION:

SG1J

1. (C/NF/SK) PROTOCOLS:

b. At <u>0936</u> hours, the actual target, (sealed within an envelope) was provided to the OBT at which time they were permitted to depart the area enroute to the target. Their verbal tasking was as follows:

- (1) Do not unseal the envelope until you have moved out of the immediate viewing area of the unit.
- (2) Go directly to the target area and remain in the general area (by driving around the block if necessary) until exactly ______ hours.
- (3) At 1000 hours, position yourself at the target area and perform any actions normally associated with the functions of the target, e.g., bowl at a bowling alley, purchase refreshments at a snack bar, etc.

This document is made available through the declassification efforts and research of John Greenewald, Jr., creator of:

The Black Vault



The Black Vault is the largest online Freedom of Information Act (FOIA) document clearinghouse in the world. The research efforts here are responsible for the declassification of hundreds of thousands of pages released by the U.S. Government & Military.

Discover the Truth at: http://www.theblackvault.com

- (4) Remain on site for a minimum of fifteen minutes or longer but only if a longer period of time is required to finish a function of the building such as finishing a cup of coffee or similar purchase, etc.
 - (5) Following this fifteen minute mandatory visit to the site, return immediately to the unit area.
 - (6) After arriving in the unit area, the OBT is not to discuss the target or events that occurred at the site with anyone in the unit. When the IBT has finished the post-session phase of the mission (sketchess, summaries, etc.) the OBT and the IBT will proceed back to the target area, still without comments pertaining to the actual mission.
 - (7) At the target site, the OBT will retrace their movements at the target while being followed by the IBT. When the target (or specific items at the target) are recognized by the Remote Viewer, he/she will so state with a brief explanation or reference to the data collection phase, if necessary.
 - (8) Following this second visit, both the IBT and the OBT will return to the unit area at which time the OBT will be released and a general feedback session will be provided to the Remote Viewer.
 - c. The Interviewer will be responsible for collating the data obtained from the entire session, (session information, post-session interview and on site visit), and from the data an overall evaluation will be given pertaining to the success of this mission based upon the relevence of the material provided and later substantiated. The guidelines for this evaluation will be on a 0-7 point scale of target/data correspondence. This scale is as follow:
 - 7 = Excellent correspondence including good analytical detail (e.g.,
 - 6 = Good correspondence with good analytical information (e.g., naming the function), and with essentially no incorrect information.
 - 5 = Good correspondence with unambiguous unique matchable elements and little incorrect information.
 - 4 = Good correspondence with several machable elements, but some incorrect information.
 - 3 = Mixture of correct and incorrect elements, but enough of the former to indicate viewer has made contact with the site.
 - 2 = Some correct elements, but not sufficient to suggest results beyond chance expectation.
 - 1 = Little correspondence.
 - 0 = No correspondence.

In addition to the numeric scale of evaluation, the Interviewer may opt to provided other comments on the target/session correspondence as necessary in narrative form. All of this material is then provided to the Remote Viewer for future references and/or discussions with the Interviewer since the material in these reports will be used as the basis for additional skills training, if required.

Target Number: 0172

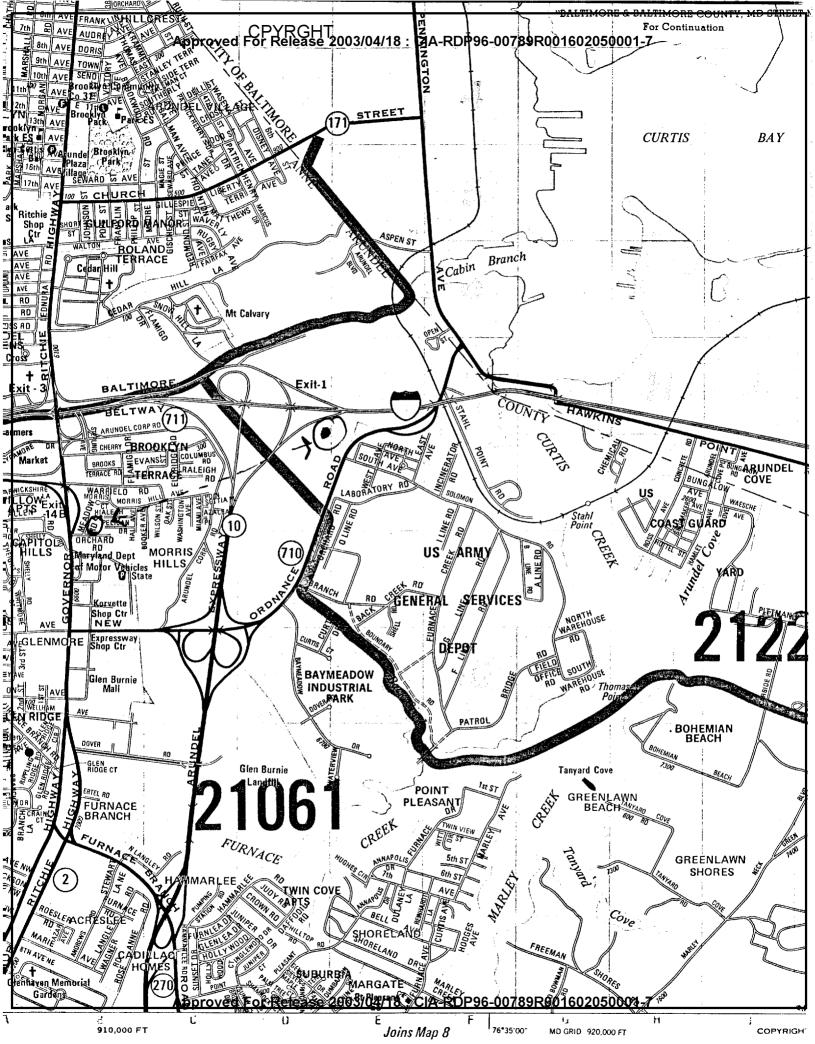
Target Description: Levitz Furniture Corporation located at 50 Orchard Rd.

Glen Burnie, MD. (See Map)

Instructions to Outbound Team:

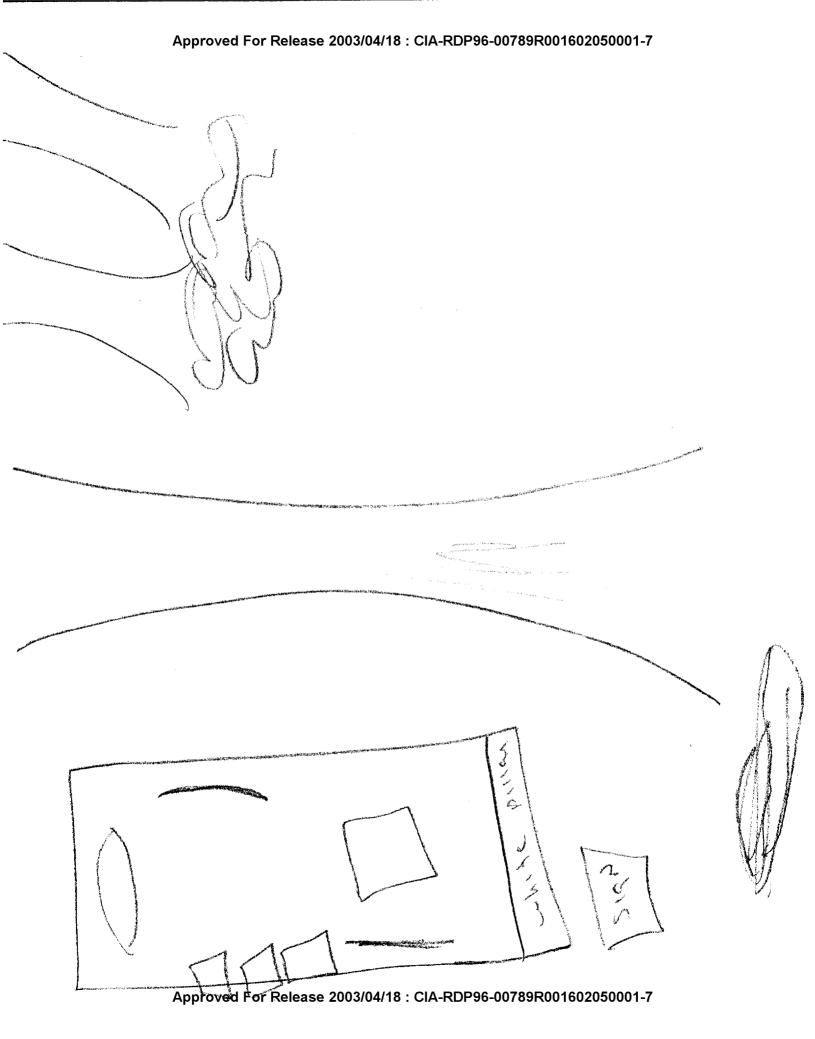
Arrive at the target at or immediately before the designated time. Levitz opens at 1000 kms. Enter the store and enjoy "shopping" for functione. "Be there" by becoming involved with the various sets. Remain in Levitz at least 15 minutes.


Cover Story: Nowe




Roar	saw a	leads of	on the	ground ground my head	
Bulle Sign- pere pare large	deng- pillar haying to coint en dia condour	es-le	couph be iting in diud.	esiness/ lines Structure	
woe t	a city	scarf,	wear for a company of the contract of the cont		


trees Dottom of trees
brown leaves)
brown lines
circle
U-shape
3
roap-lane cane to a point
Loater- little
Jest 1800
rep scarl wear of brown live

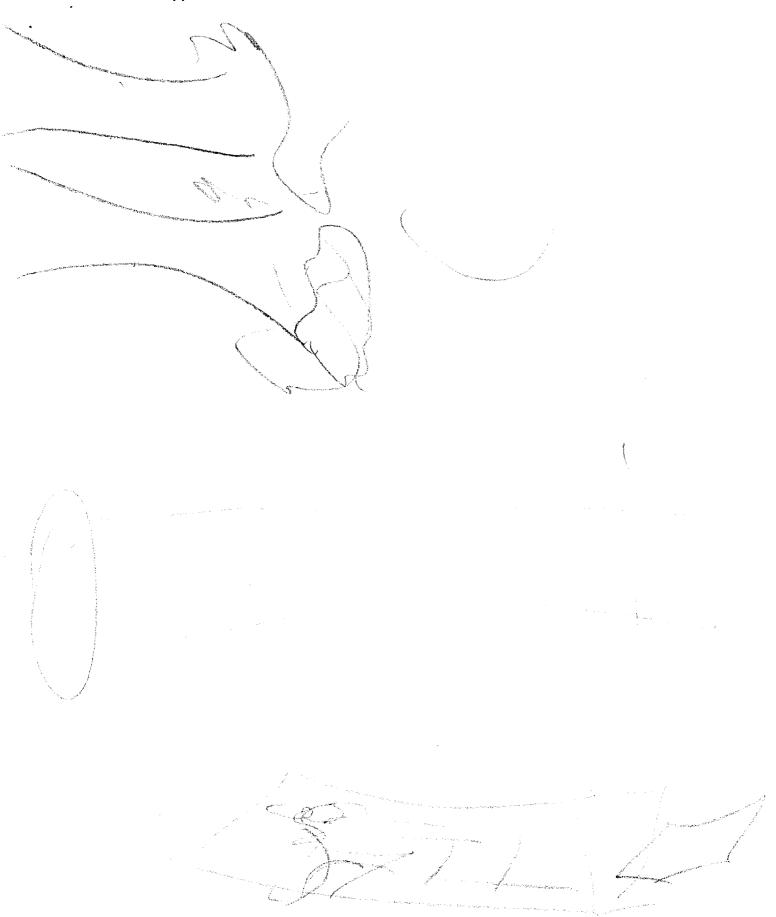






Approved For Release 2003/04/18 : CIA-RDP96-00789R001602050001-7





1

BEACON SECTION # 6

(079

17 SEP 86

BEGIN :

9:45

2. RADIATOR NOISE

I. NIG IN USE

(INdemencies)

Sanctuary: 9:49

3. PERsonal: none

4, (HC /FL-

Target: 1000

FRONTLOAD: COMPLETE RELAXATION/NOTIFICATION & SANCTUARY THECET

DESCRIBE THE area and act with Es at Paul's location"

* 1001 ... SEE woods , trees, brown leaves , "V "shaped

- B. Described The Thing you call "V" shaped

* Natural "V",

- CONTINUE

* BLACK lines, curve, a ring

- Ring Raw data

* A circle

- A continue

A Brown leaves, trees, water

Describe The water

* calm, blue, I see a criss-cross

The me about The criss-cross

A Dark,

Corn v Approved For Release 2003/04/18: CIA-RDP96-00789R001602050001-7

MA)

A CEMENT, hard substance, on the ground

- Aconulhes

* NOTE

- Pawl's Advitits

* Wacking

- I four the area. Take your time. water you anerdune

A Road, main highway, point at The end of the road

- Tell me about The point

A circle, red scarf, sticks

- STICKS, Raw Date

* Lines, staucture, Red brick,

- Stay with the structure.

A RED Brick, White pellar , long, big large, window

- Tell me about the pillar

& Long, white, next to structure, sign

- Fell me about The sign

A White black letters

-to What does me sign mean

* Business