ORCON/NOFORN

INSCOM

GRILL FLAME

PROJECT

SESSION REPORT

CLASSIFIED BY: Director, DIA

REVIEW ON: 31 Oct 99

EXTENDED BY: Director, DIA

REASON: 2-301-C (3) (6)

This document is made available through the declassification efforts and research of John Greenewald, Jr., creator of:

The Black Vault



The Black Vault is the largest online Freedom of Information Act (FOIA) document clearinghouse in the world. The research efforts here are responsible for the declassification of hundreds of thousands of pages released by the U.S. Government & Military.


Discover the Truth at: http://www.theblackvault.com

SG1A

SUMMARY ANALYSIS

REMOTE VIEWING (RV) SESSIONS C 65 AND C 66

1. (S) This report provides documentation of two remote viewing sessions conducted in compliance with a request from OACSI, DA. This office was requested to provide information concerning what was



- 2. (S) The viewer was unable to obtain his usual state of relaxed concentration during session C65 due to ambient room noise. During session C66, however, his concentration was improved as the ambient room noise decreased. The viewer expressed his confidence in his images. He was concerned, however, about fantasizing, as opposed to remote viewing, the target because of his knowledge of the target.
- 3. (S) The protocol used for these sessions is detailed in the document, GRILL FLAME Protocol, AMSAA Applied Remote Viewing Protocol (S), undated.
- 4. (S) Following are transcripts of the viewer's impressions during the remote viewing sessions. At TAB A are drawings made by the viewer reference his impressions of the target site. At TAB B are analytical comments. The NBRG is on file in TAB C of Session Report C54 and C55.

Approved For Release 2000/08/07 : CIA-R

TAB

TRANSCRIPT

REMOTE VIEWING (RV) SESSION C 65

#28 This will be a remote viewing session (edited for security).

PAUSE

It's time now to take a look at the area designated

by the geographic coordinance.

SG1A

This is an area that you know well. We are interested at this time in the interior of a large building in that area. Relax, concentrate and describe the target to me.

PAUSE

#10.5 Ahh.

PAUSE

#10.5 (Mumbling)

#10.5 Cold... Outside, I think.

PAUSE

#28 OK.

#10.5 It seems to have a...a long box...sticking out of the bottom right corner of it. And it seems to be connecting to another structure.

PAUSE

#28 Tell me about your position of observation.

#10.5 I think I'm up above and outside...of the, I think I am...the feeling I have is that I am looking at a big rectangular rock that has a much skinnier and a little smaller rectangular box from the top of it.

PAUSE

#10.5	The boxthe box I said that came out of the corner
	I would say has tracks of some kind on the top of it.
	That's funny, it's on the top of it.

PAUSE

#28	OK.
#40	OK.

#10.5 Sigh...

PAUSE

#10.5 I feel now that I am...uh...standing on some sort of a I think I'm on the other side now...(mumbling)... standing on an elevated dock that stretches the length of this structure and along where the dock or platform ...uh...uh...like comes up to the wall...I have a feeling of a number of recessed loading doors or something... big rectangles that are slightly recessed. I have a feeling that they roll up.

PAUSE

#28 Alright. Describe this structure. What's it made of?

PAUSE

#10.5 Um...It's a dull..um...like a dull brown or a dark tan, that I feel it's made of stone blocks. That's bigger than bricks.

PAUSE

north side on this platform. Seems to be a raised

+10	#28	What activity is going on in the area where you are?
	#10.5	I think I am still outsideI don't see any.
	#28	OK. Now, once again describe to me your position of observation.
	#10.5	I feel like I am on the(pause)like I'm on the

elevated area.

Approved For Release 2000/08/07 : CIA-RDP 10 11 1 2000 1 00090001-2

#28 Move now to the west end. Move now to the west end and describe it to me.

PAUSE

#10.5	Uhthat end I have the feeling that the dock end is before the end of the building came. UhI see
	auhnow I am standing on the corner I can see uha horizontal line around the bottom of the structurelike separating two different textures of materials and makes the cornergoes off right at the end I've got
	uh

- #28 Move away from the building slightly and look back at it.
 Now describe what you see.
- #10.5 Uh.it seems to be a network of frame-metal frame or something. It's seems to me it's centered at the end of the building outside. Seems to be something in it ... I want to say that it is a light or white in color and it seems to be a verticle structure like in a cage or in a wire frame...metal frame..and it seems sort of roundish-but I don't know.
- #28 Just relax and concentrate for a minute.

 Now describe your position of observation.
- #10.5 Slightly north of the west end away from the cornerout from the corner looking at the thing down on the end.
- #28 Alright. Move around now so that you are directly opposite the west end. So that you are west of this rather than being off in the corner and you are directly west of this. Move around slowly now and turn back-look at the square on-straight in front of you-the west end of the building and describe it to me.

PAUSE

+15 #28 And what is your perception?

PAUSE

To right of center a little dark rectangle-it doesn't seem to have a door or a cover--it seems that it is just an open end of a hallway that enters the building ..or penetrates it. Just like the mouth of a tunnel with nothing on it. Uh...I still say there is a jungle of conglomerate of all sorts of pipes and..seems like steam pipes all sorts of stuff on that end..it seems now to be disconnected from the side of the structure. By maybe 20 or 30 feet..uh..I have a feeling of a row of windows about half-way up a row of squares.

	#28	OK. Tell me once again about your position of observation.
·	#10.5	Uhit's a little bit down the south end of the west wall sort of standing in front of the but out fromthis rectangle there.
	#28	Alright. Describe the ground surface to me. Look straight down and describe the ground surface.
·	#10.5	Asphalt. The whole place isuhat least it's stripat least out surrounding. It's hard of some kind. It's not natural. Uh
	#28	OK. I want you to take an alternate perspective now to look at this. I want you to move away from the west end at about 45 degree angle, up in the air, about 500 feet. A 45 degree angle-away from the west end up about 500 feet and looking down at the area and describe the area to me.
	#10.5	Uh
		PAUSE
+20	#10.5	Uhside the area. It's a straight line—seems to be a straight (mumble) assorteduhassorted structures all around but I don't think anything across on the south side is as big as this place. There is a curbit's a curb. I wanted to say that before when you had me look down. There's a curb there right on that corner is somewhat of an open area. Then if I was in the open area and I looked to my left there appears to be this steammetal frame work thing that separated from that end of the structure And then there appears to be athree dark going further west in what would be the same latitude—there appears to be three dark things ==tubes—two in one—sort of at an L angle.
	#28	Now move back down. Move back down to the structure area and move inside the structure area. Move down inside the structure area.
	#10.5	And now I am on the street side. I have a feeling of

some sort of an entrance.

	#28	Go through the entrance.
		PAUSE
+25	#10.5	Double doors reception on the right it seems the guardit's an openit's an open observation place. Like an office with a counter, on the right wall of the hall. It is a hall.
	#28	Move down the hall.
	#10.5	The left wall seems blank the right wall seems blankthe left wall has auhgot asome stairs here or something. A small set
	#28	Move up the stairs.
	#10.5	Small set of stairs
	#28	Move up the stairs
	#10.5	At the topthere's a hall to the leftand there's a hall (pause) to the rightI don't feel that these halls go all the way. They make like a crossthat "T" on this leveland stops. I'll try the left. This is somethis is some 40 feet in or better to this intersection. Let me focus abit.
		PAUSE
	#10.5	Alright. Down left hallleft hall goes 25-30 feet. Seems to me on the right, as I go down that hall, there's a down staircase. The hall thoughI have the feeling that it opensit just opens out into a big bay area.
	#28	Describe this bay area.
	#10.5	It's up on aseems to be up on the level where I was outside of the windows. It isI see a strip of windows around theat the end of the hall I must step down again right down to like ground level. Like I've walked up a level or walked down and then I have to go back down a levelwhere the hall opens up. Uhuh around the far sideI see on the far side a boxes and things stacked high to just under the ceilingor just under the windows—the square lights are on the side.

SECRET

- #10.5 And what's hanging stuff from the ceiling...the lights hanging three and four poster lights hanging a long ways from the ceiling..it seems. Hoses and metal work .. rods and tubes..hoses hanging from the ceiling as in as in..as in..uh..OK..of..I just had a feeling of pushcarts and sheet metal, work benches, high noise.
- #28 Describe the size of this bay area
- #10.5 The bay is maybe..uh..150..uh..125 feet 150 feet by maybe..uh..70 feet wide. I think where I am looking at is the interior of the southwest corner. Because I've done a 180 from where I started.
- #28 OK.
- #10.5 Uh..It appears that there are large sheets of sheet metal out..uh..large sheets of sheet metal. No.. not large sheets of sheet metal..maybe there..it's not one big thing..now up at the roof looking and I have the feeling that this bay is ..there are long..tables that go the length wise in this bay and that there are about three or four lines of these tables and there are men working at positions on these tables which appear to be no more than just wooden waisthigh, five foot deep flat areas to work on but each line is connected so it is one large line of tables end to end.
- #28 What is down at these tables?
- #10.5 Uh...I see hands with air guns and drills..I see hands with sheet metal rivets, I see hands with funny black rubber hose with metal fittings on the ends--angular metal fittings. And, it's not mechanics. There's no grease..no oil. It's assembly..putting together things.
- #28 OK. Follow the object assembled when it reaches the end of the line.

PAUSE

#10.5 I have a..it's a funny looking object. I don't feel it's excessively large. It's teardrop shape. Seems to be tear-drop shape with a plain through it. A plain through it...and it appears one end is open. The up end is the thing.

Approved For Release 2000/08/07 : CIA-RDF 100090001-2

#10.5	The forward end of the thing. Like a nozzle.
#28	And what happens to it now?
	PAUSE
#10.5	UhI see it being guided through the water.
#28	Where is this water?
#10.5	I don't knowseeing it being drive through the water in the ocean.
#28	OK. Come back to the building nowcome back to the object what they are working on. Come back inside. I want to move to another area inside the building so I want you to concentrate on how this piece of object gets transported to another area in the building and follow it along. that area.
	PAUSE
#10.5	UhI see a guy wheelinguhit's not an elevator it's like a dumb waiter—it's not for people. It's in the west corner of the roomnorthwest corner of the room. He places it on a dumb waiter rackall I can seeall I can do isuh(PAUSE) is uh I don't know if it is the final finished product or just what these guys are doing. Their finished producttheir part of it. It seems to me that that's how they move itit seems to me they move it up a dumb waiter type thing. It seems to me it is going up.
#28	How do these men get into this room?
#10.5	The men.
#28	How did they get into the roominto this bay?
#10.5	They've been coming into it the way I did.
#28	Are there any other entrances or exits to this bay area than the stairway that you came down?
#10.5	Uhdumb waiteruhuhmaybe a door in theuh southeast corner of the room. I can't I feel the double doors but no windows or anythingjust an industrial double door.

Approved For Release 2000/08/07 : CIA-RDF 20013 R040100090001-2

			920.
	+25	#28	Go through the door and describe the other side.
		#10.5	UhI think I'm just out in the hallway again. a long skinny placebut I wanted to say that it wasuhsort of aa dispatch point or a reception point because I felt there was awhen I went through the doors there was aa feeling someone did business you knowlog type businesschecking off things one in and one out. When I first got in that long halllong room feeling I wanted to say itthere was a overhead what do you call itlike a overhead racka moving rack that stretched off down this hall withlike with pullies on itcarry heavy things.
		#28	OK. You follow it down and tell me where it goes.
		#10.5	PAUSE
		#10.5	Goes a long way. I can't tell if there are any other stops along itbut I have a feeling I am just at the north end of the building in a large storage bayor with a large open break along the side of the hall or whatever this isso that and a ramp leading up to it so that parts(mumbling)
			(TURNED TAPE OVER)
<i></i>		#28	How large was this area that you were in before? How large is it in proportion to the whole building?
		#10.5	I didn't feel that it was large at all compared to the building.
			PAUSE
		#10.5	UhI thought that I was just looking at one cornerone interior corner. Right down the end of the pulleyI feel like I am on the north side of the building and this is another large bay area but it's just (mumble) raw materials come and I got a big loading door.
	•	#28	OK. Why not try to focus your attention in one specific area now. Imagine in your mind a "X" placed from corner to corner of the building so that the intersection of the "X" is in the center of the entire building. Should position yourself in the exact center of this building and describe the surrounding area.

Approved For Release 2000/08/07 : CIA-RIC 15 00 7 8 8 7 00 1000 9000 1-2

PAUSE

#10.5	A basement maybe.
#28	What is it that makes you say that?
#10.5	I imagine that the "X" was 3 dimensional and where it crossed was of course a long point from roof to bottom and I sort of like zoomed down and I got this big feeling ofuha big curve thing like a boiler feeling. It is round and it was curved and it was very large and it was dark. I had the feeling it was black.
#28	Move up to the ceilings and look down at the area. Call your "X" across the ceiling so you can look down
#10.5	of the building?
#28	Yes.
	PAUSE
#10.5	Mumbling. get myshow backOK under Iuh first thing I see is a like a (mumbling)
#28	OK. Are you in the exact center of the building?
#10.5	Yeah. Icheck again (mumbling) try again Biguhahnow I don't knowI don't. Now I get the feeling I am in a big huge opener eventhough I just poped through the roof.
#28	Describe it to me?
#10.5	Felt like I waslooking down from the roof of this big hanger or something.
#28	Go ahead and describe to me what you see when you walked in.
#10.5	It's a long black thinggot an awful onemust be uhmust be ahanger must be 50-60 feet deep. I don't understand this thing at all. When Ithrough my impression was a big triangle with vains sticking out of it and Iuhthat was the first thing I saw and after that I realized where I was. but that was the very same I saw. It was a big black shape in sort of katicorner of this placelike it doesn't fit all the way across it so it just layed there at an angle across it.

SECRET

#10.5 I don't know. (sigh)

#28 Are you ready to draw now?

#10.5 Yeah. (sigh)

#10.5

PAUSE

#10.5 I don't remember half of it. (laugh) Long since forgotten it. Do you want to do the whole thing?

PAUSE

#10.5 This is what I was trying to describe.

#28 What's this your sketching?

This is the first thing I was trying....that's actually bigger. The first thing..when I was outside the building..OK..(pause) this is that thing I was trying to talk about. It's actually not in proportion though. I think it's a little bit ..it's like that. OK. That's what I was trying to.... (sigh) OK.. Out here.. (pause) .. (mumbling) .. Well, I don't know what you want. Let's see..go through the whole darn thing. This would be presumably..yes..that's north and that's southeast. This is east end. OK.. This is what I got here..OK..that and that but now here..(pause).. that's where the metal stuff is..now over here so.. way farther down..(pause)..OK..that's where..when you told me to back off..that's what I got..I've sorted added some things. I mean the doors..those..those where they ended up to be..but actually that..without the doors that's what I was seeing. What I think I did here was I started here and then went around to here. OK..and then I went around to here..all the way in.. OK.. These things over here on the left I think are smoke stacks or something. They look like smoke stacks. Uh..What I saw..I have no idea where to start. Some of those things can be used for verifiable stuff. where..west end. Somewhere in the foreground here is that open metal area I was talking about. The metal grating..something round that..open like metal frame work with something roundish in it. But that door .. which is not really a door, which I was telling you about is like over here. I saw it in the background OK..It's just like that.

SECRET

#28	Where is the asphalt?
#10.5	That waslikeright here. Because that's where I moved by then. OK. This is awhat do you want to call it
#28	Hall without door.
#10. 5	I'll call it. Looked just like an entrance hall. Down here is end of loading dock or end of one called loading dock. It's a raised area. And, what I did first is one to put line the windows across here. Alright. OK. For analytical purposes let me do the other outside. Now how am I going to do this?
	PAUSE
#10.5	There, that's what that side looks like. When I said that along this thing had big door. (mumbling) (asked for word spelling) sigh.OKalright. That's it, now for the inside. To draw this as I had it, OK, we would have the front of the building just inside the front the recessed front, doors, here's this window I was talking about.OK. The hallway goes on back
#28	This front of the building what's
#10.5	It's outside
#28	Is it just outside?
#10.5	About five stairs here, and the hallway goes that way, and I told you that I thought there were stairs herewhat goes on hereI don't know if the hall continues or if that's it. What did I tell youthis was 40 feet. Then, this thing has got downstairs again and it opens into this big-ass bay. OKLike that. This is a wall and this is a wall. I don't know wherethere might be something in here that I don't know about. But there is a wall along here.
#28	(Mumbling) go through the double doors did you find yourself down the hall?
#10.5	I didn't necessarilynobecause thenseeI don't knowI don't think it was that hall that I found

Approved For Release 2000/08/07 : CIA-RDP9 200090001-2

myself in. The reason is because then there was this overhead rack. So I might have been..like..in the hall I might have..actually when I went down the stairs I might have gone down the basement. And I was in the same hall but I might have been in under where I came in. In other words I might have gone down like this.

#28 But you didn't recognize it being the same hall.

#10.5 ...like a cork screw. No. It was definitely not the same hall. It had a whole bunch..it had a circular track hanging with periodically spaced stuff like big hooks you could hang something on it and come around-right. OK. This is door on south side. OK. Let me do the bay.

#28 Now this is the little bay.

#10.5 The little bay, yes. How am I going to do this in perspective. I'm not going to either bother doing this in perspective. (erasing)

PAUSE

#10.5 It's much taller than that. Much more high ceilened. (erasing) OK. Now..how do I describe this thing. Long work benches..OK..along this wall was a whole bunch of stacks like boxes and stuff. From the ceiling or uh..this way..OK..let me do this first. (pause) . . . There were about four of them. OK. Over here where the double door was. Then I went back through. What can I say..I had the feeling people are..whether they are there now or whether they were there whether I tuned in on them, but like then stand at these places and work and do various ... you know .. chores .. and throughout it all I felt..like I said..it's not grease work it's sheet metal work..stuff with clean parts.. assembling..assembling pressure hoses and vacuum hoses and that type of stuff. OK. 4-5 OK. Now in the .. the dumb waiter is here.. what I am calling a dumb waiter anyway. OK. I'll call that 6. Over here, the stairs that I came down OK. I had the feeling of .. what do you want to call it..carts that would be..carts..OK would be wheeled over here. What do you call it in Germany --pedernoster---like its in the I.G. FARBEN building. It's just a thing with an open front..it just goes around and round..you put something on it.. it takes it up.

#28	Like a conveyor?
#10.5	Yes, Like ayes.
	PAUSE
#10.5	I had feelings of other here are the tables That's a bad drawingI had a feeling of that kind of cart being used to hold the sheets of sheet metal big sheetslike you find at a lumber yard with a big back on one and alittle bump on the other one.
#28	On the next page draw me a picture of what this thing looked like that they put together.
#10.5	Yes. It was more rounded than that thoughthis is rounded. Dark inside. I said it had a vertical plain on it. Looks like that.
#28	How large is it?
#10.5	I didn't get a feeling for size. I got a feeling for a manageable size. It's hand sizeI mean it's 4 or 5 feetOK And I had the feeling this thing was towed in the water. When you asked me what was done with it (pause) alrightnow where to
#28	OK. Tell meuhkind of like a square or rectangle of the whole building and show me as much floor plan as you have of the buildingwhere this other bay was located in the whole building.
	PAUSE
#10.5	There's where the bay is.
#28	Alright. Now if you were to draw an "X" and put yourself in the center of the building, where would you show OKnow that point thenwhat did you see there?
#10.5	At that pointwhere are wethat is 7 this is 8. I had the feeling so this is 9this is rounded black.
#28	OK. This is what you saw? the very first thing that you saw.

Approved For Release 2000/08/07 : CIA-RD 00100090001-2

#10.5	The very first thing. I had the feeling I was in a big open area and this thing was like looking I was just looking at the top of this thing but then when I looked down
#28	You looked down this thing and you saw this
#10.5	Right. Massive
#28	OK. What would you say that it was? I don'tyou knowI can't tell from looking at your picture what you
#10.5	Wellthe tail of an airplane.
#28	OK. Like the tail of an airplane.
#10.5	Like the tail of an airplane. This big wedge sticking up in space with fins. with a fin on it. at least one. one plain or something like that on it.
#28	Explain to me what happened in your head, at this point.
#10.5	I felt like I saw this thing and I said like where am I because you had to send me back because then I had ended up in some office somewhere. I said well what is this.
#28	OK. But the first thing you ended up is you said you were down someplace and there was a big black cylinder
#10.5	Oh that. I'm sorry. I meant the top.
#28	That's fine. I just want to go back verballynow
#10.5	I skipped that.
#28	That's finelet's just go back verbally now. You went you went and you saw a big black cylinder thing that you thought might be a boiler tank or something
#10.5	being assembled.
#28	OKthenI said OK let's go to the top and you went to the top and you looked down and you saw this black object. Now this black objectdid you see it did you know whether you were looking at it from the side or from the top or where

#10.5	I knew I was looking at it from the side.
#28	OK. You were looking at it from
#10.5	Yes. Because I could see the rest of the building and the rest of the corners in perspective. behind it. I could see the building behind it. This is what I saw down in the basement. It was real dark and shadowyat least it felt that wayand this is really quiteI had the feeling I was really in quite a far place. So actually this would disappear way off up here.
#28	It was kinda dark
#10.5	Right. But I had the feeling I was looking at side half an archa gentle archbut big. I'd say 30 feetnoI would say 20 feet. Double layer boiler plate and it was curvedand I had the feeling it was in a sectiona piece of it it wasn't a whole thing it was a piece of itwas thereand it was two layersthat's the important thingit was an outer layer and an inner layer.
#28	And, what made you say basement?
#10.5	Thatthe reason I said basement is because when I was back here doing this little exercise I imagined that the squareyou knowI said
#28	I realize you have a verticle plane to move inmove in the center.
#10.5	Right.right. So what I was doing.I was zooming down to the bottom of that verticle plane.of that verticle spike.and that's when I came up with this.we'll call this 9 instead. I'll change this one to 10. Then you asked me.where I was.and I told you that I had imagined it was.that the cross was threewas actually 3 dimensional.right.and I was down there. So then I came back outside.I was going to start over again. That's when I en I think we'll have to check the tape.that's when I think I ended up in the office. I thought I was like up in an office just in under the roof. That didn't seem right. So I went back out again and then I came down to this thingwhich was like

	just inside the roof
#28	Which we'll call 10.
#10.5 #28	Which we'll call 10. And you were looking at it from the side.
#10.5	from the side
#28	OK. And then what happened?
#10.5	Just beneath. OK. We got 9 and 10 out of the way. Alright (mumbling) basement area just inside the roof. OK. Then I had this feeling of a really massive bay. OK. Just hughlike here's a guy that type of thing. And sitting lengthwise across this bay was this dark cylinder and I think that that was part of that
#28	You think the drawing
#10.5	I think that the drawing number 10 was part of the drawing number 11.
#28	Is the drawing in number 9 part of 11?
#10.5	Yes. I thinkheyI think it has something to do with 11. It may not be a part of this, but it is a part that is put into things like that.
#28	Alright. But, when you saw a number 9 you had no concept of number 11.
#10.5	No. This is also dark here.
#28	Sowhen you saw a number 9, but looked like a piece of a boiler plate to you, you had no concept of it being part of a greater hole likeyou know number 11.
#10.5	NO. I asked what the heck is this and that's when I found that it was a section and that it wasn't a total thing.
#28	Alright. So it is a section.

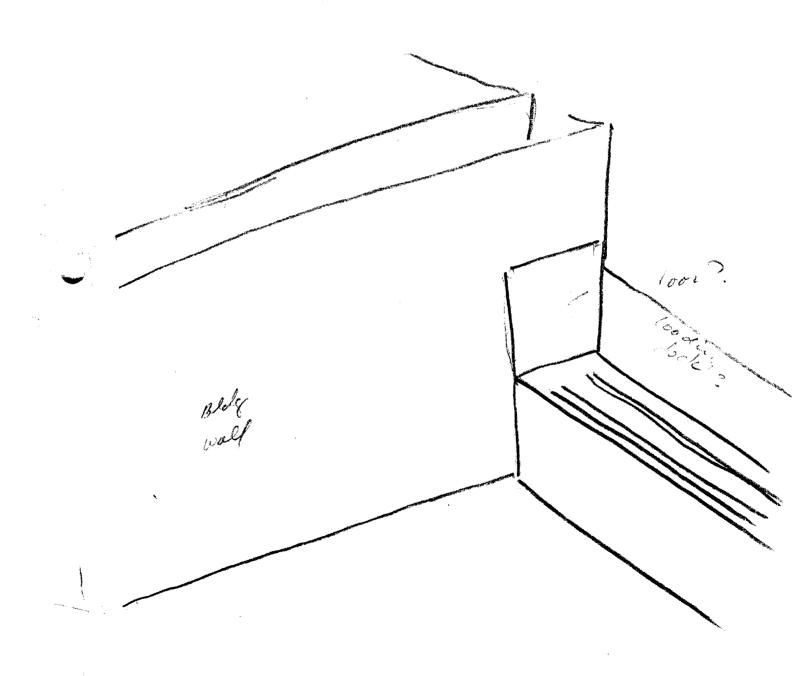
It's a section. I'll write section in there.

#10.5

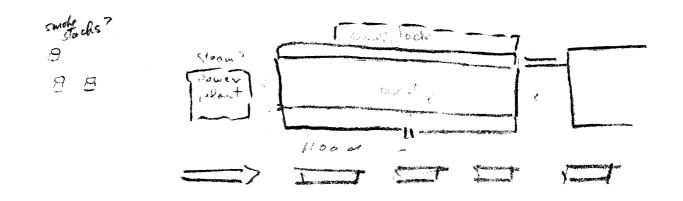
Approved For Release 2000/08/07 : CIA-RDPS: -007 12 R010 100090001-2

#28	OK. I have no further questions. Is there anything you want to add?
#10.5	I'm trying to think. Where else did I go? OK. Twelve will bejust real quick here. Twelve will be in the south east of the small bay I'll draw the doors open.
#28	This is when you went through the double doors that you saw.
#10.5	Right. This thing hangs although it is a heavy track. And there are

TAB

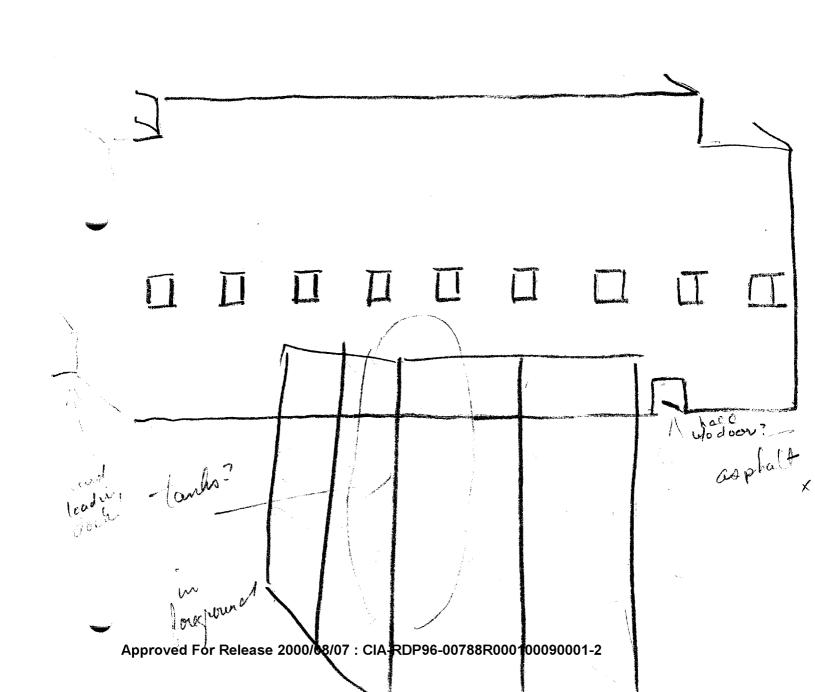


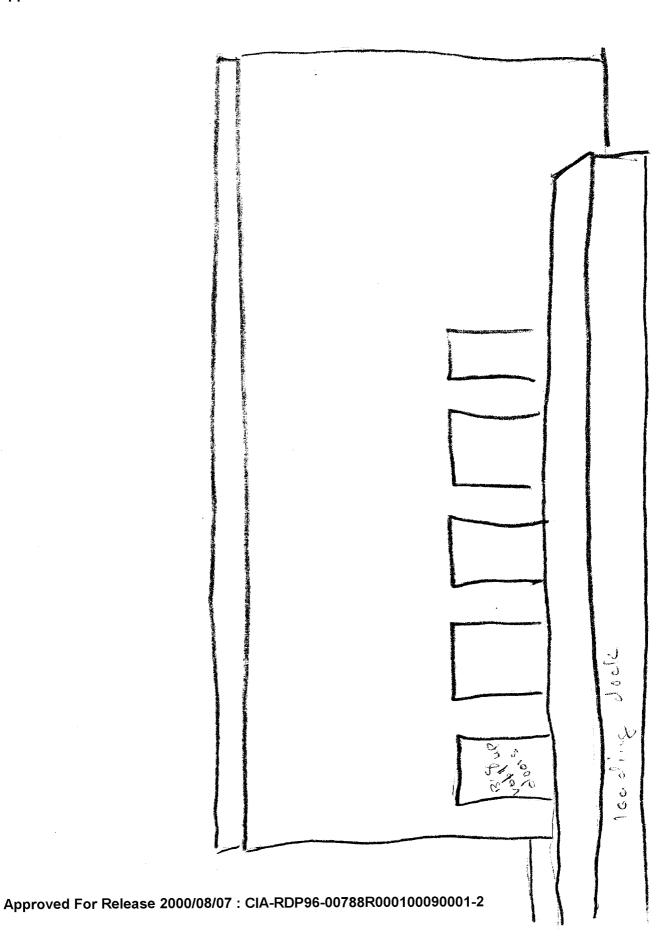
Approved For Release 2000/08/07 : CIA-RDP96-00788R000100090001-2





west end




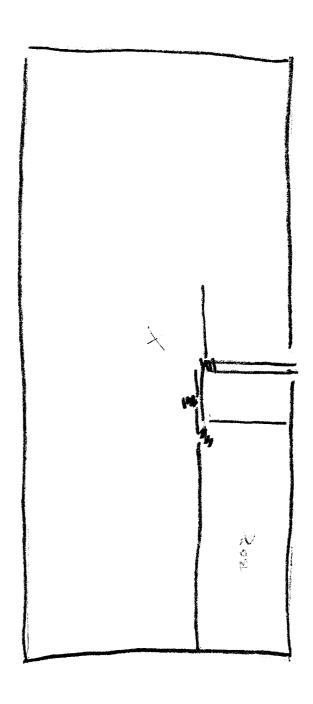



A MOUNT SIGN

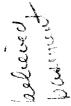


(3)











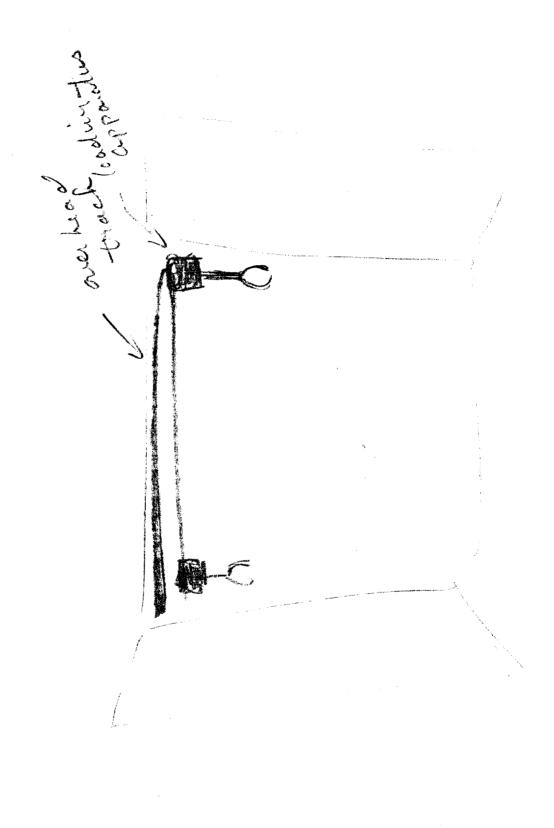













ST Comes & Sweets >1



Approved For Release 2000/08/07: CIA-RDP96-00788R000100090001-2

TAB

Approved For Release 2000/08/07: CIA-RDP96-00788R000100090001-2

TAB

Approved For Release 2000/08/07 : CIA-R **378**000100090001-2

TRANSCRIPT

REMOTE VIEWING (RV) SESSION C 66

#28 This will be a remote viewing session (edited for security).

PAUSE

It's time now to focus your attention on the building that we talked about this morning. Located near:

SG1A

Focus your attention on the area that you described as the basement in which you saw an object which you the distance below er. Elm described as a boiler plate. Focus your attention, initially, on that area and describe it to me.

PAUSE

two ah #10.5 a...2 and ½ hands from (not audible) to....from tip of space...plate itself is...(het aud?ble) 3/4 inch thickone thumb width. A section.....Now I am looking at.....uh.....uh.....uh......uh..... 12 4 (mumbling) 15 feet wide.....

#28 What is this section doing here?

PAUSE

#10.5 Seems to be leaning on one of its kind ..liked they are stacked...waiting.....

PAUSE

- Describe the area that you're in. #28
- #10.5 ...like a store room. More a place where things are kept..waiting...it's near...a..compared to other places it's like a... (mumbling...) ... 5 feet wide and ..a......

Approved For Release 2000/08/07 : CIA-RDP96-00 30-00-0090001-2

long and if all into the place

#28 How did they come to be in here?

#10.5 I'm thinking they're rolled in on heavy cars..flat beds

They seem to be (not audible) the length of this room
as though they came in on that line..like on a railroad tracks or something.

#28 How do we get them out of here?

#10.5 I would say...let me go to the other end of the room.

PAUSE

#10.5 ...(mumbling)...I have a feeling I'm in northeast corner of this place. Inside that ..now inside that big door. I'm looking at it from the inside..in the northeast corner and that is how this comes in and out. It's on heavy equipment as it comes in on some sort of delivery track ...like it's off loaded..you know.. or.brought in through that high door at the northeast corner. But the room seems bare other than that. I don't see a bunch of machinery or anything. I just see a bunch...not a bunch..I see a few of these big curve things. Let me focus a little bit.

PAUSE

#10.5 I can figure out how they get it in from the outside.

But, I can't see what they do with the ones that are on the inside. Where they take them or anything......

PAUSE

#28 Describe the ceiling of this room.

PAUSE

- #10.5 There isn't any ceiling.
- #28 Look further up and describe what you see.

- #10.5 I see a high ceiling.
- #28 Describe this to me.
 - twisses
- #10.5 Girters and tr...it looks like teardrops hanging down.
- #28 Good. Now float way, way up that high ceiling..right up against it and then look back down so you can see very clearly that room where you came from.

 And now tell me what you see.
- #10.5 It's a loading bay with a half wall..like a partition.
 On the other side of that wall
- #28 Go on..
- #10.5 ...is where that other bay is...or even a bigger bay...
 ...I don't know..it's what it is....I...a..drifted over
 the wall. I don't look over the wall..cause the wall
 doesn't go all the way up.
- #28 That's fine. Look up at the ceiling, look up at the ceiling now.
- #10.5 Heavy equipment. Yes.
- #28 What's it do?
- #10.5 ..Uh...tracks and..a..tracks and crossbars and...
 pullies and..a..it's for lifting and moving.
- #28 Alright. Now look down. Right underneath the things that lift and move. Describe what's down there.

PAUSE

#10.5 I am still right where I was..sort of half straggling over this wall..is about where this thing is..located now...uh..with my back to the outside wall on the right is a long narrow open roof bay with these things in it. Sort of in a line. On my left appears to be a much bigger bay. That bay seems to..now..be..room with a platform..elevator platform in places.. like a elevator platform.

- #28 What's in the center of the ring?
- #10.5 It's not a ring it's ..it's odd shaped..the platform like section of the platform...different areas of the room of the bay. It makes like a work bit.
- #28 And what do they work on?

PAUSE

#10.5 I don't know. It's impossible. I don't want to tie too much together.

... have this...it just doesn't fit.....

- #28 Is there anything there right now for them to work on?
- #10.5 ..Uh..let me get my focus..something bounced me out of it.

on the back is

- Alright. up to the wall. on the right of I feel will plut on the last is the bird. #10.5 on the left is the big bay....I..a..I don't know if there's anything in there or not. I sure would like to Hull put a submarine in there or something whale shaped. But at the same time I can see under these platforms as though there isn't anything there because ... to the right... to the vertical lines. (not audible) .. structures and several and the supports layers of them. But it's impossible..some sort of a
 - #28 Tell me about it.
- #10.5 I want to say that....these platforms that built up, nestled in amongst these platforms is a...sort...this hull of a boat whole of a rope and that there is work being done -bumps .on the outside like on the bunks that are outside... bumps, the outside bunks...like the ... what are they called ... bulses the tanks ... the ballast tanks.. those extra bolt is on the side..and, some place I can see throughsome places I don't..but it's pretty much all there..it's just that some places it ain't.
 - #28 How did this come to be in the building?
 - #10.5 I have no idea. That's what I'm talking about.

The thing sits hitty come

(mumbling) 4 I have no idea. #10.5 That's what I'm talking about.

PAUSE

#28 Why does it sit kitty-corner?

In order to fit #10.5 (mumbling) the bay, I quess. Seems like I go to one corner of the rectangle to the opposite corner of the rectangle. I have the feeling that.... I really don't know how it is in there..or if it's not there..what it is that's supposed to go in there.

PAUSE

- #28 Describe your position of observation.
- I'm still floating up about where you left me. #10.5 (16,6 what)
- OK. Move over on top of the Yring shape or the #28 scaffolding or the work platform. Move so you can see better the entire work area.

PAUSE

- Clear shot. I don't know how they get the thing out. #10.5 I don't have any idea. That thing is a good size.
- How far.... #28
- #10.5 Seems like it takes the whole bay up...
- #28 How far to the ceiling from where you're standing.
- #10.5 Uh...I just dropped down from the ceiling about 20 feet. or more..no not 20 feet...and I..uh..I like was..it was like I was behind that big triangle thing from before.. with the veins out of it ...and ..uh. I has looking at it..the angle was not level...and I could see the other side of the bay...on the other side of it. I was like sliding down this thing and tried to figure out how it got out..or got in.
- #28 Ask yourself where is outside? Let yourself be drawn in that direction. What do you perceive?

Approved For Release 2000/08/07 : CIA-PAP 28 200 8 R000100090001-2

PAUSE

#10.5	UhI don't(sigh)(pause)
#28	Which cardinal direction is that? Which cardinal direction
#10.5	North.
#28	would the opposite side be?
#10.5	North. I feel like I am looking north now.
#28	Which way would it move to go out?
#10.5	If has to To the .uh. go forward toward the north. the fir.uh. main thing . (mumbling) move, and many things dismantled and moved and those includedUh. uh. I see that.a. this thing whatever it is, is resting on aa. cradle that appears touh. shift.
#28	Which way?
#10.5	Which way?
#28	Which way does it appear to shift?
#10.5	It appears to shift to the vesselsuhleft.
#28	And then what happens?
#10.5	And then the vessel is returned to where it was to start with. I seeI see a shifting and a dropping a slidingit slides sideways. Now, how in the hell it gets out of there, I have no idea. I don't see any water. I don't see anyI don't see anything which

OK. That's fine. I would like to look at something

#28

else now.

13710V 1980

Hualget Note:

The primary unfuldata in Session C-66 wear living collated for the files. An error been detected in para five page seven. Ohe word town was found on the original tape to be below not boarded or wer shown in the let, This one word attend the starement so much that the entire text was compained attend the starement so much that the text was longered to the original tape. The result is that the text should be typed over mine

SG1A

SG1A

SG1A

SG1J

R000100090001-2 Approved For Release 2000/08/07: 0

PAUSE

#28 Move back up the ceiling and drift right along the ceiling...slowly..from east to west. Move from your position down length of the building to your west. Towards the west, down length of the building. Slowly drifting right up to the ceiling so you can see down below..see things in perspective below..quite clearly so that you aren't so close that you can't understand them, that you're far enough away so that you can see them.

> Moving now, this area you've been talking about..passing underneath you and you're now approaching another area. Describe it to me.

Alright...uh..I feel that at this end. this large bay.. Small and this loading bay on the .. in the corner (membling)..feel on the far end now. Though

(interruption...sirens)

..they're on the other end of the building..that there are several actual floors in that end..and..look.. Stuthering. MandConstruction is 3 rectangular bays. each bay is with with row war work. work. the "T" of the hall intersection comes here to this big bay. The other "T" goes to the one I talked about before. And the main hallway goes straight ahead. But it is at half level..there are still things down under like what would be in a basement level. That is still occupied and I could see that from the big bay in the bottom of the big bay like..goes into those places. In the middle of the big bay goes into these other places which may be ground level outside. That is something that is interesting. There's a height differentialthat's what it is!

#28 Go on.

> This big bay is boarded outside level. At least partially boarded the outside level because main hallway on the otherside on the bay was roughly equivalent to ground level but here I'm talking..... about.....I'm floating over something that's another 25 feet deeper. You see.

#28 Why is it deeper?

PAUSE

#10.5 Why? It needs the extra depth.

PAUSE

- #10.5 It's offset somehow. What I feel is that..from the feeling from the base floor there is nothing in between. But, if I go to the other end of the building from the ceiling to the basement floor, I go through two intermediate floors. You see.
- #28 Certainly.
- #10.5 So.....(pause)God! the whole thing is all screwed up.
- #28 OK. Let's take a break a minute. Relax, I have one other question I want to ask you. As soon as I turn the tape over.
- #10.5 What.

(tape turned over)

Q28 OK, now, before we, we draw here, I have a very different question to ask you about this area. Very different than the physical description of the area. what you see happening in there. Question involves nationalities at this location. What nationalities do you perceive or are involved in any way, shape or form, with this building and what's going on at this building?

PAUSE

- #10.5 Um.....(sneezed)..I am trying to go over other perceptions as well.
- #28 OK. We can pursue that question some other time.

 Let's go ahead and..a..and draw that which we have and
 we'll go back after that one particular question at
 another time. Perhaps we can explore some of the
 office area that this building holds.

Your concentration seems to be broken now so it is a good time to draw.

Approved For Release 2000/08/07 : 1700R000100090001-2


ADMINISTRATIVE NOTE: The narrative portion of this session wherein the viewer drew his impressions was recorded but has not been included in this transcript because it provided no additional information and is of little analytical value. A cassette tape of the entire session is stored at the INSCOM GRILL FLAME Project Office.

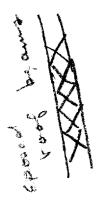
Approved For Release 2000/08/07: CIA-RDP96-00788R000100090001-2

TAB

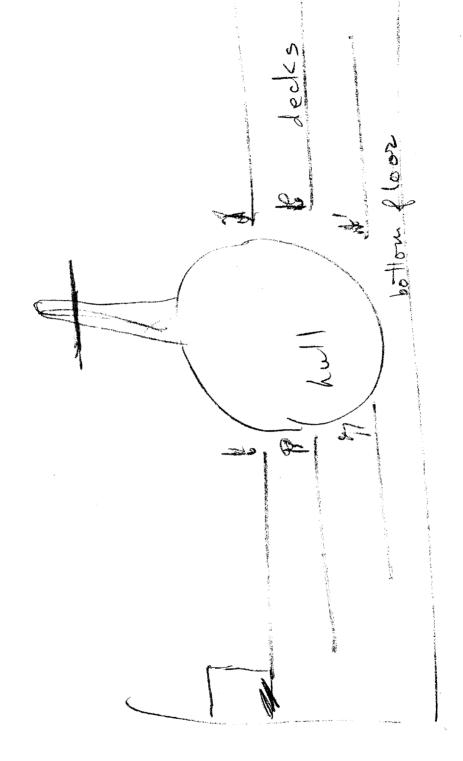
Approved For Release 2000/08/07 : CIA-RDP96-00788R000100090001-2 Sware portitions areas 3

Approved For Release 2000/08/07 : CIA-RDP96-00788R000100090001-2





Approved For Release 2000/08/07 : CIA-RDP96-00788R000100090001-2





PASEMENT

selin wall

