SG1A Approved For Release 2000/08/08 : CIA-RDP96-00788R001600120002-1

Next 2 Page(s) In Document Exempt

This document is made available through the declassification efforts and research of John Greenewald, Jr., creator of:



The Black Vault is the largest online Freedom of Information Act (FOIA) document clearinghouse in the world. The research efforts here are responsible for the declassification of hundreds of thousands of pages released by the U.S. Government & Military.

Discover the Truth at: http://www.theblackvault.com

Approved For Release 2000/08/08 CA-RDP96-00788R001600120002-1

INTERVIEW

66: This will be a CENTER LANE interview with source #01. The time is 0900 hours, 12 January 1983.

Focusing your attention now on 8 December 1982, at

SG1A

There is a building which is perceptible. Focus now and describe the area within which you know as the old section of the building on 8 December 1982.

- Ol: Someone sitting at a table..a bell shape and back against a bookcase.. long tables, some kind of ledgersbooks.
- 66: Do you recognize this area?
- Ol: Yes.
- 66: All right. I'm interested in the area in the old section, of large hard back folders.
- Ol: There's the folders.
- 66: Describe activity you now perceive.
- 01: ...feel they're folding out the sheets, sheets of paper folding out of the folders.
- 66: Describe your perspective as you watch this happen.
- Ol: Okay, just a minute.....I'm watching ah..someone taking information off of cards. They're writing on these sheets.
- 66: Describe the person doing this.
- 01: ..It's ah, appears to be a woman, middle aged, wearing a light gray coat, smock type coat...It's just a box in there, many cards in the box in some kind of sequential order...She's taking the cards out and writing numbers and letters on the sheets.
- 66: All right. Now concentrate, concentrate and focus, move and become one with this individual. Move and become one. Look down at this folded out sheet and describe it to me.
- 01: ...It's a hierarchy of data, something to do with tests or.. continuity on something.



CLASSIFIED BY: MSG,DAMI-ISH DIG: 051630ZJUL78 DECL: Origination Agency's Determination Required

NGT RELEASABLE TO FOREIGN NATIONALS

INC12

Approved For Release 2000/08/08 : CIA-RDP96-00788R001600120002-1

- 66: Describe the format.
- Ol: It's double columns and they're all..six digit numbers...just a minute.
- 66: I will wait.
- 01:They're like in ah..scalloped or tree designs. There's specific lengths or measures and tests..they branch,..keep getting a picture of spirals and splits with numbers.
- 66: Describe your position of observation.
- Ol: Looking straight down on the paper.
- 66: From this position, can you see the entire sheet?
- Ol: Yes, it's got three folds..Let me just..ah.....
- 66: Waiting.
- 01: Just a minute.
- 66: I will wait.
- Ol: ...There's two double columns in the left. It's in the edge of the left fold...Those are key numbers..And then there's a circle in the center of the..second fold on the third page. And it's a, it branches and spirals in numbers..that change, something to do with..some kind of measurement. But I don't know what kind.
- 66: All right. Now listen to my guidance. Listen to my guidance now as you look down upon this folded out page. Focus on the upper left quarter of the format. Focus, observe and remember. Now working around to the right, the upper right quadrant of the format. Look, observe and remember. Working around to the right and down, the lower right quadrant, look, observe and remember. And now moving on around the lower left quadrant, look, observe, remember. And now once again the whole thing, the whole folded out page, look, observe, remember.
- 66: Now before we move to another area of the building, is there anything else you'd like to tell me about this ledger and this lady's activity.
- Ol: Just a minute.
- 66: I will wait.
- 01:No, not right now.
- 66: All right. Remember the page you observed and you can draw it for me later.

2

CLUN

Approved For Release 2000/08/08 CM-FDP96-00788R001600120002-1

- Ol: Okay.
- 66: Now, relax and concentrate and free your mind of the perceptions you've had. Free your mind now and move to that area of the old section where you saw wall projections, where you saw people looking at wall projections. Move to that area now and describe the area to me.
- Ol: ...It's like ah, it's a machine that's projecting a...series of lines on the wall from some kind of another machine...It's a final projecting things you can't see with your eyes..only can see it when it's projected..slows things down so you can see them.
- 66: Describe this machine that does this.
- Ol: Large, box shaped..uses ah...shoots something in the end that bounces around inside. Some kind of measurement device..that ah..measures time, relationship of time to something. Time and ah, time and ah, I don't know, variances in energy.
- 66: All right. Focusing on this machine that does this. In your mind picture it in component parts. Functional modules that maybe fit together. Describe these pieces to me.
- Ol: ..There's the projector part that shoots a beam, that's one part. It's controlled beam. The elements of the beam can be changed, very, very narrow beam. It's the same component, is a ah..shield or a holder..that can be changed, that can be made up of different things. And the third part is a... a apparently some kind of holographic or spectrographic type of sensing device..that measures time rate or frequency or something. I just keep seeing a splatter of particles across ..a color spectrum. And then there's a projection part that shows..electronically on a projection what this is.
- 66: All right. You said before there were people that came and looked at this projection?
- 01: yes.
- 66: Have you got perception now.?
- Ol: Yes, I see projections is slowed down so they can recall it, like frame by frame and this black box machine, in parts, does this check or test very rapidly and then they a..the film of this is recalled by frame. And they look for..a unique a..variances in the patterns..differences in..a particles or something.
- 66: All right. Focus yourself now on this projection. Look at it with those in the room and describe it to me.



3

Approved For Release 2000/08/08 CIA-RDP96-00788R001600120002-1

PAUSE

- 01: Looks like a...
- 66: Be careful to describe exactly what you perceive and not (mumble).
- 01: --I know I---
- 66: I will wait.
- 01: ...It's foggy..
- 66: Go ahead.
- Ol: Cloud like projection, ah..very perceptive paths or lines all overlining one another, some curve, some..intersecting and branching out, some dwindling out to nothing. But some are brighter than others, as if they're being used where others aren't. It's all foggy or cloudy. Never the same set of patterns per frame. ...Like looking very deeply into the...machanics of a..some tiny atomic particle. It's always moving. ...I don't know...
- 66: Very good.
- 01: ...I don't know. Surprising technology, very high tech. ...It's like they're carving up atoms. Splattering them into a picture... ..Trying to map the mechanics of it or the a, a yea, what makes at the it work. All you can get is the reflection of the energy discharges, when they..when they break down, ...when they come apart.
- 66: All right. I have no further questions for you. But I would like to allow you a few mements to explore and comment on your own. Do this now.
- Ol: Trying to look for a reason, for doing this. Just a minute.

PAUSE

- 66: I will wait.
- Ol: They're apparently varying some type of beam projection and then trying to measure the...the resultant aberration or change in the.. the frequency of movement of a atom, I keep getting a picture of an atom with a revolving things, electrons, protons and whatnot. And I see it, it's frequency being altered and I see the things flying apart and they're measuring the, that point of breakdown or whatnot. And..the a..required energy in the beam that cause the aberration. That's all I get.
- 66: All right, fine. Very good.

4

erepri

Approved For Release 2000/08/08 CIA-RDP96-00788R001600120002-1

DRAWING EXPLANATION

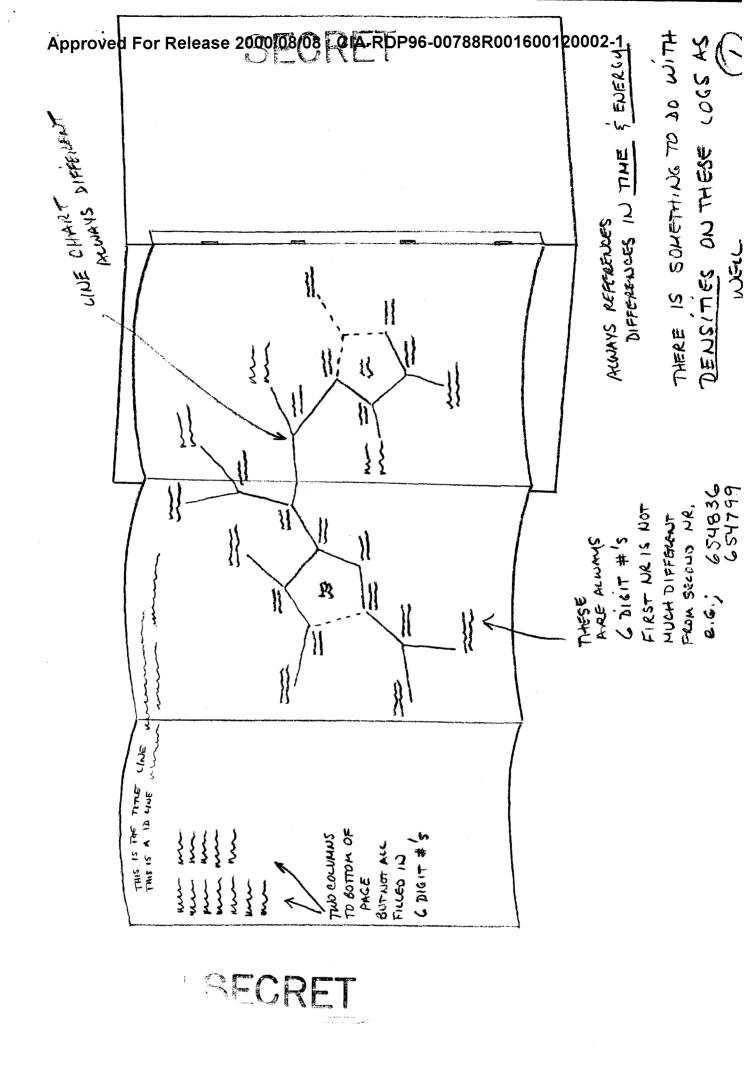
01:

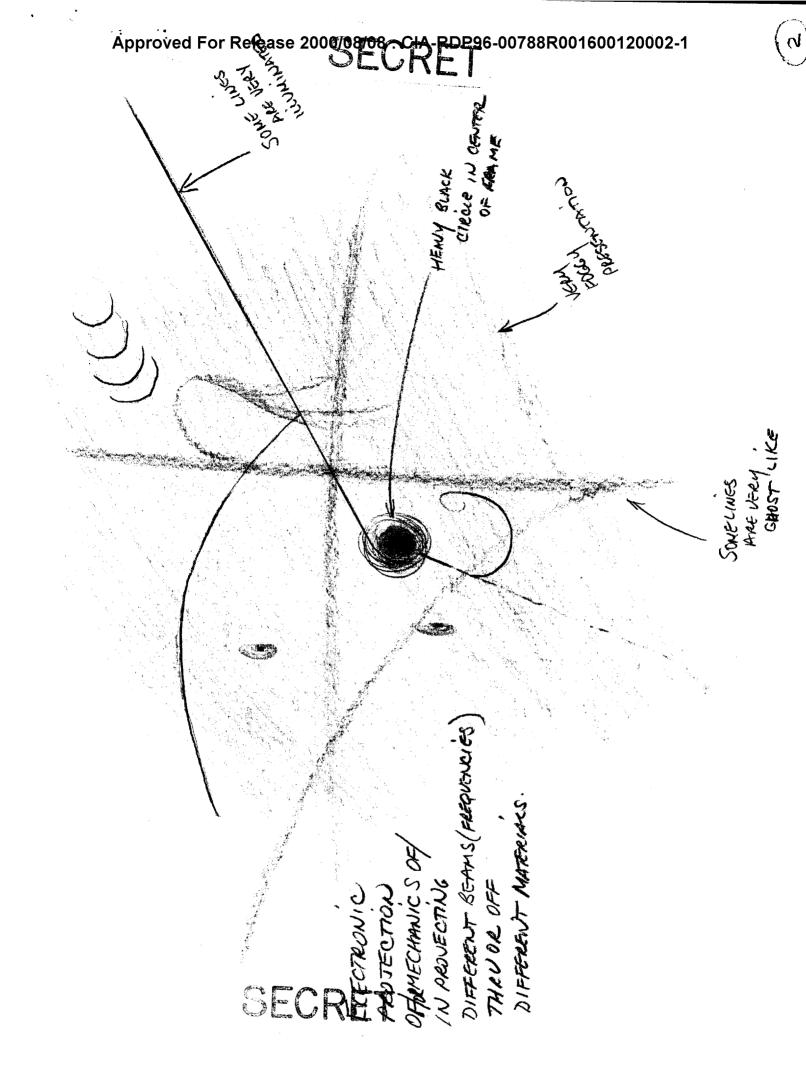
Page #1 is the foldout logger, folder. It's in three parts and I depicted what's two columns on the left hand side. And these columns run all the way to the bottom of the page, but they're not necessarily filled in all the way down. But they're filled in with 6 digit numbers. There's like a title line at the top that's very short. And then there's an ID line that's got four or five different spaces in it, underneath that. That's on the upper left hand side and it runs as far as it has to across the sheet. There's a very squared off blocked diagram with a lot of intersecting "Ys" and angles and some dotted lines. And what appears to always be five sided figures, when they do create a figure. And the line chart is always different from folder to folder. And at each intersection are stacked digits, of two lines of six digits each. And the first is always higher than second and the second is not too far off from the first number. But they are always different for each intersection. And this is connected in some way to the projections. I think the differences are reflecting time and energy differences. And it has something to do with densities or these logs reflect densities in some way. All these logs are kept from cards that are in some kind of order and delivered to these logging clerks or whatever, in a box and they're always in some kind of an order. And they're either keeping track of or annotating these log cards in a way that will cause them to be used for updating some-thing else. I'm talking around an axle here, and I'm not really sure I know what I mean. But the logs are connected to the cards and the cards are IBM size. They don't appear to be IBM cards, but they look like it. They're about the same size.

01:

Page #2 is a picture of what I percieve to be the presentation on the wall. And these presentations are still life, you know, they're not moving. They're given a frame at a time. They're always different. Some of the lines are very ghost like, as if they're after thoughts. And other lines are very illuminated and superimposed or underimposed over the ghostlike, or under the ghostlike images. And it's all like in a fog. And there seems always be a huge black dot, kind of fuzzy, that's right in the center of each of the frames. And I get the feeling like this is an electronic presentation of something, like the mechanics of something that's going on. It's captured in like a hundred frames and then you go back and look at each individual frame, because whatever happens is so rapid that you know it can't be looked at any other way. And it can't be seen with human eye, so it has to be done with machines. And that it has something to do with the projection of different beams or fequencies through different materials. And that's all.

66: Okay, fine.





Approved For Release 2000/08/08 : CIA-RDP96-00788R001600120002-1				
For use of this form, see FM 30-17(C				2
1. NAME OF SUBJECT OR TITLE OF INCIDENT			2. DATE SUBMITTED	
	SG1A		3. CONTROL SYMBOL OR FILE NUMBER	
	301A			SG1A
of lines on the wall fro which could not be seen down so they could be se narrow beam. It had a c holographic or spectrogr or frequency. Then ther display or projection fr all overlining one anoth Each separate projection felt as though he was lo atomic particle.	iew (CL-973/8210/01 room with hard-back view was an attempt ource stated substant contained foldout a s and entered this of ut sheets was a hier ts or continuity on of the sheet was a x digit numbers on t t had a very squared s" and angles and so re two six digit num ys higher than the st number. Each se differences in the re ces. All this had a heets) reflected der projections there was a some kind of other with the eye. In the en. The machine has hangeable shield or aphic type of sensing e was a part which a om this machine was er. Some lines or p or frame had a diff oking very deeply in following unsolicitation the activities descing the frequency of more the frequency of more aphic type of sensing of the section and the	, conducted 8 < folders and to have Sour htially as fo sheets of pap data on the f rarchy of dat something. title line a the left side d off blocked ome dotted li mbers, one ab second and th t of numbers numbers may h something to hsities. as a machine. The projection d a projector holder. The ng device whi electronicall cloud like w baths were br ferent set of nto the mecha ed comments r ribed above: en trying to vement of an CLASSIFIED BY DIG: 051630ZJ	December a room of wall ce further llows: er. Clerks extracted oldout sheets. a and had These sheets had nd an ID line. or fold. The diagram with nes. At each ove the other. e second was not were different for ave been reflecting do with densities that projected a ser. hings were projected things were slowed part that shot a ver third part was a ch measured time rate y displayed. The fith paths or lines ighter than others. patterns. Source nics of some tiny eference his opinion They were apparently measure the resultant atom. The frequency :MSG,DAMI-ISH	d ies ry e ,
			nation Required	
Lius .		out i onelis	(continued)	
5. TYPED NAME AND ORGANIZATION OF SPECIA	L AGENT	6. SIGNATURE OF SPE	CIAL AGENT	and an
	2.5 State and Andrew Press, and State and Andrew Press, and and an antipation of the state of			

FORM 1 APR 52 341

REPLACES WD AGO FORM 341, 1 JUN 47, WHICH MAY BE USED.

12 GPO: 1970 390-907/248

INC13

•

E Million Romania Millionaria

Approved For Release 2000/00/00/ AGENT REP For use of this form, see FM 30-17(C); AR 381-130; the proponent agency	CDP96-00788001600120002-1 ORT is the Office of the Assistant Chief of Staff for Latelligence.
NAME OF SUBJECT OR TITLE OF INCIDENT	2. DATE SUBMITTED
SG1A	3. CONTROL SYMBOL OR FILE NUMBER
0017	CL-987/8210/01
REPORT OF FINDINGS	
f an atom was being altered. They were measured the required energy in the beam that caused lso stated that the foldout sheets in the hard n some way to the projections.	d the aberration. Source
Attached hereto is E%HIBIT I, drawings pro reas described above.	ovided by Source concerning the
No further amplifying information was obta his interview.	ained from Source during
	,
TYPED NAME AND ORGANIZATION OF SPECIAL AGENT 6.	SIGNATURE OF SPECIAL AGENT
A Reven phonogenetic superconstant and a state of a sta	
A FORM 34 REPLACES WD AGO FORM 341, 1 JUN 47, WHICH MAY	86 USED. 🛱 GPD: 1870 390-907/248

Approved For Release 2000/08/08 : CIA-RDP96-00788R001600120002-1

176 C. 196 S. 198

EXHIBIT COVER SHEET

EXHIBIT I:

Drawings

SUBJECT:

SG1A

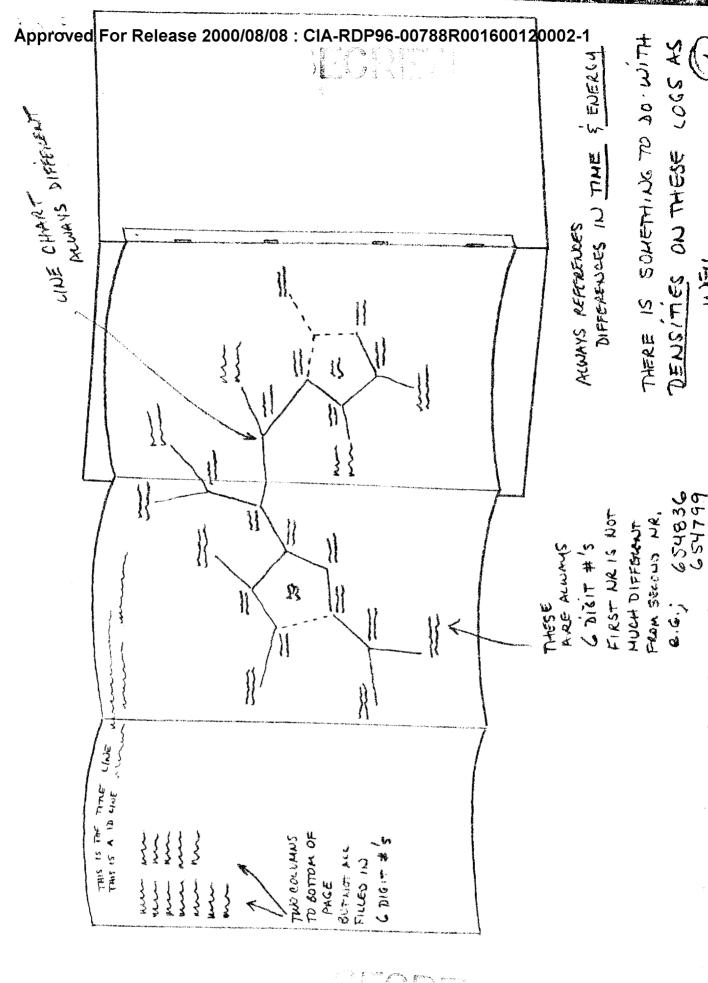
CONTROL NO .:

CL-987/8210/01



NON MALEADERE TO FOREIGN NATIONALS

Approved For Release 2000/08/08 : CIA-RDP96-00788R001600120002-1



SEC PF

