SG1A Approved For Release 2000/08/08 : CIA-RDP96-00788R001600140002-9

Next 2 Page(s) In Document Exempt

This document is made available through the declassification efforts and research of John Greenewald, Jr., creator of:



The Black Vault is the largest online Freedom of Information Act (FOIA) document clearinghouse in the world. The research efforts here are responsible for the declassification of hundreds of thousands of pages released by the U.S. Government & Military.

Discover the Truth at: http://www.theblackvault.com

INTERVIEW

66:

This will be a CENTER LANE interview with source #01. The date is 18 January 1983. The time is 0900 hours.

SG1A

¥* -

Focusing your attention on 8 December 1982, at

There is a building. Describe the room you know as white and clean, in the new section of the building. The time period of 8 December 1982 is perceptible.

- There's three black boxes along the wall, large $3\times3\times8'6''$. The other one has strands of something on like wire..goes #01: to a machine with lenses for focusing....looks at... wait a minute.....looks at things with this machine, small ..trying to see what it is that they're looking at.
- Is this the room you know as "white walls, white table, white lights"? 66:
- Yes, everything is white except the machines...I'm getting lost, *#*01: just a minute
- #66**:** I will wait.
- *#*01: Everything's lit up..
- #66**:** Describe the lights.
- Seeing patterns, sharp lines and ovals, all overlayed like.. pattern of metal crystals, blacks and grays..just a minute... *#*01: .. plastics, some made out of plastics, type of softness, liquid form...but it's metal top..being spun on a mold impression of chemistry, manipulation with chemistry...It's so confusing.
- **#66:** Describe the people in this white room.
- #01 All wearing..white pants and coat, all zipped together. Full covers on shoes are white. Cover on head is white.
- **#66:** Describe the activity of the people in the room.
- *#*01: Just a miniute.
- **#66:** I will wait.

SECRFT

INC12

Approved For Release 2000 00 00 CIRCOPS6-00788R001600140002-9

- #01: They're adding chemicals to a metalic base plastic substance. Then spinning it in some machine. Comes out like a wire or bead, cutting that and then looking at the crystals. Crystals are knobby, knobby looking like ping-pong balls, there are rounded edges and soft edges.
- #66: Before you talked about some lights in this room?
- #01: Patterns...Keep trying to see what they are. I go near them, I get confused. Feel like a ferris wheel of lights. Just a minute.
- #66: I will wait.
- #01: ...There's cones, tubes and cones of light within tubes and cones of light. Only some aren't , some are not quite visible. They come form a machine that weaves them like rope.
- #66: Focusing on the 8 December 1982, you previously talked about people holding sheets or somehting against light.
- #01: Squares sheets with patterns. They're made of the knobby crystals that are up there. Maybe 400 squares to sheet, transparent. There's a, one minute they're plastic and the next minute they're hard. They're seeds that things grow on, knobby crystals grow on. They're looking for perfect layering in crystals, perfect dense layering for some reason.
- #66: Okay. Remember now the people and the lights and th sheets and the equipment in the room, the activity and you can draw it for me. I'ts time now to move to another area within the new section of the building, holding your focus on 8 December 1982, move now to the area, the room of blueprints, which had many colors. Move to the room of the blueprints.
- #01: Naw, there are road maps. Like things that look like road maps, lines super imposed over lines. They're really projections.
- #66: Start by describing the room, the surrounding area around this room of blueprints.
- #01: Large square flat tables and sheets of...sheets of white plastic with lines super imposed on them, but they're, it's like a two dimensional presentation of a holographic section of something. It's a two dimensional picture of thousands of lines on top of thousands of lines.
- #66: Describe for me the colors and patterns you perceive.

2

Approved For Release 2000/08/08 CIA-RDP95-00788R001600140002-9

| #01: | One section is a man who isis looking into a machine and he's orthographically rotating the machine with a knob |
|------|-----------------------------------------------------------------------------------------------------------------|
| | and he's looking from numbers of directions and he's tracing |
| | with a red pen one of the lines out of the thousands of |
| | lines, he's tracing the line. He's making a black line red. |
| | Other people are tacing other lines in different colors, |
| | purple and yellow and using other machines. |

#66: Describe the patterns and dominent colors.

- #01: ..looks like, I can't, there's thousands of lines and boxes on top of thousands of lines and boxes. It's like looking down on top of a city, all different size buildings and then showing it in two dimension.
- #66: All right.

#01 They appear to overlap, but they don't.

#66: We have examined two areas now, and the area of blueprints with "many colors" and an area known as the room which was "white and clean". I have no other questions this morning about the new section of the building on 8 December 1982. But I would like to provide you with a few moments now to exlore and comment as you see fit. Do so now.

#01**:**

ι.

....Okay. These are small parts of a large department. Keep wanting to say that it's a metalic type.. of substance that they're working with, but it's,.... I keep wanting to say metalic, and then I want to say plastic. But it's something in between, something that's hard, crystaline, but soft to light. I don't know how to explain that. It's as if light atoms push it out of the way and depending on their frequency, it's, they could rearrange the crystaline structure, under the surface crystaline structure. It's all done with these computerized machines that emit this cones or tubes of light. That's all I got.

#66**:**

Okay, fine.

3

Approved For Release 200 40 C R EDF 96-00788R001600140002-9

DRAWING EXPLANATION

- #01: Okay this is the description of the drawings. Starting with the white room. It's a picture of the sheets being held up to some kind light source.
- #66: This is drawing #1?

ι.

. .

- #Ol: Yes this is drawing #1. sheets being held up to a light source of some kind, a cut away of what a section of the sheet looks like and a description of what that is.
- #01: Page 2 is, are what they're seeing through some kind of a microscope and it's the kinds of crystals and what happens when they're manipulated or tested.
- #01: Page #3 is this what I call a carrousel of light and it's like being inside this machine that's producing this light wave. And this is how I define what that machine is doing and I'm not exactly sure about this, you know from the inside out. In any event it's producing a projectile type beam which is what I cal a light pen.
- #01: Page #4 is how I depict the tip of this light pen and it changes frequency electronically, electro-optically it changes frequency, but it's manipulated electromechanically someway through a black box type device.
- #66: Now, what does this light pen do?
- #01: It, that's what they project through these sheets, through each of these different squares. And then they look at these squares to see what the light pen did and they very its frequency and the shape of its tip and all this kinds of stuff.
- #66: Okay.
- #01: Whatever they're doing with a black box with a pen.
- #01: Page #5 is the blueprint area. Page #5 shows a two dimensional view of what the blueprints look like, you know they never have square corners except they're thick plasitc sheets. I don't know if they're clear or opaque or what they are, or white, they appear to be white sheets and they're plastic. I depicted what the first plastic sheet looks like and the second plastic sheet looks like. And in both plasic sheets overlayed, one on top of the other and looked at from the side, what kind of three dimensional view that gives. This is hard to describe,

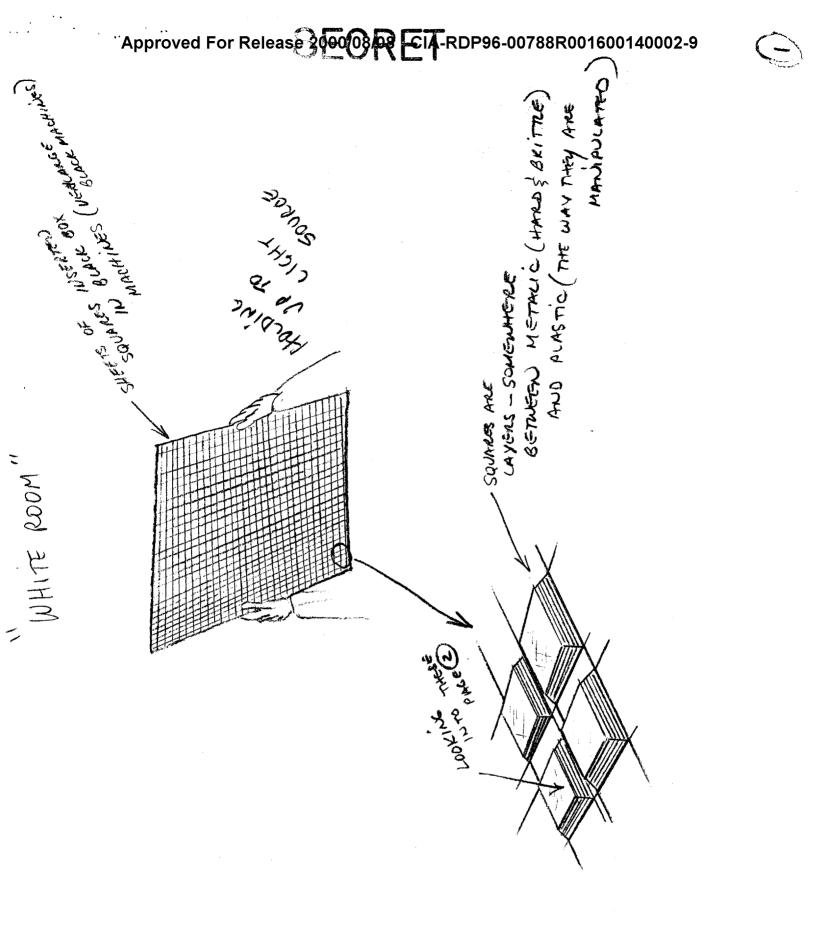
Approved For Release 200079 70 COR RDI 96-00788R001600140002-9

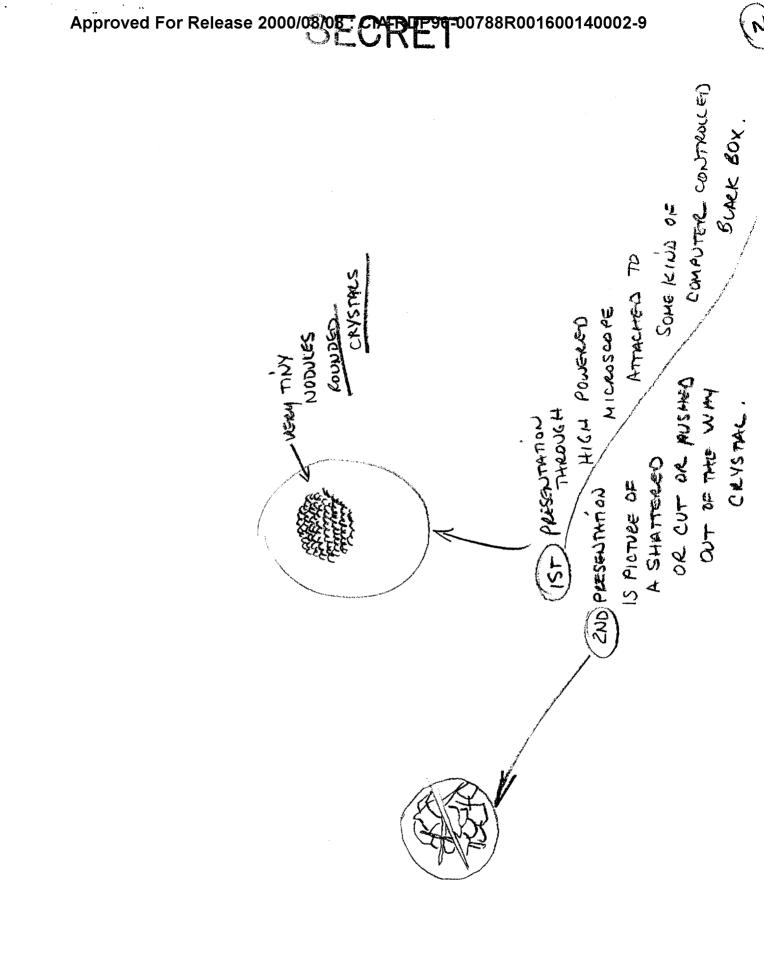
- #01: because when you look at it, you're presented with a two dimensional of three dimensional object. And to understand it, you have to get into it and then it becomes three dimensional and you can no longer display it two dimensionally.
- #01: Page #7 is an altered and a not altered pattern. It's like the whole pattern changes when light pen is used on it. And then they go back and they mark the alterations according to the kind of alteration it is. They look in the scope and they see what kind of alteration it is and they mark it with a different color to indicate the actual alteration and type of alteration it is.
- #66: So you're saying what is done in this blueprint room has something to do with?
- #01 Frequencies of light being controlled and emitted through test squares in sheets.
- #66: Back in the white room?


ς.

- #01: Yes. Don't confuse the sheets of test squares with the plastic sheets in the other room. The plastic sheets in the blueprint room are entirely differnt. Those are display type sheets, recording type sheets, or they're representative of the kinds of fracturing that's going on in the crystaline squares.
- #66: Okay. But they are, the rooms are connected. One is a record keeping of --
- #01: They're all part, so far these two rooms are all part of a single department but are different areas.
- #66: Anything else?
- #01: No, that's all. Yes, I have one other thing to add. This is really getting tough because;...Remote viewing the target area and seeing what the people see, you're presented with a two dimensional view of everything. And when you try to get into the two dimensional view to find out what it is, you are all of a sudden in a three dimensional presentation. In other words your're seeing all different directions at the same time. And that can't be presented in a two dimensional view. I don't know if that makes any sense, that's getting very complicated. That's all I have.
- #66: Okay.

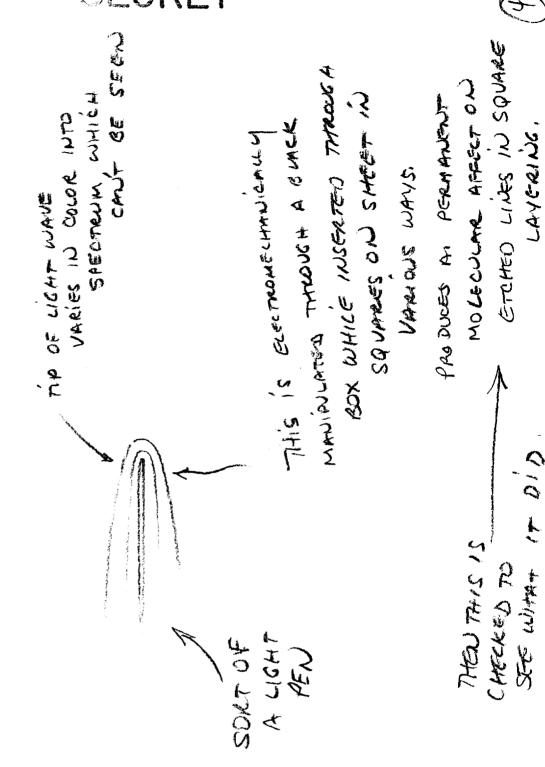
SECRET









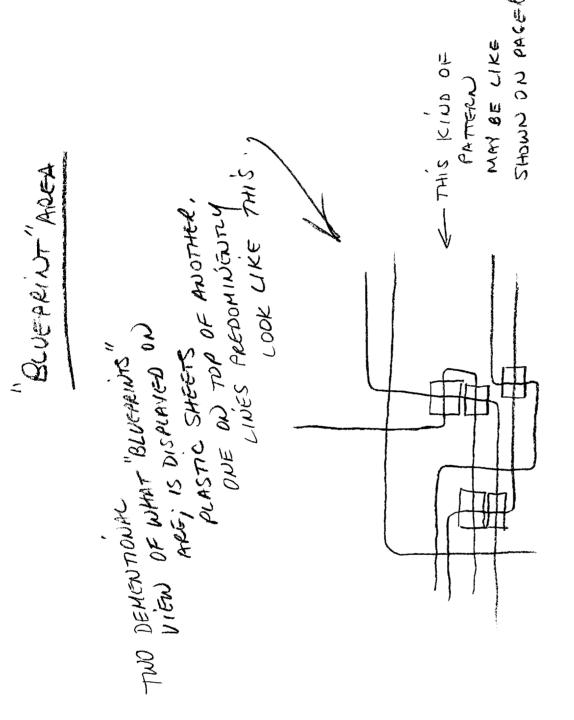




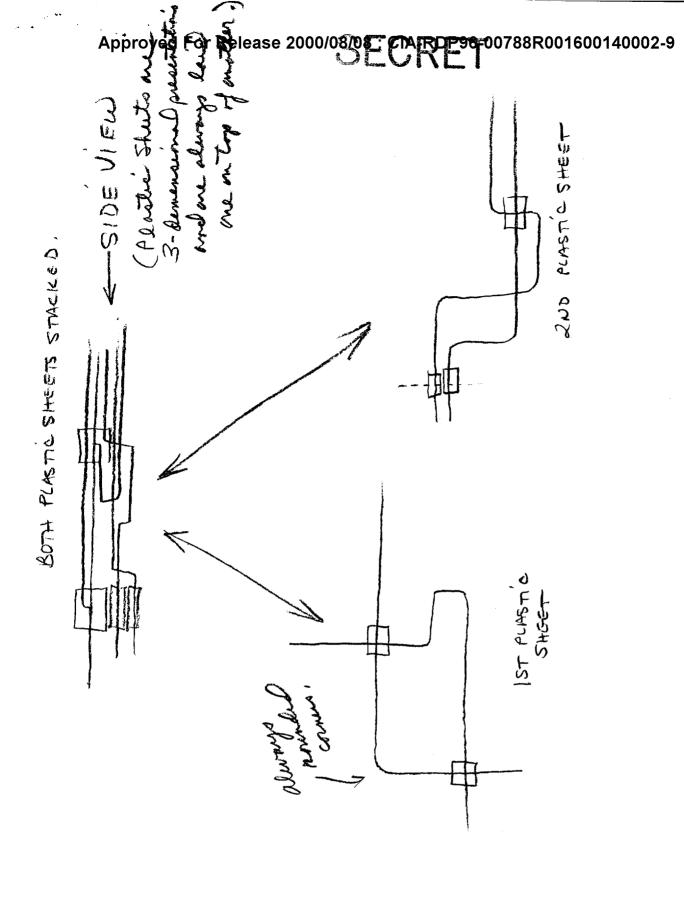
Approved For Release 2000/08/08 CA-RP96-00788R001600140002-9

(i

ţ

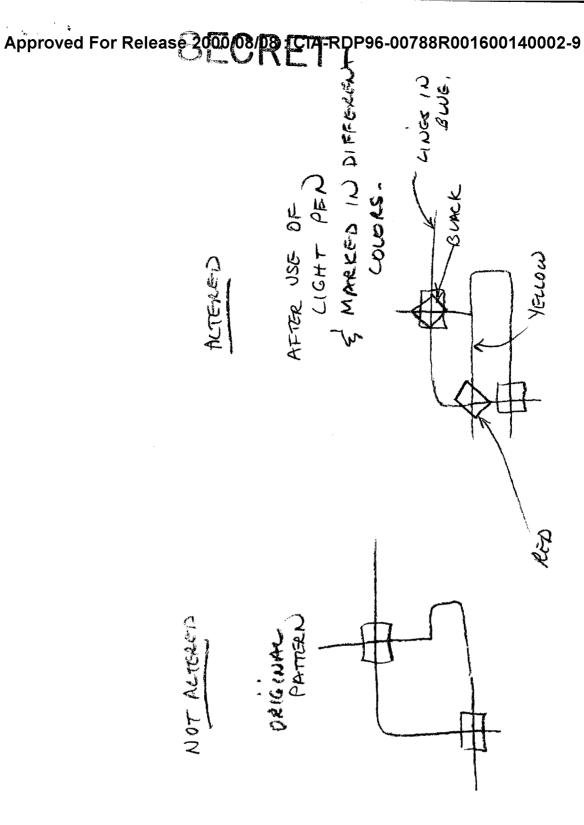


SECRET



Ì

BECRET





(7)

App/roved For Release 2000/08 - CA-FDF96-00788R001600140002-9

| AGENT REPORT | |
|-----------------------------------------------------------------------------------------|--------------------------------------------------|
| For use of this form, see FM 30-17(C); AR 381-130; the proponent agency is the Office o | t the Assistant Chief of Staff for Intelligence. |
| I NAME OF SUBJECT OR TITLE OF INCIDENT | 2. DATE SUBMIFTED |
| | |

3 CONTROL SYMBOL OR FILE NUMBER

CL-993/8210/01

SG1A

A ...

4. REPORT OF FINDINGS On 18 January 1983, Source CL-01 was interviewed concerning During a previous interview (CL-973/8210/01, conducted 8 December 1982) Source described two areas in the newer section of a building. One area was a room with bright white lights, white walls and white tables. The other area was a room with large "blueprints". This interview was an attempt to have Source further describe these areas. Source stated substantially as follows:

These two areas were part of a single department. The results from activities conducted in the "white room" area were recorded or displayed on layered plastic sheets (blueprints) in the room with large "blueprints". The layered plastic sheets displayed the results of tests which took place in the "white room" which may have included fracturing of crystals.

In the white room there were three large black boxes along a wall. These boxes measured approximately 3 feet wide, 3 feet deep, and 8 feet high. There were other "black boxes" and "machines" in this area for which Source provided no further description. One of the black boxes along the wall was description. One of the black boxes along the wall was connected to a machine in the room. This machine (not further identified) was used to look at small crystals. Personnel in the "white" room were wearing a zipped together white pants and coat suit which included white covers for both the head and shoes. These personnel added chemicals to a metalic base ' plastic substance. This substance was then spun in a machine (not further identified). This process resulted in a wire or bead which was then cut into samples. When the samples were cut, the crystals within the samples looked like "ping pong balls" with rounded and soft edges. The samples were then mounted in squares on sheets. These sheets may have had as many as 400 sample squares on each sheet. These sheets were then placed in a black box (not further identified) within the "white room" for testing. Inside this black box the sample sheets were bombarded with light from what Source called a light pen. A

WARNING NOTICE: SENSITIVE INTELLIGENCE SOURCES AND METHODS INVOLVED NOT RELEASABLE TO FOREIGN NATIONALS

CLASSIFIED BY: MSG, DAMI-ISH DTG: 051630Z JUL 78 DECL: Originating Agency's Determination Required

(Continued)

SECRET

3 TYPED NAME AND ORGANIZATION OF SPECIAL AGENT

& SIGNATURE OF SPECIAL AGENT

DA FORM 341 REPLACES NO AGO FORM 341, 1 JUN 47, WHICH MAY BE USED

INC13 1970 300-907/240

Approved For Release 2000/08/08. ELARDE 00788R001600140002-9

AGENT REPORT

For use of this form, see FM 30-17(C); AR 381-130; the proponent agency is the Office of the Assistant Chief of Staff for Intelligence.
2 DATE SUBJECT OR TITLE OF INCIDENT
2 DATE SUBJECT

3 CONTROL SYMBOL OR FILE NUMBER

CL-993/8210/01

4. REPORT OF FINDINGS

separate machine (not further identified) produced a light wave, a projectile type beam which Source labled a light pen. This light was then manipulated electromechanically through a black box type device (not further identified). This "light pen" produced light of varied frequencies and intensities. Source was unsure as to whether the light was used to affect the samples or simply to illuminate them for observation. In either case, personnel in the area were concerned with the crystaline structures within the sample squares on the sheets. They seemed to be looking for perfect layering in the crystals, perfect dense layering.

Source was unable to provide an adequate description of the samples. They seemed to him to be both hard and brittle like metal, yet plastic-like in the way that they could be manipulated. At one point Source stated, "I keep wanting to say metalic, and then I want to say plastic. But it's something inbetween, something that's hard, crystaline, but soft to light. It's as if light...depending on the frequency... could rearrange the crystaline structure."

Source described the "blueprint room" as having large square flat tables. In this area personnel traced lines on large plastic sheets with machines (not further identified). Many lines of different colors, black, red, purple and yellow, were traced on plastic sheets. Many plastic sheets were then stacked to form a holographic presentation. Personnel orthographically rotated the tracings so as to observe the holographic presentation from different angles. Source compared the plastic sheets to "road maps" with lines superimposed over lines. Source stated that the sheets were marked with different colors which indicated alterations and type of alteration which occurred in the crystaline squares testing in the area known as the "white room".

No further amplifying information concerning SUBJECT was obtained from Source during this interview.

Attached hereto is EXHIBIT I, drawings provided by Source concerning the areas described above.

SECRET

(Continued)

S. TYPED NAME AND ORGANIZATION OF SPECIAL AGENT 6. SIGNATURE OF SPECIAL AGENT

DA FORM 341 REPLACES WD AGO FORM 341, 1 JUN 47, WHICH MAY BE USED

1 GPO: 1970 390-907/248

SG1A

4

~

SG1A

 $\sim h$

A. REPORT OF FINDINGS

61864

. -

Approved For Release 2000/080 CARDE96-00788R001600140002-9

| | REPORT | | |
|--------------------------------------------------------------------|--------------------------|------------------|-----------------------------------------------------------------------------------------------------------------|
| For use of this form, see FM 30-17(C). AR 381-130: the proponent a | ymney is the Office of s | | |
| 1 NAME OF SUBJECT OR TITLE OF INCIDENT | | 2 DATE SUBMITTED | n in stadio da mila - o conservatione state de anticipante de la conservation de la conservation de la conserva |

3 CONTROL SYMBOL OR FILE NUMBER

CL-993/8210/01

AGENT'S NOTES: In reference to the activities of the "white room", Source was unsure as to whether or not all this activity actually occurred in singular "white room". His descriptions may represent ideas, concepts or types of activity which center around the "white room", not actually occur within the "white room". The "machines" and "black box" devices described may be near or in the area of the "white room" rather than inside the "white room".

After completing the interview Source reviewed his descriptions. He felt that his descriptions may lead the sponsor to think that personnel in the target building were testing sheets of crystals with a light pen. It may well be that it was the light pen that was being tested and not the crystals.

SECRET

S TYPED NAME AND ORGANIZATION OF SPECIAL AGENT

DA MAN 341

6. SIGNATURE OF SPECIAL AGENT

REPLACES WE ALLO FORM 341, 1 JUN 47, WHICH MAY BE USED

🖞 GPOI 1970 390-907/248

EXHIBIT COVER SHEET

EXHIBIT I:

Drawings

SUBJECT:

SG1A

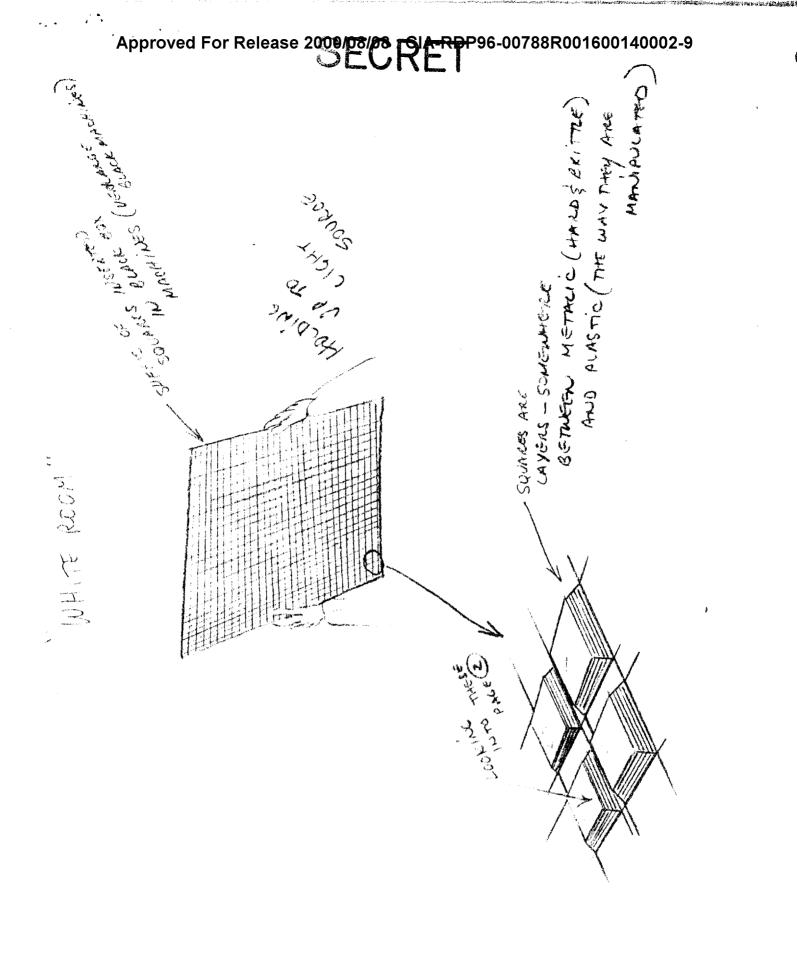
ъ.њ.

. م


CONTROL NO.: CL-993/8210/01




新聞設設的。新聞的基本的好的。 現代,2015年1月,1月1日 初前日本的上記1月1日(1月)







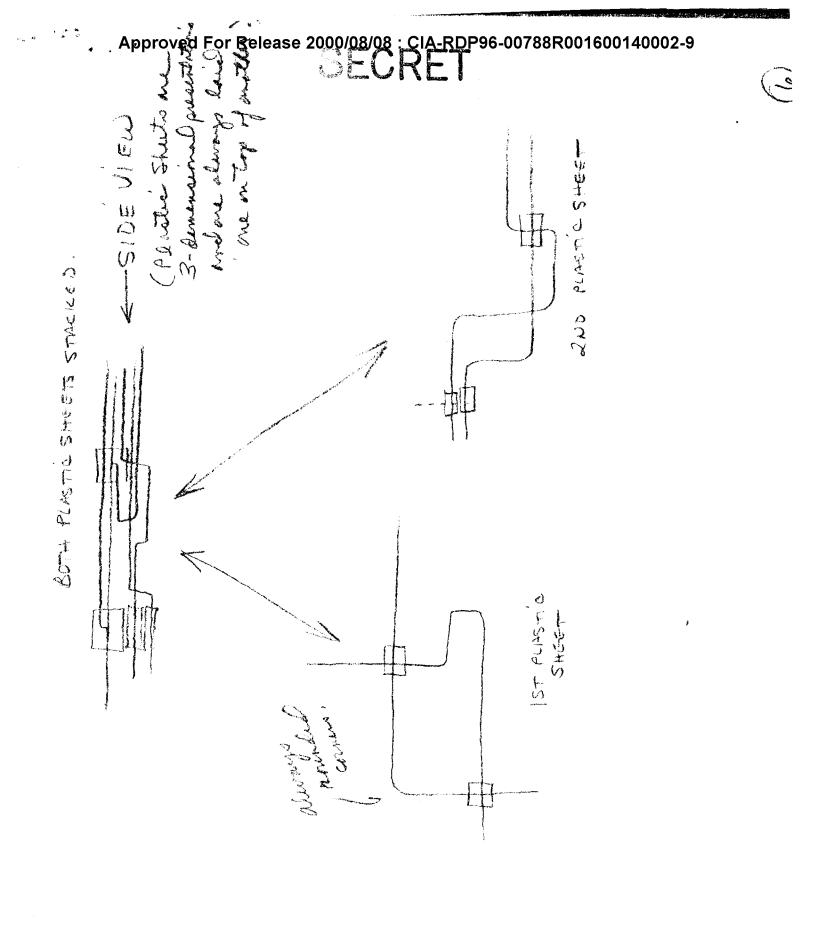
Approved For Release 2000/98/08 - A-RDP96-00788R001600140002-9

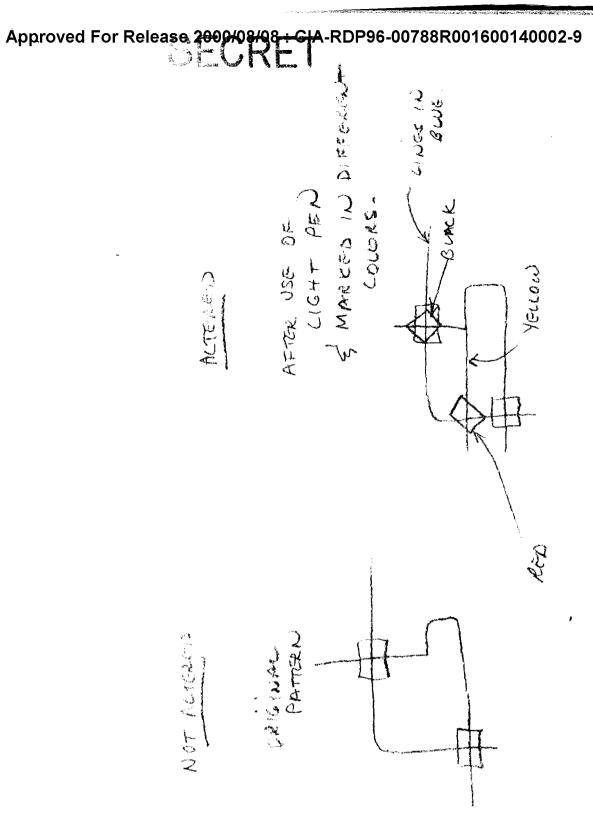


SECRET

Approved For Release 2000/08 08 CARDP96-00788R001600140002-9

SHOWN ON PACE 6 MAY BE LIKE - THIS KIND OF "BUVEPRINT" AREA SIE TWO DEHENTONIC "BLUCHEIDS" TWO DEHENTONIC "BLUCHEIDS" VIEW OF WHAT "BLUCHEIDS" VIEW OF WHAT "BLUCHEIDS" PLASTIC SHEETS OF ANOTHER. LOOK UKE





(e

