SG1A Approved For Release 2000/08/08 : CIA-RDP96-00788R001600150002-8

Next 2 Page(s) In Document Exempt

This document is made available through the declassification efforts and research of John Greenewald, Jr., creator of:



The Black Vault is the largest online Freedom of Information Act (FOIA) document clearinghouse in the world. The research efforts here are responsible for the declassification of hundreds of thousands of pages released by the U.S. Government & Military.

Discover the Truth at: http://www.theblackvault.com

Approved For Release 2000/08/08 201A-RDP96-00788R001600150002-8

## INTERVIEW

44

#66 <b>:</b>	This will be a CENTER LANE INTERVIEW with source #01. Time is 0900 hours, date is 19 January 1983. Focusing on 8 December 1982 at
SG1A	
	there is a building. Locate the area of spider like objects and describe the area on 8 December 1982.
#01 <b>:</b>	I have a machine that is very tall. I got to figure out where it isVery tall, it's got four open ends, and a series of clamps, open hole in the center, round thick, dark black metal base. Spider objects are inserted in the hole, their webs come out.
#66 <b>:</b>	Describe the machine.
#01	It's clear, tall. It's got pieces of vertical movement. It's got an umbilical cord that goes to a sit down console.
#66 <b>:</b>	Describe console.
#01 <b>:</b>	Screen shows sign waves, paper roll that has six output pens. Shows variations of sign wave. It's in the basement of the new building. Just a minute, I'm losing it all of a sudden.
#66 <b>:</b>	I'll wait.
#01 <b>:</b>	There's an impression that these areboth manufactured underground for some reason or another.
#66 <b>:</b>	Explore function of machine and console.
#01 <b>:</b>	Some kind of stress test. See clamps come down and insert in the slots that hold the wires and the steady pressure of the plunger from the top. There's a readout through the wires. And they're recording extremesSomething else there too, just a minute.
#66 <b>:</b>	I will wait.
<b>#01:</b>	Someway I'm left with an impression that this is a piece or a part of something larger. Keep gettingkeep getting a view of very light weight object, but hard. It's some kind of plastic. It's oblong and it's got four edges that are roundedSeeing people trying to, trying to stick things through it or push things through it.
	SECRET INCLZ

NOT RELEASABLE TO FOREIGN NATIONALS

Approved For Release 2000/08/08 CIA-RDP96-00788R001600150002-8

- #66: Describe the area surrounding it.
- #01: Black, like deep space, it's black.....
- #66: Focusing on the area of the machine and console, tell me about the spider like object.
- #01: ...Shinny, hard, keep wanting to call it plastic but it's not. It changes color, it's..looks black but it's very deep blue, blue color when the light's right.
- #66: Size?
- #01: ...Palm, palm size, it's like a hockey puck with a hump... Keep trying to look through it, but all I see is a bunch of wire..
- #66: focusing on this obect now, move to a time before this, before the area of the console in the machine, describe the object and its surroundings, a time before this.
- #01: See it on a metal rack, it's in a holder. There's a bunch of them. And they're racks on wheels and there's....Getting furnaces now.
- #66: Describe.
- #01: See these spider objects on edge, between gas jets, they're like blast furnaces, intense heat, very white, devices are cherry red,..no, that's wrong, they are different colors, white to red. They're very heat resilient, it's as if they cool very rapidly, hardly any expansion or contraction, very dense. For some reason they're heating them, only one at a time. And only heating them to certain degrees. Each one varies. and they're stacking them in the rack on this cart...I see that the wire is pressed in after. (mumble) two halves come together, pressed into this wire, it's mesh. Starting to get an impression that this is the connecters of some kind or connected in some way...
- #66: Describe the impression you have that makes you say this.
- #01: See grid patterns, where the lines intersect I see these palm sized devices fastened. They're holding..ah..some kind of weaving of lines all intersecting out. Get lost in it.
- #66: Are these the wires inside the object?
- #01: Part of it, but it's all interlocking.
- #66: Okay. Move to a time now before the furnace and before the objects stacked in the rack. Move to a time before this.

SECRET

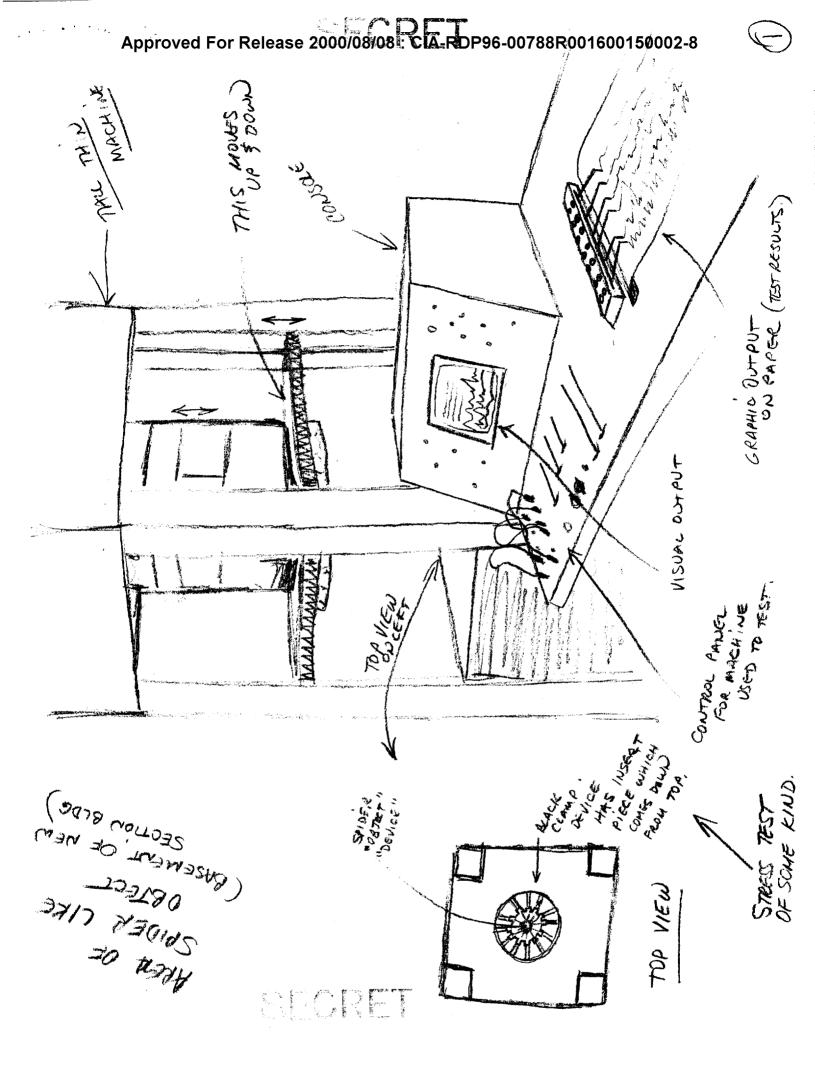
- #01**:** Seem to find myself in a lab of some kind. It's another building.
- #66: Describe building.
- #01: "T" shape, "T" the cross part of the "T" very tall and thin. Leg part of the "T" is lower and thicker. Some kind of a plant, like chem, chemistry or lab type place.
- Describe how they go from this place to the place of the **#66:** machine and the console.
- #01**:** See..people in coats, white coats mixing glass viles of some powders. Putting powders..in...containers. Containers are dropped into a machine. Just a minute....Keep jumping from machine to the furnace....I think they're molded in the furnaces. Then other furnaces heat them after they're cooled. Go through some kind of process, they come out and go on these carts with wheels. They're wheeled down a long corridor to the new building, stacked in a room, have numbers on them.
- **#66:** The----
- #01**:** Just wait a second, I'm getting a pattern here, has to do with these, I see them stacked off center like checkers. I don't know what that means, but it's important...Very much like the weaving pattern. I don't know where that takes place.
- Okay. Listen carefully now. This place of lab and people in white *#66*: coats, before the furnace, describe the means of transport from the place of lab and white coats to the furance.
- #01: It's long corridors.
- #66**:** Describe corridors.
- Many lights gray, square, wider than high, not more than 12 feet wide, 9 feet high. Just a lot of lights. See guard gates though, no. gates is wrong, see guards. There are #01: gates though, no, gates is wrong, see guards. There are people standing checking, checking things through doors.
- All right I have no further questions, concerning the spider #66: like objects. I would like you now to explore on your own and comment as you see fit. Do so now.
- #01: Hear a....distinct crack noise, like cracking noice somewhere in the new building where these devices are being checked. It's not a crack, it's more of a snipping noice. I don't know where it's coming from though. That's all I got.

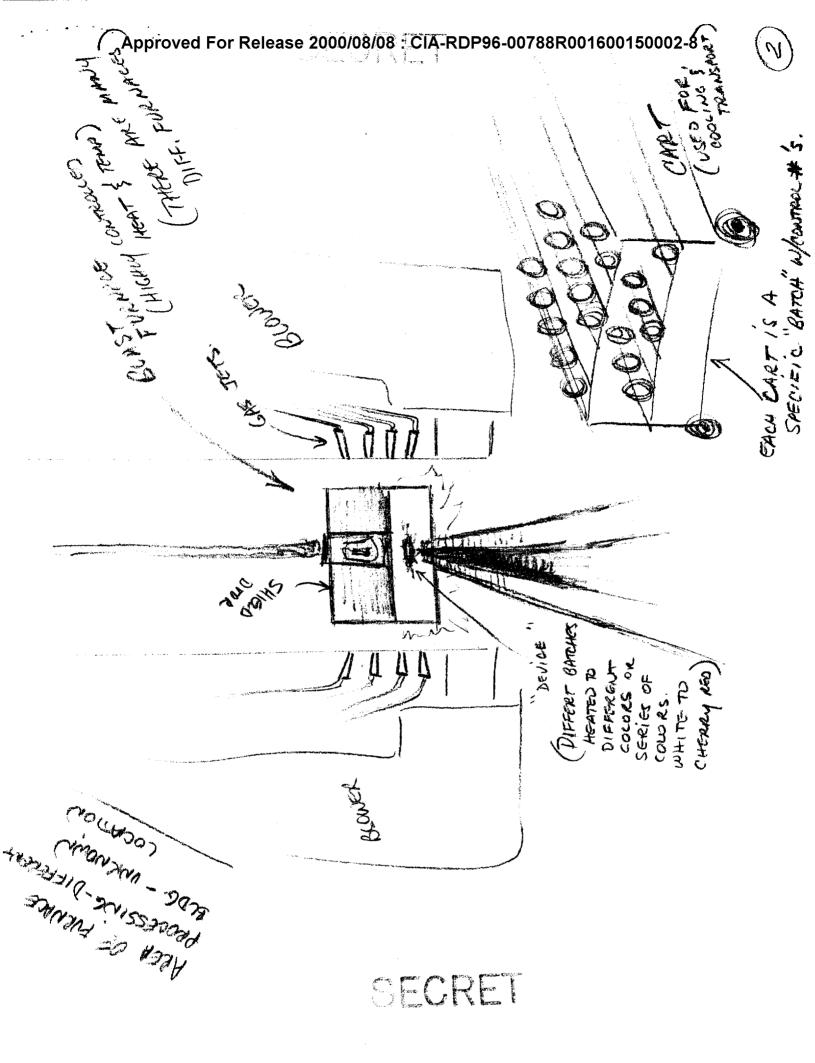
#66**:** All right, fine.

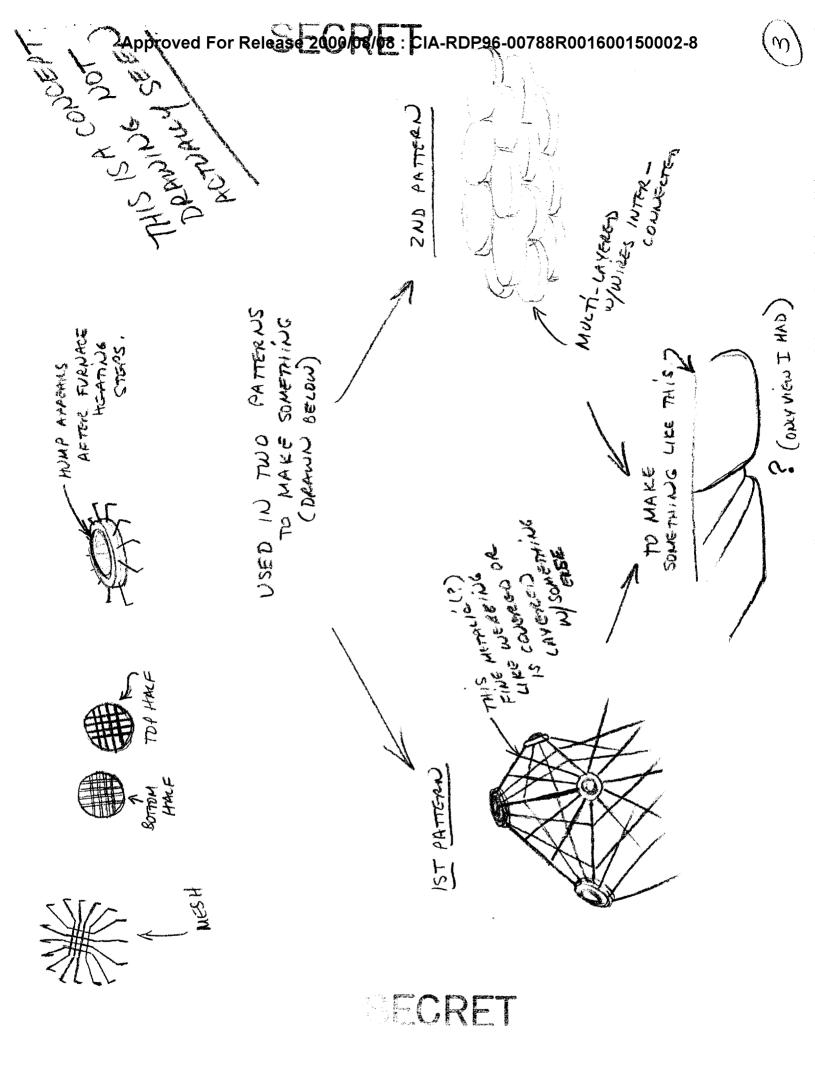
## DRAWING EXPLANATION

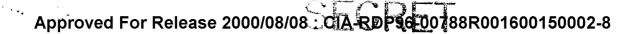
- #01: The Drawings, drawing #1 is the place where the devices are, the spider like objects. That's where we first went. That's the top view to the left and the right view is the over all view.
- #01: Page #2 is where these devices sort of come from in a way. It's the location of the furnaces and it's a different building.
- #01: Page #3 is a little complicated, but this is different from my other perceptions in that this was like in, it had no background, you know I couldn't view any background, no rooms in the background, no objects in the background. This is like a free space kind of view of what the objects are and how they're put together and everything. And so I get an intense feeling like this is more of a concept of some kind. And it should be taken as that.
- #01: Page #4 is another part of the concept where I perceive people trying to poke holes through these sheets, these knobby sheets, And I don't know what that has to do with the first page of concepts. But this is also a concept drawing. And it also may not be the scale.
- #01: Page #5 are long corridors. This is how they transprt everything around. I just keep getting these visions of really bright well lit gray walled corridors with big double door entry, exits and little door for people with guards.
- #01: And Page #6 is the "T" building where the chemists work with their beakers whatnot, that were putting together the, some kind of packets. That's it.

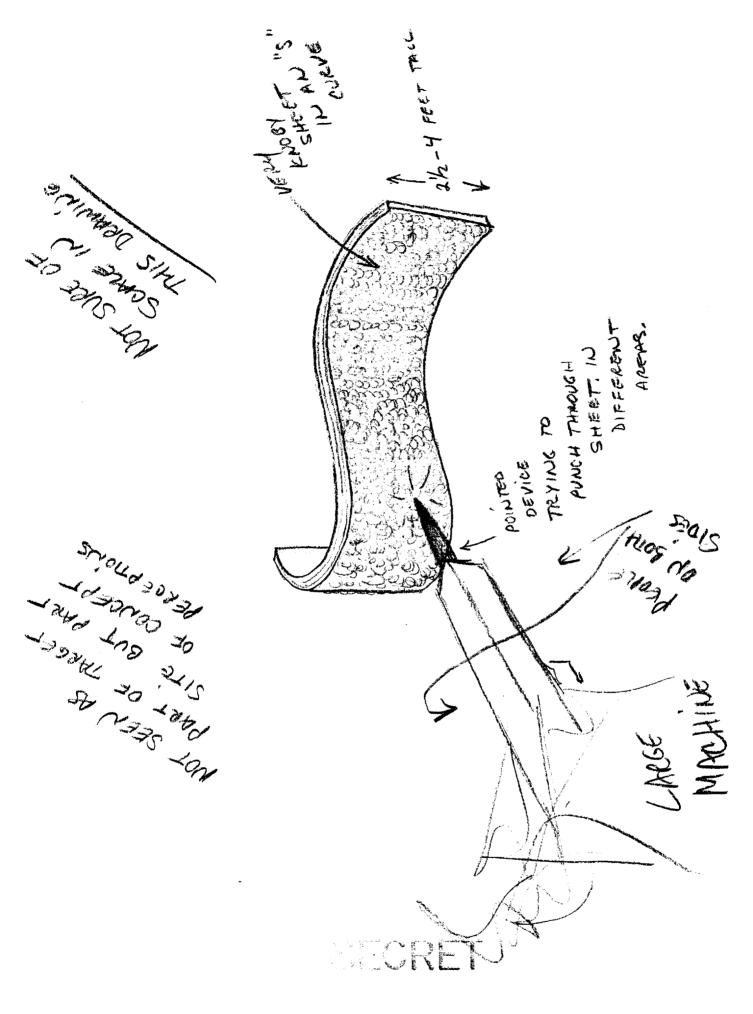
#66: Okay, thank you very much.

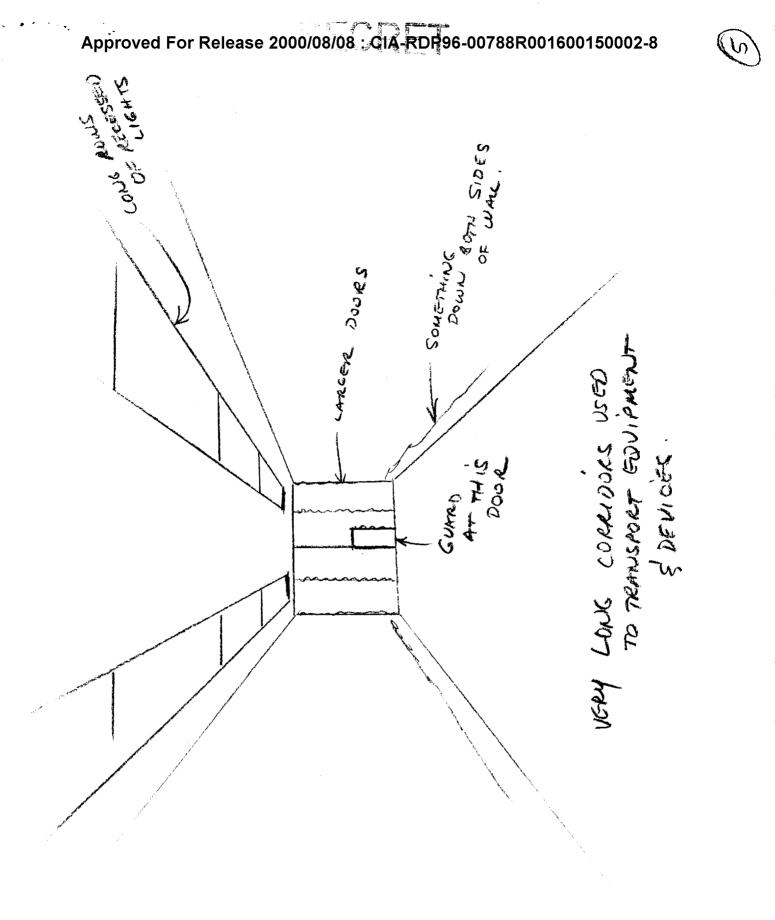


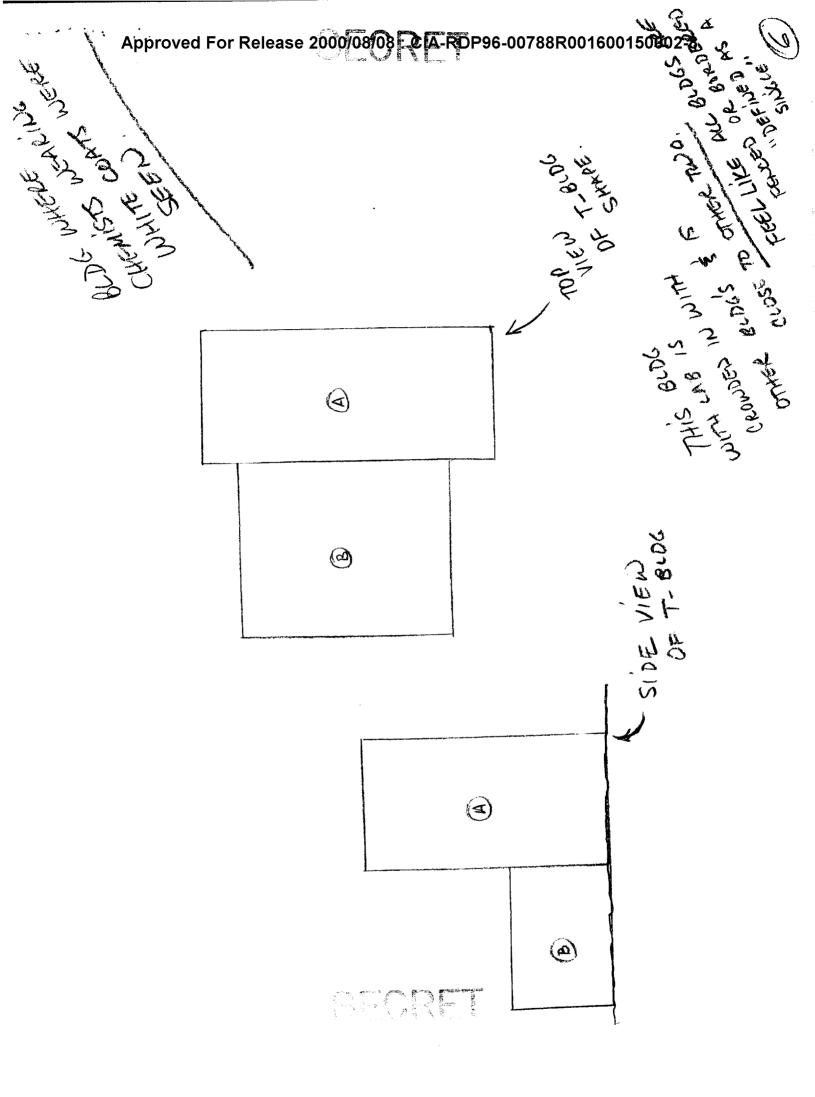












Approved For Release 2000/05/08 : CIA RDP96-00788R001600150002-8

•

SG1A	Office of the Assistant Chief of Staff for In 2 Date Subartyed	Telilgence.	
SG1A			
	3. CONTROL SYMBOL OR FILE NUMBER	3. CONTROL SYMBOL OR FILE NUMBER	
	CL-994/8210/01		
	1 15 - Land S. Long and Land L. L. And Antoine an	NY VERSIONAL AND A CONTRACT STRATE OF THE ANALY	
During a p 8 December cts" in an ar mpt to have	revious interview 1982) Source ea in a building. Source further	SG1A	
ab in a "T" identified, ding) might onnel in whi ixture into of in a machin her identifie may have bee this, the obj tch of object ire, differen heat resilie expansion of sandwiched be hump and loo ches of proc s for coolin hen taken the	shaped building. but not the be a chemical te coats mixed containers. These e or furnace in ed, but possibly n molded by this ects were reheated s was heated to a t colors white to ent. They cooled r contraction. At etween two halves oked like a "palm essed objects were g and transport. rough a long well er section of the		
hick black me d vertically " were inser g steady pres er. The wire s were then	etal base, and a above a hole with ted in the machine ssure was applied es which had been used to measure		
DTG: 051630 DECL: Orig:	ZJUL78 METHODS IN inating Agency's	E SOUPORO	
A SIGNATUR	continued:	RALIONARIA, LICE, MARINE PORTARIAN META	
		2	
The subscription of the second s	Twee	Non-State State St	
	During a p 8 December ts" in an ar mpt to have se objects. construction b in a "T" identified, ling) might onnel in whi txture into c in a machin er identified may have bee his, the obj ch of object tre, differen heat resilied expansion o sandwiched b hump and loc ches of proc s for coolin hen taken the constructed b hump and loc ches of proc s for coolin hen taken the constructed b hump and loc ches of proc s for coolin hen taken the constructed b hump and loc ches of proc s for coolin hen taken the cof the newe ding. Here s test. ere was a ventically " were inser g steady present s were then fied). Durin CLASSIFIED H DTG: 051630 DECL: Orig: Deter	ere was a very tall machine hick black metal base, and a l vertically above a hole with " were inserted in the machine g steady pressure was applied er. The wires which had been s were then used to measure fied). During this test a "MARNING NO CLASSIFIED BY: MSG,DAMI-ISHELL/GENC DTG: 051630ZJUL78 DECL: Originating Agency's Determination Required	

Approved For Release 2000/08/09 - CIA-RDP96-00788R001600150002-8

•

.

for use of this form, see FM 30-17(C); AR 381-130; the p	AGENI KEPO	the Office of the Assistant Chief of	of Staff for Intelligence.
ME OF SUBJECT OF TITLE OF INCIDENT	an in 1 in	2 DATE SUBMITTED	
		3. CONTROL SYMBOL C	R FILE NUMBER
SG1A	L .	CL-994/8210	/01
ORT OF FINDINGS	aa ee oo ee e		na na nanatan karatan k
distinct crack or snipping n itself looked shinny and ha plue. This machine was cor console provided a readout of personnel were recording ex test. The console had a v tube), a control panel, and of the test results. The vi and the graphic output showe	nd. It wanted to of the tes tremes oc isual dis a graphic sual scre	was black or deep o a console. The st. At the conso curring during the play (cathode ray output for a rec en showed sign wa	p } le ne ∕ ord
NOTE: Source felt that with a larger hard oblong ] Conceptually, people were th the object.	light weig	ht plastic object	- 
No further amplifying i Source during this interview I, drawings provided by So described above.	Attach	ed hereto is EXHI	BIT
			۰,
ED NAME AND ORGANIZATION OF SPECIAL ACENT	6 515	INATURE OF SPECIAL AGENT	

Approved For Release 2000/08/08 : CIA-RDP96-00788R001600150002-8

## EXHIBIT COVER SHEET

EXHIBIT I:

Drawings

## SUBJECT:

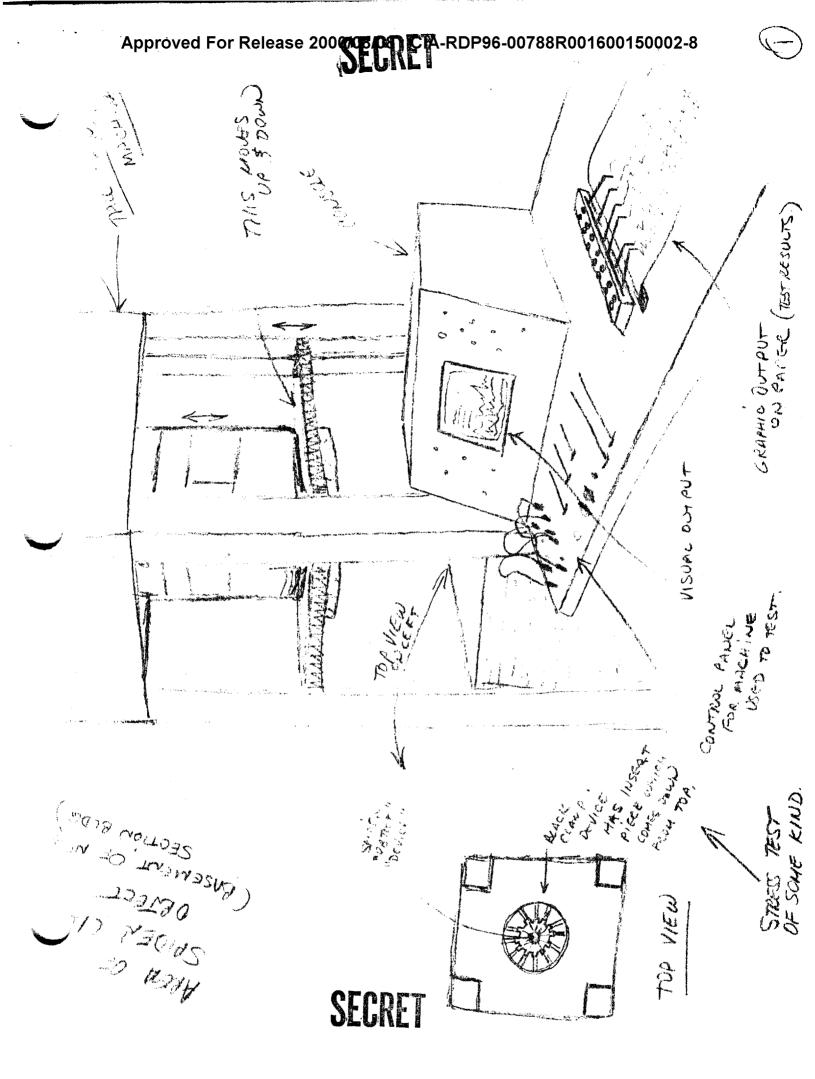
SG1A

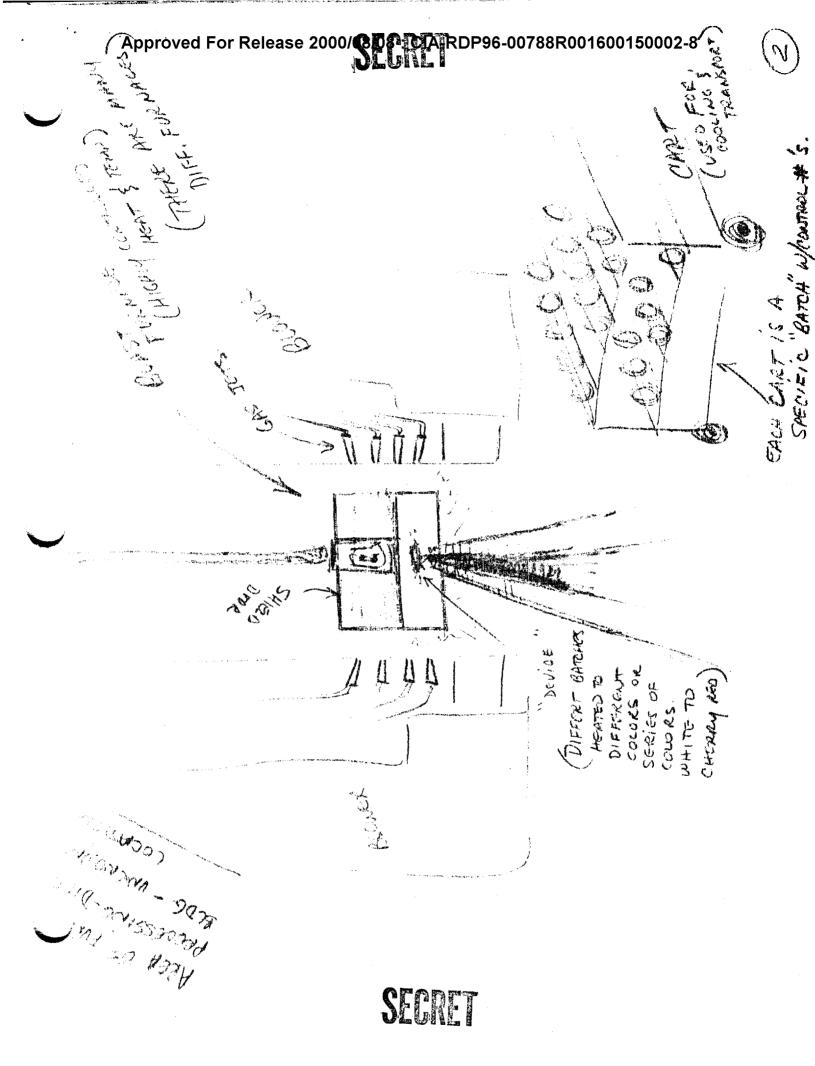
「も」「白水田務賞

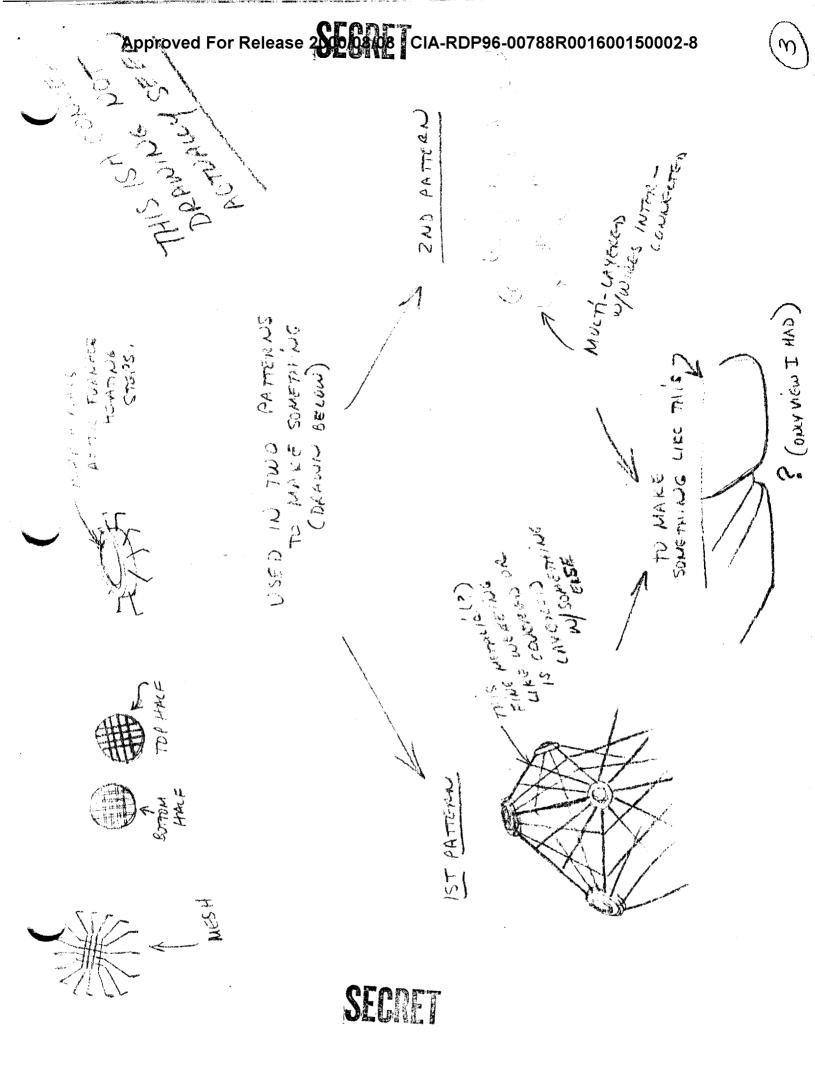
·.

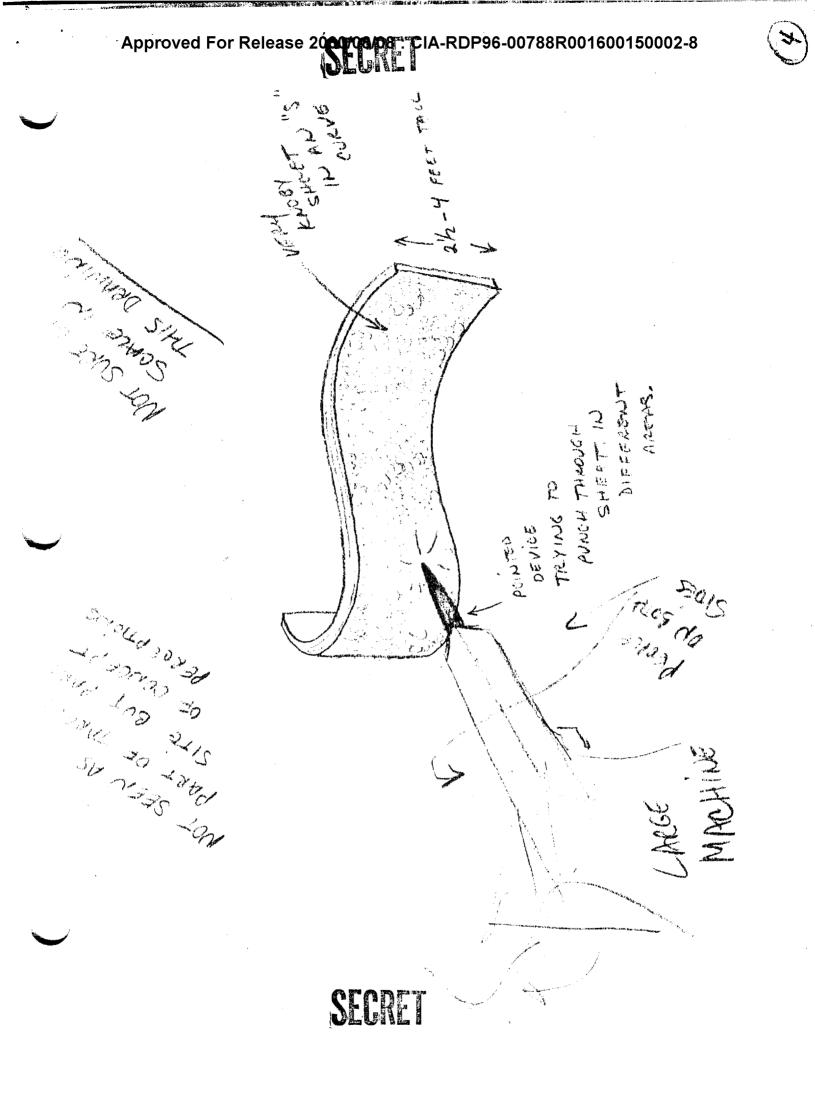
CONTROL NO.:

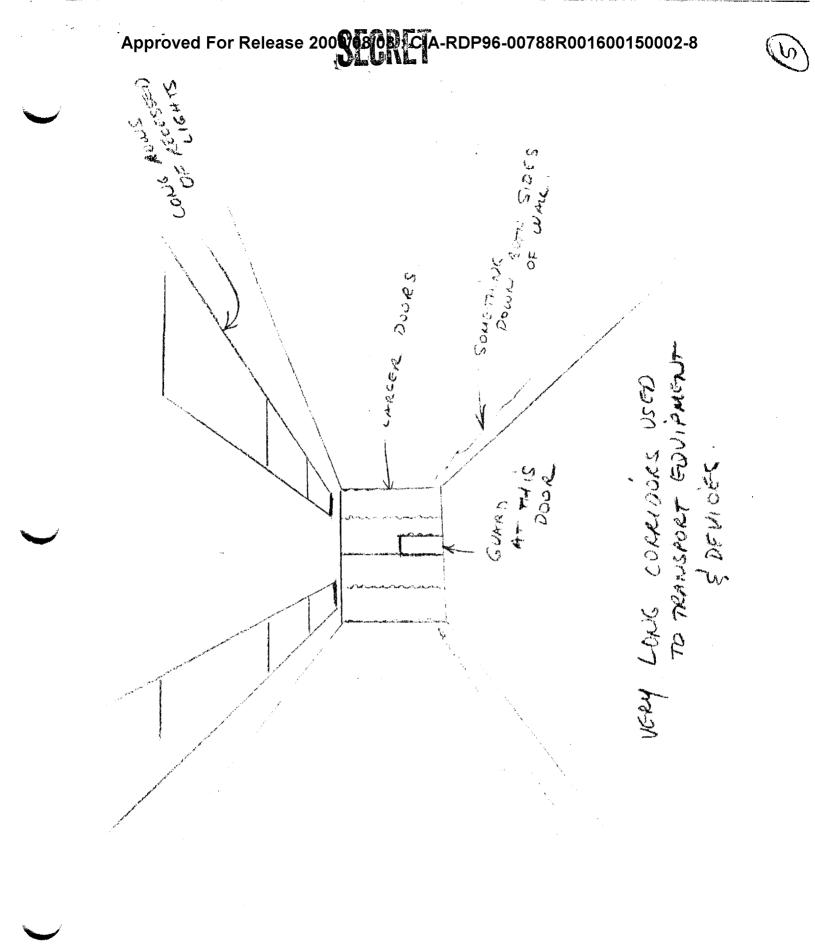
CL-994/8210/01











SEGRET

Approved For Release 2000/08/08 : CIA-RDP96-00788R001600150002-8

