IAGPA-F-SD 06 July 1984

MEMORANDUM FOR RECORD

SUBJECT: CENTER LANE Interview Summary - HU-1072/8404/63 (U)

- (S/CL-3/NOFORN) On 290810 March 1984, source #63 was interviewed by monitor #66 in an attempt to verify the suspected location of an individual identified as William F. Buckley. The project 8404 sponsor had provided an overhead photograph of the suspected building, a map of the area, and a photograph of Buckley (see Incl 1).
- (S/CL-3/NOFORN) For this interview source was initially shown the photograph of Buckley and asked to describe his perceptions of Buckley's location. No other identifying data was provided to source at the time of the interview. After the interview, source was shown the overhead photograph. All other intelligence information was withheld for use as feedback and cuing for possible subsequent interviews.
- (U) A transcript of the interview was prepared (see Incl 2).
- (U) A DA Form 341 (Agent Report) was prepared for the sponsor. This report related the salient points of the interview. Attached to the report was a drawing provided by source and an overhead photograph depicting the suspected location of Buckley and an area of interest to source (see Incl

Association with the below named individual and Military Intelligence is CONFIDENTIAL.

3 Incl as

SG1I

NOTE: Information of immediate operational value was provided to sponsor immediately, or as soon as possible, after the interview.

> CLASSIFIED BY: CDR, INSCOM

DECL: OADR

WARNING NOTICE!

Center Lane SPECIAL ACCESS PROGRAM

RESTRICT DISSEMINATION TO THOSE

NOT RELEASABLE TO FOREIGN NATIONALS

WITH VERIFIED ACCESS CA Approved For Release 2000/08/08 : CIA **#1**900570001-0 This document is made available through the declassification efforts and research of John Greenewald, Jr., creator of:

The Black Vault



The Black Vault is the largest online Freedom of Information Act (FOIA) document clearinghouse in the world. The research efforts here are responsible for the declassification of hundreds of thousands of pages released by the U.S. Government & Military.

Discover the Truth at: http://www.theblackvault.com

Approved For Release 2000/08/08 : CIA-RDP96-00788R001900570001-0



Approved For Release 2000/08/08 : CIA-RDP96-00788R001900570001-0

Approved For Release (2007) 200 PDF 96-00788R001900570001-0

TRANSCRIPT

HU-1072/8404/63

#66:	This will be a CENTER LANE Interview 0810 hours 29 March 1984. I've provided you with a photograph of an individual which you located yesterday. Today, using this photograph to focus your attention on his location and describe his location to me.
#63:	Miss break,A is flat, solid, man made, B is, no B. Miss break,A is flat, solid, man made, B is building. Stage 2gray, block shaped, large.
#66:	Be careful of your structure, there (mumble) dimensions.
#63:	Um, um.
#66:	Build in stage 2.
#63:	Patterned, square pattern,A is rising, man made, B is building, stage 2square,AI breakI don't know what it was. Stage 2dimensional, AI, EI, T, I, AOL, AOL/SIG. Dimensionalsquarish, dimensional is large, AI breakstrangeSketch,tangibleis building, dimensionalis large, stage 2is gray,intangiblesconfusion break, AOL breakatrium.
#66:	Describe, before you go on, describe to me what atrium means to you.
#63:	A hole in the middle of a building.
#66:	All right.
#63:	And again, as yesterday, it's a sort of a strange thing, I don't know whether it's a hole from looking down on it or from underneath of it.
#66:	AOL break that reminds me of atrium concept?
#63:	Um, um.
#66:	Need to reacquire in stage 4, location of individual in photograph.

INCL 2

#63:	Tangibleis room,tangibleis partition, AOL breaklike a counter, like when you walk into the principal's office, they've always got a big counter that you walk up to, to talk to the secretaries and stuff, that sort of
	thing.
#66:	Something in this place where he is, is like that.
#63:	Um, um.
#66:	That's about all you know.
#63:	Um, um. Sketch
#66:	(mumble) been able to sketch.
#63:	Um, um. Okay. Tangibleis room.
#66:	This becomes a sketch of the room.
#63:	Tangibleis petition, and I've labeled counter on the sketch.
#66:	This becomes the room within the building.
#63:	Um, um.
#66:	All right, fine. Working on a stage (mumble) matrix of the room within the building.
#63:	Stage 2is patterned wall, square pattern.
#66:	That would be stage 2, patterns, tangibles, wall?
#63:	Um, um. (mumble) wall, gray, stage 2 is gray, stage 2is blue, stage 2is white. SketchAOL breakpiano, that's a sketch of this object here.
#66:	The object in the room not labeled in the building?
#63:	Yes. Stage 2, Dimensional, AI, EI, T, I, AOL, AOL/SIG. SketchAOL breakrow of drawers, sketch AI breakstrange piece of equipment.
#66:	Okay, if I understanding that AOL break now, my understanding that sketches on page 4 represent objects and things in the room?

_

Approved For Release 2000 C R PP96-00788R001900570001-0

#63:	Yes, this is still that object behind the counter and I will label that object. And this is the room where I place him.
#66:	Okay, something strange, like you've drawn there is in the room.
#63:	Um, um
#66:	Okay.
#63:	A console or desk of some kind, AOL breakconsole or desk of some kind.
#66:	Seems ornate or having unusual curves or patterns (mumbles) on this thing.
#63:	It's modern, intangibleis modern, stage 2is gray, brown, stage 2is flat, dimensionaltangiblesis top, dimensional is raised, tangibleis top,tangibleis knobs, S2, D, AI, EI, T, I, AOL, AOL/SIG. Dimensionalis large hallways, tangibleshallways,intangiblesclassroom type environment, dimensionalis large, stage 2squarish, tangiblebuilding.
#66:	Okay.
#63:	Dimensionalit's surrounded,tangibleare trees,intangibleis park like environment.
#66:	Okay.
#63:	Dimensionalis multi floors, dimensionalmulti, tangibleis floors,AOL breakHe's not on the ground floor. It's an AOL because it's not on the ground floor, as opposed to saying what floor he is on.
#66:	Um, um. Okay, I want to hold on to the break for a minute, because I have a question.
#63:	Okay.
#66:	Looking at, spread your sheets out here, is this multi story building the same as you have sketched on page 2 with atrium like view?
#63:	Um, um.

Approved For Release 200, 200, C. R. R. P. 96-00788R001900570001-0

#66:	You feel like you're in the same place?
#63:	Um, um.
#66:	You haven't changed, okay, good. Now at this point, holding on the break, I would like you to summarize the building as you see it now.
#63:	All right.
#66:	Poor choice of words, as you know it now.
#63:	Large, square shaped, atrium of some sort.
#66:	Okay, in a summary, the AOL concepts would go with conditional words, right?
#63:	Um, um
#66:	Fine. So you might say like an atrium, or remind me of an atrium, you wouldn't want that in a written summary the AOL gets written in terms of
#63:	Something an analyst would understand.
#66:	Right, conditional (mumble). What else
#63:	We put in () maybe a covered atrium, maybe that's why it's so confusing to me.
#66:	Okay.
#63:	Gray, (dark gray) in color, surrounded by a park like environment, trees, roads. Intangiblesis official. Building is official feeling.
#66:	A school like feeling or was that (mumble)
#63:	Um, um, no that's inside.
#66:	That's intangible?
#63:	Yeah.
#66:	Okay.
#63:	Building is official feeling and has a classroom type feeling inside.
#66:	Let's see if we can describe the inside a little bit more, describe the patterned walls, the colors

	in the patterned walls. Look back at your sheet, (mumble) access in your mind.
#63:	Okay, let's see. Inside, large hallway, steps in hallways.
#66:	Do we still have the open in the center feeling here, when we talk about the inside?
#63:	I don't know.
#66:	Okay.
#63:	I'm inside and
#66:	Fine, I understand. You're kind of too narrow focussed in hallway to wonder what else is around you. Okay.
#63:	Okay. Inside the room has a square patterned wall, like this.
#66:	Do you associate any colors?
#63:	Hm?
#66:	Do you associate any colors with the patterns? Look back up here.
#63:	Yeah, I got, went up to the (mumble) square patterned wall like acoustic tile sort of.
#66:	Is that a conditional AOL? It seems to me you've listed a lot of colors for those patterns.
#63:	Yeah, well, the, from about half way up is acoustic tile like substance, white in color. And then from half way down the wall is blue, gray or blue or gray. This room has a partition like a counter top as you enter the room. Behind this is the desk or console like object.
#66:	Okay. Now, have we got our pages numbered so we know where we are.
#63:	Yes.
#66:	Okay. Okay, let's move to a clean sheet of paper now, where we are 1,2,3,4.5,6.
#63:	6.

#66:	On page 7, using the photograph as cuing, give me a stage 3 sketch of the building in the center of the page.
#63:	Doesn't make much sense, but that's what keeps coming back.
#66:	All right, fine. Now onokay, fine, picture the idea here, sketch an idea, that's good. Now, at the top of page 7, put N for north. Now you have a feeling then for North is kind of to your upper left.
#63:	Um, um.
#66:	Okay, that's fine. So go ahead and label the pages, objectify on the page, North is that way, south is that way, and east and west.
#63:	Okay.
#66:	Just put little letters. Okay, now page 8. And you can work your from stage 1 on. We'll go first north of the building, your cuing is north of the building.
#63:	Okay, just a second. There's a big road up here.
#66:	Big road north of building.
#63:	And another road's running down here, smaller road.
#66:	Smaller road
#63:	East of building.
#66:	east of building.
#63:	West of building. Sorry.
#66:	A smaller road west of building, all right.
#63:	A "w" sideways looks like an E.
#66:	All right.
#63:	Underline it so it doesn't it get confused there.
#66:	Okay, are we ready to move in another direction, you're are declared with that way or do you want to to on.

Approved For Release 2000/30/06 Cark RDI 36-00788R001900570001-0

#63:	Yeah, let's go ahead and leave with that.
#66:	All right.
#63:	Let's say we go to east now.
#66:	All right.
#63:	Sketchto the building, east of our building. It's lower area, (mumble) low ground. There's several buildings, seem to build on one another. There are trees here too.
#66:	Okay.
#63:	So now we need to go south.
#66:	go south.
#63:	Wooded area,flat wooded area,This is our building, label it site and south is this way and you got a flat wooded area here, and there's something longI'm unsure what that is.
#66:	Square object?
#63:	Yeah, it could be a road or along building.
#66:	Some squarish type object?
#63:	Um, um.
#66:	Not sure what it is, okay. That's the other side of the forest?
#63:	Um, um.
#66:	All right. We will have one more task then.
#63:	All right.
#66:	We'll go on to page 9 where cuing. Now using the photograph I've shown you of this individual and you've now described his physical location, the building and this room, now describe to me other people in and around the person in the photograph.
#63:	Okay
#66:	And we can just call that significant others.

Approved For Release 2000/10/10 - CIA-KUT 96-00788R001900570001-0

#63:	OkayPeople,official person, AOL breakI'm almost ashamed to declare thislike COL Klink in Hogan's Heros.
#66:	You're reminded of a COL Klink type person in the military or something.
#63:	Whatever his name was, Klinger or something.
#66:	Klink (mumble). Okay, I suggest you put your stage 4 matrix across your paper so that you have some structure in which you may work.
#63:	Okay. S2, D, AI, EI, T, I, AOL, AOL/SIG.
#66:	Looking for significant others at that location of interest.
#63:	Our guy's anxious,butterflies in the stomach type anxious,(gurgle in #63's stomach said "come up", jean's note)Tangiblepeople, stage 2is in dark color, clothes.
#66:	Clothes is a tangible?
#63:	Tangible, right. In the same room, tangibleis in the room, dimensionalis near door, dimensionalis many people, tangibleis people,dimensional10 to 12 people,coming and going tangibleis clothes, stage 2is similar, dark, intangibleis foreign, Stage 2is fair complected. Stage 2is dark, tangibleis hair, dimensionalis short hair, tangibleis hair
#66:	Declare the confusion.
#63:	Uh?
#66:	Declare the confusion.
#63:	Yes, I'm doing, well, the confusion is, really not where to put it and why it came in now, other than EIare very people related and if he were going to try to talk to me and tell me where he was, I think it would come through on the EIs and that's what I was prompting for at the time I got the and

what I was prompting for at the time I got the and I feel like he's on the north side of the building,

Approved For Release 2000, 2700 2700 200-00788R001900570001-0

not on the ground floor, like 2nd floor maybe. Okay, this is north face of building, like he's right about there (x).

#66: Okay.

#63: And that means this is north.

#66: We'll worry about that later. Your north versus compass north is not relevant, as long as north is separate from (mumble)

#63: Yeah. Okay, I have an AOL break---of German, World War II uniforms.

#66: Just about ready to end now, so I would like you to kind of open yourself up to the signal line and see what comes in here as we rap this up.

#63: That's about it, I've drawn a little sketch here again trying to show where I keep feeling where he is.

#66: Within in the building?

#63: Um, um.

#66: Okay.

#63: You got that?

does to show you some overhead imagery of a general location. I'd like to now get your opinion and discussion and your feelings about this overhead imagery.

#63: All right.

Now, I have to caution you that there are some arrows and things on this which may or may not apply, so I don't want you to be prejudged by the arrows on the map. Because they have the words "suspected building" on here, but as we learned late yesterday, this is more like a suspected neighborhood or area versus any one particular building.

#63: That feels good.

#66: Right, I have the exact (mumble)

Approved For Release 20 20 210 210 210 26-00788R001900570001-0

- #63: Wooded area and a strange building with things jutting out from it like that, the funny pointed roof on that.
- #66: Let the tape reflect that the source indicated, without orienting now, has indicated the area of interest yesterday, which I don't feel at liberty to say what it is now, but it's the area of interest yesterday with the, what he described as the Washington Monument like tower next to it which you didn't happen to mention today. Now, yesterday, the photograph you were shown did not show this, it was like that.
- #63: Um, um.
- #66: All right. Source has indicated his feeling about the square shaped with the open center. Okay, let's, I'll let you look through the rest of these and we have some different angles here, you can see we're in the same neighborhood.
- #63: And it's also open from underneath.
- #66: Okay. source also notes that the square shaped thing is opened from underneath as he sees from this different angle here.
- #63: Is that a cemetery or something?
- #66: Yes. Now, we're going to look at another angle here which is about the same.
- #63: That doesn't look, the straight(mumble) it doesn't look like place they could hold anybody though, it looks like a big open walkway area or something.
- When the state of the state of
- #63: Okay.
- #66: Okay, now let's orient the word "big road" with big road. Okay, where we orient "big road" we get the big road here and the smaller road to the left, that seems to orient. Now, opposite labeled big road would be the south area, and what do we have in south declaration?

Approved For Release 2000 187087. CVI-RUP96-00788R001900570001-0

#63:	Wooded, flat wooded area.
#66:	Okay, let me see, where's your piece here.
#63:	Let's see, number 8.
#66:	Page 8.
#63:	There it is.
#66:	Page 8, south we should see wooded area and then
#63:	It comes to an abrupt halt down here on something.
#66:	Unsure road or long building. Okay, if we look to the opposite we see a wooded area, followed by a cemetery here and I can't tell from this photograph, let's look back at something here,All we can see is a wooded area and the flat cemetery here and we can't tell what your strange object is. Now all these things are headstones,is this funny thing, funny squarish things is headstones.
#63:	I would tend to believe it's something like this, I had the feeling of something long and that it ended the wooded area.
#66:	Oh, so the wooded area was bounded by something, okay.
#63:	Um, um
#66:	Maybe road, maybe something long, okay. And the woods and this.
#63:	The fenced in area, here.
#66:	Right.
#63:	It's long or something.
#66:	It definitely has a deliberate stop to it though?
#63:	Yes.
#66:	Okay, now, so ,if we, we're going back now to the map orientation, big road matches, small road matches, wooded area matches, let's see what we can find opposite small road, what was supposed to be there?

Approved For Release 2000 8/08 CIAIRD P96-00788R001900570001-0

#63: East on mine, well we should be south on the actual map, I said there was a tall building that has protrusions jutting out from it and it's got sort of a peaked roof on it.

#66: We do have a funny shaped building with a very strange roof on it and little strange things on the side and of course we're not concerned with distance, because you're not addressing yourself to distance.

#63: Um, um.

#66: So we do have what looks like maybe a match in terms of orientation, if we match big road, we get little road, and we get forest and we get funny building with striations, this one here. Let's look at some different angles and see if we can't get size. I can't see from the angles we have how many floors that might be. Now our angles just don't show it.

#63: But, (mumble) 2 inches along the side here, I mean it's very definitely like that.

does the place, I think you wound up here, if you remember yesterday, you're drawings look a lot like that too, maybe you don't remember yesterday's drawings. And when I asked you to look across the way or across the street, you started talking about the Washington Monument building, which is not more than 50 feet away. I thought I was asking you to do this, but you insisted on talking about this. Now notice when you said surrounded, not only did it have forest surrounding it but it has very deliberate wall around it here.

#63: Um, um

#66: This whole thing can be considered one unit, I know what this is and this is one function, like Ft Meade is one function, this is one functional entity here.

#63: Let's see...now this is what I had as north.

#66: North means road to us?

#63: Um, um, okay so, north should be big road, right, so the location I have him in is here.

Approved For Release 2000 101 0. 07. - Ruf 96-00788R001900570001-0

#66:	Um, um. The question is that he might be over in this one too. Being this is a singular unit through the day time, you may go all through this area.
#63:	Um, um.
#66:	So, I guess we can say, we can end by saying then that you find him on the big road side of the building somehow. The room in which he's located is on the big road side of the building.
#63:	Let me think, okay.
#66:	All right.
#63:	Okay(mumble) here, thereyes big road side.
#66:	Okay, big road side of the building. Now, let's rap it up then. Thank you very much.

M Break

A flat solid manade

B E-

M Break

A flat solid

D Building

5-2 gray
block shaped
large
Pattern
sprane patterned

A Risingues manmade

B Building

S-Z

2 Approved For Release 2000/08/08: CIA-RDP96-00788R007909570001-0

5-2

D

AI

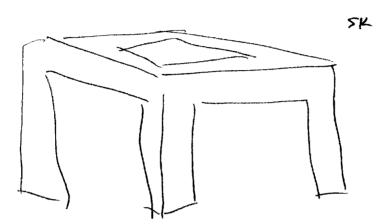
EI

T

AOL AOUSIG

sgiansh large

AT Bech strange



Buldung

large

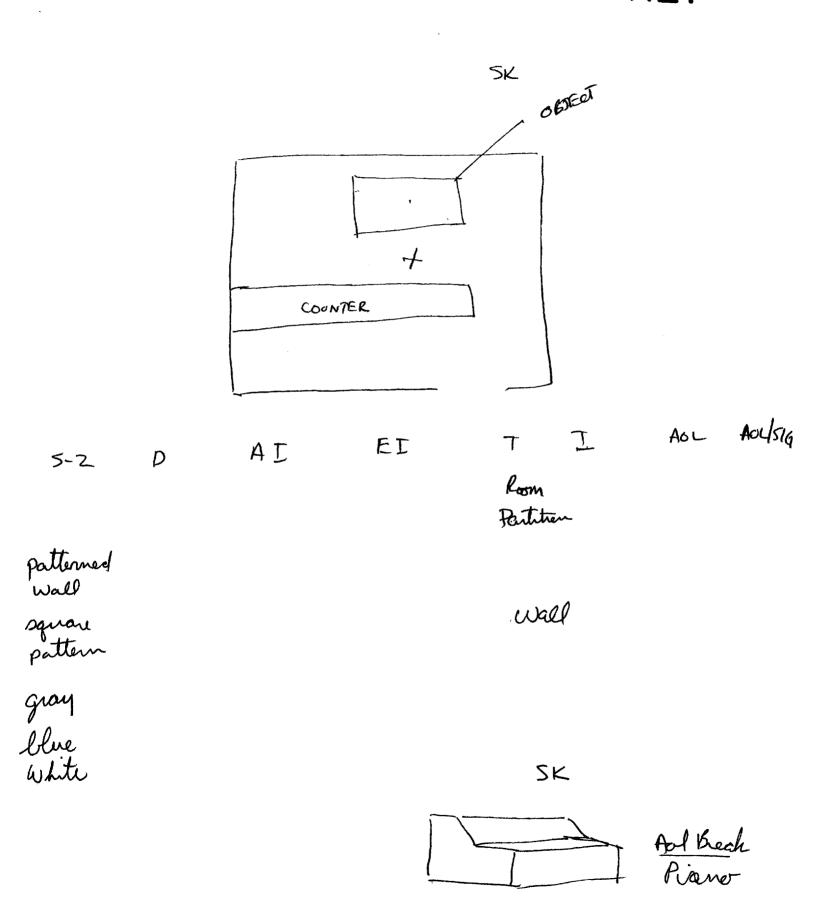
Location of person

alcon Beck

Room Partition

Ad Brech Likea contr

Approved For Release 2000/08/08 : CIA-RDP96-007




5-2

5K

Ad Brech. Row of Draners

SŁ



At Brech Strange Price of Equipment

Al Brede Consol or Desk of Demakerd

gray bown flat

top top probs

hellwarp

classroom type environment

large squarish

Building

Park like

multi

floors

Albrech net on ground

Summay:

official

Building - large, square shape, atrium of some sort (maybe a covered atrium) - gray (dark gray) in color, severended by a park like enrument, trees, roads. Building is official feeling and has a classroom type feeling inside.

buside - large halways, steps in hallways. I harde the roomapproved For felease 2000 to 8108 of CHARLOP School 788 ROOM TO Gray or blue or gray or blue or gray. This happrovious For Representation 108/08 CIA-RDF96-00788R00 1005-2001-0 fre proom
Belind this is the desk or consul like object.

E of Building

JK-

Building E of our Bulding

lower area

pereal bulding

seem to build on

one another

tree here too.

S of Bilding

wood area

flat wooded area

FLAT
WOODED
AREA

ROAD OR
LONGISH

Approved For Release 2000/08/08 - CIA-RDP96-00788R001900570001-0

LONGISH BUILDING Approved For Release 2000/08/08: CIA-RDP96-00788R001900570001-01
other people in and around the person in photograph
significant others—

People official person

Aol Beah Like Col. Klink in Hogans Heros

S-Z D AT ET T I AOZ AOZ/SIG

angions butterflies in the streach

People

dark color clother

u preon

door people

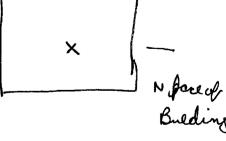
may ?

10-12 people coming a

clothes

Approved For Release 2000008/08 CIRCLE 00788R001900570001-0

Fel like the (ourman) is an N side of brilding not an ground floor 2 Nd floor maybe



Aol Break German

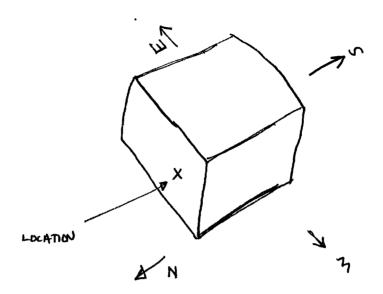
Approved For Release 2000/08/08 CHARPOG-90788R00190057000 Poled War T

5-2 D AI

EI

T

AOUSIG



Approved For Resease 2008/68/68 CIA-RDP96-00788R001900570001-0

AGENT REPORT For use of this form, see FM 30-17(C); AR 381-20; the proponent agency is the Office of the Assistant Chief of Staff for Intelligence.		
1. NAME OF SUBJECT OR TITLE OF INCIDENT	2. DATE SUBMITTED	
	3. CONTROL SYMBOL OR FILE NUMBER	
PROJECT FRANCIS	HU-1072/8404/63	

A REPORT OF ENDINGS

On 29 March 1984, Source IS-63 was interviewed in an attempt to verify the suspected location of SUBJECT. Source stated substantially as follows:

Source was unable to verify the suspected location of SUBJECT. SUBJECT was in a large square atrium like building (see EXHIBIT I). The building was dark gray in color and was surrounded by a park like environment with trees and roads. The building had an official/classroom (not further identified) type appearance inside. Inside the building were large hallways with steps in the hallways. At the conclusion of the interview Source was shown an overhead photograph of the suspected location. Source indicated SUBJECT was most likely located in an area similar to the mosque shown in the upper left of the overhead photograph (see EXHIBIT II) near the suspect building.

Source provided no further amplifying information on the location of SUBJECT during this interview.

Attached hereto as EXHIBIT I is a drawing provided by Source. EXHIBIT II is an overhead photograph depicting the suspected location of SUBJECT and an area of interest to Source.

WARNING NOTICE: SENSITIVE
INTELLIGENCE SOURCES AND
METHODS INVOLVED

NOT RELEASABLE TO FOREIGN NATIONALS

CLASSIFIED BY: CDR, INSCOM

DECL: OADR

5. TYPED NAME AND ORGANIZATION OF SPECIAL AGENT

6. SIGNATURE OF SPECIAL AGENT

Approved For Release 2000/08/08 CIA-RDP96-00788R001900570001-0

US ARMY INTELLIGENCE AND SECURITY **COMMAND**




EXHIBIT COVER SHEET

SUBJECT:

PROJECT FRANCIS

FILE NUMBER: HU-1072:/8404/63

PREPARING UNIT:

AGENT REPORT DATED:

DESCRIPTION:

Drawings

Approved For Release 2000/08/08 : CIA-RDP96-00788R001900570001-0

US ARMY INTELLIGENCE AND SECURITY COMMAND




EXHIBIT COVER SHEET

SUBJECT: PROJECT FRANCIS

FILE NUMBER: HU-1072/8404/63

PREPARING UNIT:

AGENT REPORT DATED:

DESCRIPTION: Overhead photograph



