- 4. TASK UNDERSTANDING: Be sure to discuss this task with the Branch Chief or his designee to ensure that all objectives are understood and that no misunderstandings exist.
- 5. OTHER GUIDANCE: Select own style, technique, timing. Prepare summaries, record data as previously specified. Please let Branch Chief or his designee know your preference, estimated timing, and number of anticipated sessions.
 - 6. REMINDER: Target can be anything; have fun.

This document is made available through the declassification efforts and research of John Greenewald, Jr., creator of:

The Black Vault



The Black Vault is the largest online Freedom of Information Act (FOIA) document clearinghouse in the world. The research efforts here are responsible for the declassification of hundreds of thousands of pages released by the U.S. Government & Military.

Discover the Truth at: http://www.theblackvault.com

RECORD DATA REQUIRED

o Record following	on	upper	right	of	summary:
--------------------	----	-------	-------	----	----------

_	PROJECT NO:	•
_	DATE:	
-	TIME:	
_	SESSION NO:	
	MONITOR:	•
_	SESSION CLASS:	<u>.</u>
_	SESSION TYPE:	

o Other record data, such as target control type, targeting technique, target source, who has target knowledgeability, and other data will be recorded in the project records for each specific SPT target.

P: SPT-3 D: 910405

T: 1650-1730

Source #: 049
Session #: 01
Monitor: None
Session Class: A

Session Type: Solo CRV

Summary of Information

The target consists of an area where there is an overwhelming feeling of an abundance of moving water and great power. The water is moving very rapidly, with great force and agitation and is being churned up in some areas of the site. An important aspect of the site is a rounded terraced feature with movement.

There is a great deal of smoke, steam or fog. Some of this is rising up from an area of incredibly jagged and rugged terrain. The rocky crags here are very dark and glistening.


There are oval shaped objects floating or suspended. They are green and yellowish-green in color. They appear to be moved along at random. There is an impression of age or ancientness here. It feels reminiscent of an ancient sea or seabed.

There is dense, rolling green around the periphery of the target. This is reminiscent of dense vegetation. This aspect has a feeling of wilderness and desolation to it. It is rolling, wet and has a closed-in feel about it.

There are a series of extending "V" shaped lines which are aligned in a row and are surrounded by a dark blue. There are also a number of triangularly shaped objects which are striped like rusty stains. They are crumbling and appear submerged in water. These objects appear as metal claws frozen in place by rust. There is a clanging sound associated with these objects.

There is a large object that has granulated and gritty associated with it. There are green squarish features, the color yellow and black round holes. The object is brown and beige and has numerous lines across it. Spotted gray fish with extremely pointed fins(?) are associated with the site.

Approved For Release 2000/08/08 : CIA-RDP96-00789 R003300470006-9 U/I floating / suspended objects



Approved For Release 2000/08/08 : CIA-RDP96-00789R00330047

GENERIC TASK SHEET

SPECIAL PROFICIENCY TARGET (SPT)

TARGET NO: SPT-3.	DATE: ZAPR 9/.
TARGET DESIGNATOR: SP7-3	COMPLETE! BY 527R 9
target package location: A-I	
TARGETING TECHNIQUE: PHOTO TARGET:	577-3
TARGET DATA DESIRED:	
DESCRIBE KEY TARGET FEATURES: (Inc. spatial aspect, color motion/dynamics): - Emphasize the following: Color	
- Do for the following perspective	es:
- Ground-level	
- Over-view	
- Other: INFY CENTRAL	FEATURE .
- List in order of importance	e/most likely.
2. IDENTIFY KEY TARGET CONTENT: (Inclufunction, nature of activity, type/nature of	ude meaning, purpose, people if present):
- Emphasize the following:	TION / PURPOSE
OF CENTRAL F	
- List in order of importance/most	likely.
3. IF PERSONALITY, DESCRIBE:	

- 4. TASK UNDERSTANDING: Be sure to discuss this task with the Branch Chief or his designee to ensure that all objectives are understood and that no misunderstandings exist.
- 5. OTHER GUIDANCE: Select own style, technique, timing. Prepare summaries, record data as previously specified. Please let Branch Chief or his designee know your preference, estimated timing, and number of anticipated sessions.
 - 6. REMINDER: Target can be anything; have fun.

RECORD DATA REQUIRED

0	Record	following	on	upper	right	of	summary:

_	PROJECT NO: SPT-3.
_	DATE: 4 April 1991.
_	TIME: 12:30-1:30.
_	source no: <u>025</u> .
_	SESSION NO:
_	MONITOR:
_	SESSION CLASS:
_	SESSION TYPE: ENV.

o Other record data, such as target control type, targeting technique, target source, who has target knowledgeability, and other data will be recorded in the project records for each specific SPT target.

SPT-3 4 April 91 S; 01 12:30-1:30 V: 025 ERV

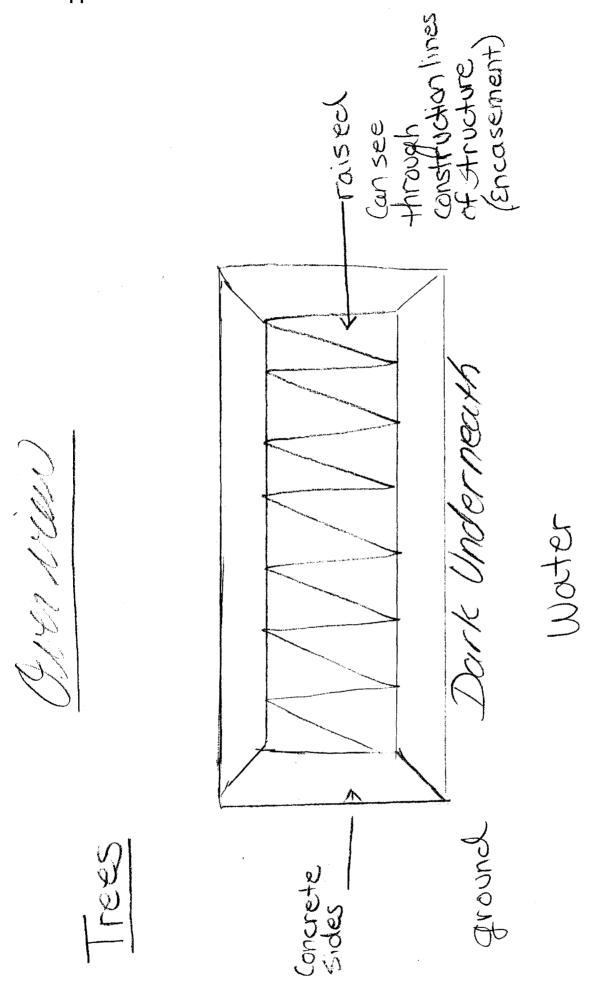
SUMMARY OF INFORMATION


Dark green trees are in the background. There are several aspects to this site which are both natural and man-made. The target site is outside. There is a material structure raised above and built into the ground which is made of concrete and perhaps metal. This is an encasement. It is dark underneath this structure. One can see through the lines of construction. See attached diagram.

Water is at the site. There is a lot of concrete to include walkways and all kinds of people are here. In particular, there is a young woman traveling and a little girl walking on a sidewalk. Engine or motor sounds are present. The main color is green and there is some russet red at the site too.

The function and purpose of this site is for movement of people.

People are in transit traveling across. The activity includes people watching the ground.





Approved For Release 2000/08/08 : CIA-RDP96-00789R

GENERIC TASK SHEET

SPECIAL PROFICIENCY TARGET (SPT)

TARGET NO: SPT-3.	DATE: 2APR 9/.
TARGET DESIGNATOR: SPT 3	CUMPLETE BU! SAPROI
TARGET PACKAGE LOCATION: A-1	
TARGETING TECHNIQUE: PHOTO TARGET.	597-3
TARGET DATA DESIRED:	
DESCRIBE KEY TARGET FEATURES: (Inclespatial aspect, color, motion/dynamics):	
- Emphasize the following: Cou	RY SETTING.
- Do for the following perspective	es:
- Ground-level	
- Over-view	
- Other: KEY CENTRAC	FEATURE .
- List in order of importance	e/most likely.
2. IDENTIFY KEY TARGET CONTENT: (Inclufunction, nature of activity, type/nature of	de meaning, purpose, people if present):
Emphasize the followings FUNC	TION/ PURSOSE
OF KET	CENTRAL FEATUR
 List in order of importance/most 	likely.
3. <u>IF PERSONALITY</u> , <u>DESCRIBE</u> :	